

Innovative Solutions. Technical Excellence.



ISO Accredited by A2LA: Cert. #3094.01 - see p. 8



# Technical expertise. Responsive service. Constant innovation.

# We're proficient at all of them.

When it comes to proficiency testing, reliability is everything. You need a provider that fully supports you with technical expertise and prompt, personal service. At API, we work with over 20,000 laboratories, covering all areas of laboratory medicine. Impressive numbers, for sure. But our reputation as a leader has grown because we are committed to providing the best customer service in the industry. We handle each contact promptly and professionally, so you don't wait for answers. Our technical experts fully understand the laboratory so they can assist you with a wide range of needs. We also provide automated result transmission, creative online services, and free Continuing Education credits.

The end result? With API, you have people and results you can rely on to meet all your proficiency testing needs.







# **Upload** your proficiency testing results without an interface!

# **API DataDirect**

Eliminate the #1 cause of Proficiency Testing failures, **Clerical Errors!** 

- Quantitative & Qualitative results
- Automated mapping of test names
- No middleware or software installation
- No additional cost it's free!

Over 6 million results have been successfully uploaded using this revolutionary technology!

#### The process is simple:



DataDirect utilizes the ability of your LIS to run a report and create a data file which is uploaded on API's website.

# **Table of Contents**

Enrollment Information	
Highlights for 2024	8 - 9
Proficiency Testing Programs	
Chemistry	10 - 35
Urine Chemistry & Body Fluid Analysis	32 - 35
Hematology	36 - 49
3-Part Differential Programs	38
5-Part Differential Programs	39 - 43
Miscellaneous Hematology	44 - 49
Andrology	50 - 53
Coagulation	54 - 61
Urinalysis, Microscopy, & Miscellaneous Tests	62 - 69
Microbiology	70 - 105
Bacteriology	72 - 87
Mycobacteriology	88 - 89
Mycology	89 - 91
Parasitology	92 - 93
Virology	94 - 100
Molecular Multiplex Programs	100 - 105
Immunology	106 - 119
Immunohematology	120 - 127
Competency Programs	128 - 135
CE Credits, Automated Results, and Other Products and Services	
Free Continuing Education Credits	136
API DataDirect	136
Remedial Proficiency Testing	136
Troubleshooting Samples	136
Supplemental Products	136
Verification Programs (for multiple instruments or methods)	137
Index	

# **Enrollment Information**

#### **Enrollment**

- 1. Use this catalog to select the programs you need and record the selections on the order form. Please follow the instructions below to complete the form. Make sure to include:
  - a. Shipping Address
  - b. Billing Address (if different than shipping address)
  - c. Regulatory Information (CLIA number, CAP, TJC, or COLA, etc.)
  - d. Payment Method:

If paying by check, mail to: **American Proficiency Institute** P.O. Box 7592 Carol Stream, IL 60197-7592

- 2. Ensure the "TOTAL" includes the \$150 Annual Enrollment fee which covers shipping, administrative costs of setting up customer files, data processing, and reports.
- 3. To Order:
  - a. Email your order to CustomerService@api-pt.com
  - b. Fax the order form to us at 855-900-6119
  - c. Call us at 800-333-0958 and speak with a **Customer Service Representative**
  - d. Mail orders to:

**American Proficiency Institute** P.O. Box 7592 Carol Stream, IL 60197-7592

- 4. After processing your order, we will send you an "Order Confirmation" showing products ordered and pre-set shipping dates:
  - a. Mark your calendar with the shipment dates. If your kit does not arrive within 3 business days after the shipment date, call us so we can track the kit or issue a replacement.
  - b. Inspect your kit immediately upon receipt. Call us within 3 days if any sample is missing or damaged to request a replacement. Please call prior to discarding any damaged samples or refusing a kit.
  - c. Read the instructions carefully before beginning a test. Some samples require special handling before testing.
  - d. Keep a copy of any result forms mailed to API.

#### **Partial Year Orders**

API makes every effort to accommodate new orders or order changes throughout the year. Except for the annual enrollment fee, we will prorate the prices for orders received after the first shipment.

#### **Cancellations**

We will credit any charges for unshipped specimens if we receive notification four weeks prior to the next shipment. In accordance with our cancellation policy, all credits expire within 120 days of the credit memo date. The annual enrollment fee is nonrefundable.

#### **International and Non-Continental U.S. Customers**

API is able to service many international locations and non-continental U.S. customers. Some locations, including the state of Hawaii, U.S. territories and commonwealths, as well as international locations, may require import permits for API shipments. Local authorities can assist you in determining if any permits are required for your location. Please note: It is the responsibility of the testing facility to obtain any required import permits.

Additional shipping charges for international and noncontinental U.S. locations may apply. Please contact Customer Service at GlobalCustomerService@api-pt.com for more information.

# 2024 Highlights

#### **API Proficiency Testing Programs are CAP Accepted!**

We are pleased to report that the College of American Pathologists continues to accept proficiency testing programs from the American Proficiency Institute. This means CAP accredited laboratories can use API's proficiency testing programs. Please refer to the index on pages 138 through 143 for a complete listing of CAP accepted analytes. API programs are also accepted by CMS, COLA, TJC, and state regulatory agencies including New York state.

#### **API is ISO Accredited!**

We are proud to be accredited as a proficiency testing provider to the requirements of ISO/IEC 17043:2010. We are accredited by the American Association for Laboratory Accreditation (A2LA) under certificate number 3094.01 (www.A2LA.org). A2LA is a signatory to the ILAC Mutual Recognition Arrangement (MRA) which provides global recognition of PT accreditations. Programs included under the scope of this accreditation are marked with a  $\checkmark$  in this catalog.\* Evaluations for accredited analytes can be used by ISO 15189-accredited laboratories to fulfill PT requirements.

\*Printed versions of the catalog may not have the most current scope information; please see online catalog for current status.

# **Track Proficiency Performance** using API DataDashboard

With API's DataDashboard, laboratories can quickly and easily view proficiency testing performance over the most recent six test events. The dashboard includes trend data by analyte, percentage of acceptable results compared to all API labs, failure count by test event, and analytes with unsatisfactory performance. Customers can log in to their API Paperless PT account to access their dashboard. Contact us at TechSupport@api-pt.com or call us if you need assistance.

## **Automated Proficiency Results** with API DataDirect

Using their laboratory information system (LIS) or middleware, laboratories may now transmit proficiency testing results directly to API, a process that revolutionizes proficiency testing for clinical laboratories. No more manual data entry, no more clerical errors, no new technology systems to purchase, and no additional fees! DataDirect is easy to use and saves time! Contact us at DataDirect@api-pt.com or call us for a demonstration and free Test Drive.

# 2024 Shipping Schedule

Below is a general shipping schedule. A printable shipping and reporting schedule is available on our website. Shipping dates will also be printed on your order confirmation.

2024 SHIPPING SCHEDULE	1st Event Ship Date	2nd Event Ship Date	3rd Event Ship Date
Chemistry - Core	January 8	May 13	August 19
Chemistry - Miscellaneous	April 15	October 7	-
Hematology	March 4	July 8	October 28
Andrology	March 4	-	October 28
Coagulation	March 4	July 8	October 28
Urinalysis, Microscopy - Misc.	March 4	July 8	October 28
Mycology	January 8	May 13	August 19
Microbiology	February 5	June 3	September 16
Mycobacteriology	February 26	August 12	-
Immunology / Immunohematology	March 25	July 29	November 18

# **New & Enhanced Programs!**

- ANA Educational Pattern ID, Nuclear Titer, Pattern Interpretation added #421\* on page 107.
- Blood Oximetry O2 Saturation (measured) added #114 on page 16.
- Candida auris Compatible with culture and molecular methods #393 on page 89.
- CSF & Body Fluid Chemistry Lactate added #177 on page 32.
- Glycohemoglobin whole blood 5 samples #195 on page 23.
- Hepatitis Be Ag & Ab #449\* on page 110.
- Joint/Wound Infection Panel Acinetobacter baumanii, Klebsiella oxytoca, and Staphylococcus epidermidis added - #390 on page 101.
- SARS-CoV-2 Antigen 5 samples CLIA regulated #387 on page 98.
- SARS-CoV-2 (molecular) 5 samples CLIA regulated #394 on page 98.
- STI Panel For use with molecular multiplex methods #392 on page 102.

\*Contains some analytes that are not yet CAP accepted.

#### **Update to SARS Products**

In 2024, API will send PT scores for non-waived SARS antigen and molecular testing to CMS and other regulatory bodies. Laboratories who are performing non-waived testing and have no other regulated virology program will need to enroll in a 5-sample program to maintain compliance. See "SARS-CoV-2" Regulatory Status Update" on our website for more details.



If you have any questions or need assistance with ordering, please email CustomerService@api-pt.com or call us at 800-333-0958. Visit our website, api-pt.com, to view our catalog and full shipping and reporting schedule.

# **CHEMISTRY**

CHEMISTRY - CORE	1st Event	2nd Event	3rd Event
Ship Dates	January 8	May 13	August 19
Replacement Deadline	January 16	May 21	August 27
PT Results Due Date	January 31	June 5	September 11
Verification Due Date	February 14	June 19	September 25
Evaluations Available Online	February 20	June 25	October 1

CHEMISTRY - MISCELLANEOUS	1st Event	2nd Event
Ship Dates	April 15	October 7
Replacement Deadline	April 23	October 15
PT Results Due Date	May 8	October 30
Verification Due Date	May 15	November 6
<b>Evaluations Available Online</b>	May 28	November 19



#### Alcohol

#### **Program Description**

2 mL serum - For quantitative Alcohol, Ethylene Glycol, Isopropanol, Methanol, and qualitative Acetone (ketone) testing. For quantitative Beta-hydroxybutyrate testing, see #174 - B-Ketone on page 13.

# **Program Information**

137 Alcohol

A37 Alcohol - Verification Program

#### **Analytes**

Acetone Ethylene Glycol ▶ Methanol

**Alcohol** ► Isopropanol

► Analyte is not CAP accepted. Program is included in our A2LA scope of accreditation. See A2LA link on our website for analyte exceptions.

Format Shipping Dates

5 samples x 3 shipments Jan. 8, May 13, Aug. 19

#### **Ammonia**

#### **Program Description**

 $2\,mL\,serum$ 

#### **Program Information**

138 Ammonia

A38 Ammonia - Verification Program

#### **Analytes**

Ammonia

✓ Program is included in our A2LA scope of accreditation.

Format Shipping Dates

3 samples x 2 shipments Apr. 15, Oct. 7

# **Amniotic Fluid pH**

#### **Program Description**

0.5 mL simulated amniotic fluid - For Nitrazine methods.

#### **Program Information**

166 Amniotic Fluid pH ✓

#### **Analytes**

pH (interpretation) pH (nitrazine)

 $\checkmark$  Program is included in our A2LA scope of accreditation.

**Format Shipping Dates** 

3 samples x 2 shipments Apr. 15, Oct. 7

# **Anti-epileptic Drugs**

#### **Program Description**

4 mL lyophilized serum

#### **Program Information**

190 Anti-epileptic Drugs

#### **Analytes**

Gabapentin Levetiracetam Oxcarbazepine

**Format Shipping Dates** 

3 samples x 2 shipments Apr. 15, Oct. 7

# **Anti-Müllerian Hormone**

#### **Program Description**

2 mL liquid

# **Program Information**

155 Anti-Müllerian Hormone

#### **Analytes**

- ► AMH
- ► Analyte is not CAP accepted.

**Shipping Dates Format** 

Apr. 15, Oct. 7 3 samples x 2 shipments

# **Apolipoproteins**

#### **Program Description**

1 mL serum

#### **Program Information**

130 **Apolipoproteins** 

#### **Analytes**

Apolipoprotein A1 Apolipoprotein B Lipoprotein (a)

**Format Shipping Dates** 

3 samples x 2 shipments Apr. 15, Oct. 7

#### **B-Ketone**

#### **Program Description**

1 mL liquid - For quantitative Beta-hydroxybutyrate testing performed on chemistry analyzers or whole blood glucometers. For qualitative testing using Bayer Acetest, see #137 - Alcohol on page 11.

#### **Program Information**

174 B-Ketone <

#### **Analytes**

Beta-hydroxybutyrate

✓ Program is included in our A2LA scope of accreditation.

**Format Shipping Dates** 

Apr. 15, Oct. 7 3 samples x 2 shipments

#### **Blood Gas**

#### **Program Description**

3 mL ampule - For i-STAT see #145 - i-STAT Chemistry on page 24. For competency, see Q11 - Blood Gas - Competency on page 129.

#### **Program Information**

Blood Gas ✓ 111

187 Additional Blood Gas Ampules A11 Blood Gas - Verification Program

#### **Analytes**

 $pCO_2$ pН  $pO_2$ 

**Format Shipping Dates** 

Jan. 8, May 13, Aug. 19 5 samples x 3 shipments

#### Blood Gas Plus

#### **Program Description**

3 mL ampule - For combination blood gas/electrolyte analyzers with or without hematocrit option. For i-STAT see #145 i-STAT Chemistry on page 24. For competency, see Q11 - Blood Gas - Competency on page 129.

# **Program Information**

112 Blood Gas Plus <

187 Additional Blood Gas Ampules

A12 Blood Gas Plus - Verification Program

#### **Analytes**

BUN Hematocrit pН Calcium, ionized Hemoglobin, calculated  $pO_2$ Chloride **Potassium** Lactate Creatinine ► Magnesium, ionized Sodium Glucose  $tCO_2$  $pCO_2$ 

► Analyte is not CAP accepted. ✓ Program is included in our A2LA scope of accreditation.

**Format Shipping Dates** 

5 samples x 3 shipments Jan. 8, May 13, Aug. 19

<sup>✓</sup> Program is included in our A2LA scope of accreditation.

#### Blood Lead - 5

#### **Program Description**

6 mL hemolysate - Designed for LeadCare I, Plus, and Ultra.

# **Program Information**

172 Blood Lead - 5 samples ✓

#### **Analytes**

#### Lead

✓ Program is included in our A2LA scope of accreditation.

#### **Format**

5 samples x 3 shipments

#### **Shipping Dates**

Jan. 8, May 13, Aug. 19

#### Blood Lead - 2

#### **Program Description**

6 mL hemolysate - Designed for the LeadCare II.

# **Program Information**

173 Blood Lead - 2 samples ✓

#### **Analytes**

Lead

✓ Program is included in our A2LA scope of accreditation.

**Format** 

2 samples x 3 shipments

**Shipping Dates** 

Jan. 8, May 13, Aug. 19

Blood Oximetry ENHANCED

## **Program Description**

2 mL ampule - Hemoglobin source is bovine.

# **Program Information**

114 Blood Oximetry \( \square\)

A14 Blood Oximetry - Verification Program

#### **Analytes**

O2 Saturation (measured) NEW Hematocrit, calculated Methemoglobin
Carboxyhemoglobin Hemoglobin, total Oxyhemoglobin


✓ Program is included in our A2LA scope of accreditation.

**Format** 

5 samples x 3 shipments

**Shipping Dates** 

Jan. 8, May 13, Aug. 19



#### Cardiac Markers - 5

#### **Program Description**

1.5 mL liquid - CAP accredited labs must test five samples for all Cardiac Markers except D-dimer, Myoglobin, and waived BNP.

#### **Program Information**

140 Cardiac Markers - 5 samples < 165 Additional Sample Volume

A40 Cardiac Markers - Verification Program - 5 samples

#### **Analytes**

**BNP** Myoglobin Troponin T (► qualitative) NT pro-BNP Troponin T (high-sensitivity) CK, total

CK-MB Troponin I

D-dimer (quant) Troponin I (high-sensitivity)

✓ Program is included in our A2LA scope of accreditation. ► Analyte is not CAP accepted.

**Shipping Dates Format** 

5 samples x 3 shipments Jan. 8, May 13, Aug. 19

#### Cardiac Markers - 2

# **Program Description**

1.5 mL liquid - Please note: CAP accredited labs must test five samples for all Cardiac Markers except D-dimer, Myoglobin, and waived BNP, see #140 - Cardiac Markers - 5.

► Troponin T

**Shipping Dates** 

► Troponin T (high-sensitivity)

# **Program Information**

920 Cardiac Markers - 2 samples \( \square

J20 Cardiac Markers - Verification Program - 2 samples

# **Analytes**

**Format** 

BNP (► non-waived) ► NT pro-BNP D-dimer (quant)

► Troponin I

Myoglobin ► Troponin I (high-sensitivity)

► Analyte is not CAP accepted. ✓ Program is included in our A2LA scope of accreditation.

2 samples x 3 shipments Jan. 8, May 13, Aug. 19

# **Basic Chemistry**

#### **Program Description**

5 mL serum - Cholestech users see #176/976 - Lipid Plus on page 26. For quantitative HCG, see #409 - Serum HCG on page

#### **Program Information**

Basic Chemistry <

141 Additional Sample Volume

A21 Basic Chemistry - Verification Program

#### **Analytes**

**ALT (SGPT)** Cholesterol **Potassium AST (SGOT) Sodium**  $CO_2$ Bilirubin, direct Creatinine **Triglycerides** 

**Urea Nitrogen (BUN)** Bilirubin, total Glucose

**Calcium HDL Cholesterol Uric Acid** 

Chloride LDL, calculated and measured

**Format Shipping Dates** 5 samples x 3 shipments Jan. 8, May 13, Aug. 19

# **Chemistry - Endocrinology**

# **Program Description**

5 mL serum - OCD Vitros labs performing thyroid tests, see #175 - Thyroid - Special on page 30. For quantitative HCG, see #409 - Serum HCG on page 29.

# **Program Information**

125 Chemistry - Endocrinology \( \square\)

#### **Analytes**

Alpha-fetoprotein Free T4 **Triiodothyronine (T3)** 

**Cortisol TSH** T Uptake

Free T3 Thyroxine (T4)

**Format Shipping Dates** 

5 samples x 3 shipments Jan. 8, May 13, Aug. 19

 $<sup>\</sup>checkmark$  Program is included in our A2LA scope of accreditation.

<sup>✓</sup> Program is included in our A2LA scope of accreditation.

# **Comprehensive Chemistry**

#### **Program Description**

5 mL serum - OCD Vitros labs performing thyroid tests, see #175 - Thyroid - Special on page 30. Cholestech users see #176/976 - Lipid Plus on page 26. For quantitative HCG, see #409 - Serum HCG on page 29.

#### **Program Information**

122 Comprehensive Chemistry < 141 Additional Sample Volume

A22 Comprehensive Chemistry - Verification Program

#### **Analytes**

**Albumin Creatine Kinase (CK) Potassium Alkaline Phosphatase** Creatinine Sodium Free T3 Alpha-fetoprotein **T Uptake** ALT (SGPT) Free T4 Thyroxine (T4)

**Amylase GGT** TIBC (iron based calculation)

AST (SGOT) TIBC, measured Glucose Bilirubin, direct **HDL Cholesterol Total Protein** Bilirubin, total Iron **Triglycerides** 

Lactic Acid **Triiodothyronine (T3) Calcium** 

LDH **TSH** Calcium, ionized

Chloride UIBC, measured LDL, calc. and measured **Urea Nitrogen (BUN)** Cholesterol Lipase

► Cholinesterase Magnesium  $CO_2$ Osmolality **Cortisol Phosphorus** 

► Analyte is not CAP accepted.  $\checkmark$  Program is included in our A2LA scope of accreditation. See A2LA link on our website for analyte exceptions.

**Uric Acid** 

**Format Shipping Dates** 

5 samples x 3 shipments Jan. 8, May 13, Aug. 19

# **Chemistry - waived**

#### **Program Description**

5 mL serum - For waived methods. Cholestech users see #976 - Lipid Plus - 2 samples on page 26.

# **Program Information**

144 Chemistry - waived ✓

A44 Chemistry - waived - Verification Program

#### **Analytes**

Albumin Cholesterol Phosphorus Alkaline Phosphatase  $CO_2$ Potassium ALT (SGPT) Creatine Kinase (CK) Sodium Creatinine **Total Protein** Amylase AST (SGOT) **GGT Triglycerides** 

Bilirubin, total & direct Urea Nitrogen (BUN) Glucose

Uric Acid

Calcium **HDL Cholesterol** 

Chloride LDL, calc. and measured

**Shipping Dates Format** 

2 samples x 3 shipments Jan. 8, May 13, Aug. 19

# Cystatin C

# **Program Description**

1 mL liquid

# **Program Information**

170 Cystatin C

#### **Analytes**

Cystatin C

**Format Shipping Dates** 

2 samples x 2 shipments Apr. 15, Oct. 7

<sup>✓</sup> Program is included in our A2LA scope of accreditation.

#### **Fetal Fibronectin**

#### **Program Description**

1 mL liquid

#### **Program Information**

Fetal Fibronectin

#### **Analytes**

Fetal Fibronectin

✓ Program is included in our A2LA scope of accreditation.

**Format** 

**Shipping Dates** 3 samples x 2 shipments Apr. 15, Oct. 7

#### **Fetal ROM**

# **Program Description**

1 mL simulated amniotic fluid for ROM methods. Compatible with Actim Prom, AmniSure ROM, and Clinical Innovations ROM Plus.

# **Program Information**

131 Fetal ROM ✓

#### **Analytes**

Fetal Membranes Rupture Test

✓ Program is included in our A2LA scope of accreditation.

**Format** 

3 samples x 2 shipments

**Shipping Dates** 

Apr. 15, Oct. 7

#### **Fructosamine**

#### **Program Description**

1 mL serum

# **Program Information**

Fructosamine

#### **Analytes**

Fructosamine

**Format** 

3 samples x 2 shipments

**Shipping Dates** 

Apr. 15, Oct. 7

# Glycohemoglobin

#### **Program Description**

 $0.7\,mL\,hemolysate-CAP\,accredited\,labs\,using\,a\,non-waived\,method\,\underline{must}\,test\,five\,samples\,for\,glycohemoglobin.\,For\,Afinion$ see #134 & #195 - Glycohemoglobin - whole blood - on page 23.

# **Program Information**

- 126 Glycohemoglobin 5 samples ✓
- 179 Glycohemoglobin Additional Sample Volume 5 samples
- 127 Glycohemoglobin 2 samples ✓
- 167 Glycohemoglobin Additional Sample Volume 2 samples
- A27 Glycohemoglobin Verification Program 2 samples

#### **Analytes**

Glycohemoglobin (as HbA1c)

#### **Format**

3 shipments

**Shipping Dates** 

Jan. 8, May 13, Aug. 19

<sup>✓</sup> Program is included in our A2LA scope of accreditation.

# Glycohemoglobin - whole blood

# **ENHANCED**

#### **Program Description**

0.5 mL liquid - For laboratories using Afinion analyzers for HbA1c testing.

# **Program Information**

195 Glycohemoglobin - whole blood - 5 samples NEW

134 Glycohemoglobin - whole blood - 2 samples ✓

#### **Analytes**

Glycohemoglobin (as HbA1c)

✓ Program is included in our A2LA scope of accreditation.

#### **Format**

3 shipments

**Shipping Dates** 

Jan. 8, May 13, Aug. 19

#### **HemoCue**

#### **Program Description**

1 mL hemolysate - For HemoCue 201 Series, HemoCue 301 analyzers, and HemoCue 801.

#### **Program Information**

128 HemoCue - 5 samples ✓

928 HemoCue - 2 samples ✓

J28 HemoCue - Verification Program - 2 samples

#### **Analytes**

Glucose Hemoglobin

✓ Program is included in our A2LA scope of accreditation.

#### **Format**

3 shipments

**Shipping Dates** 

Jan. 8, May 13, Aug. 19

# i-STAT Chemistry - 5

#### **Program Description**

3 mL ampule - For ACT testing see #215 - i-STAT ACT on page 59. For BNP, CK-MB, & Troponin I, see #140/920 - Cardiac Markers programs on page 17. For quantitative hCG see #409 - Serum HCG on page 29. For competency, see Q12 - i-STAT Chemistry - Competency on page 132.

#### **Program Information**

145 i-STAT Chemistry - 5 samples ✓

188 Additional i-STAT Chemistry Ampules

A45 i-STAT Chemistry - Verification Program - 5 samples

#### **Analytes**

Calcium, ionized	Hemoglobin	Potassium	
Chloride	Lactate	Sodium	
Creatinine	pCO,	$tCO_2$	

Glucose **Urea Nitrogen (BUN)** pН

Hematocrit  $pO_2$ 

**Format Shipping Dates** 

5 samples x 3 shipments Jan. 8, May 13, Aug. 19

# i-STAT Chemistry - 2

# **Program Description**

3 mL ampule - For i-STAT analyzers for waived testing or non-scored analytes. For competency, see Q12 - i-STAT Chemistry - Competency on page 132.

# **Program Information**

i-STAT Chemistry - 2 samples ✓

J45 i-STAT Chemistry - Verification Program - 2 samples

# **Analytes**

Calcium, ionized Sodium Hematocrit Chloride Hemoglobin tCO,

Creatinine Lactate Urea Nitrogen (BUN)

Potassium Glucose

**Format Shipping Dates** 2 samples x 3 shipments Jan. 8, May 13, Aug. 19

<sup>✓</sup> Program is included in our A2LA scope of accreditation.

<sup>✓</sup> Program is included in our A2LA scope of accreditation.

#### **Immunoassay**

#### **Program Description**

5 mL serum

# **Program Information**

180 Immunoassay - 5 samples ✓ 133 Immunoassay - 2 samples ✓

A33 Immunoassay - Verification Program - 2 samples

# **Analytes**

11-Deoxycortisol **Folate Prolactin** ► 17-OH-Progesterone **FSH** PSA, total ► Androstenedione **Growth Hormone** Testosterone

CEA Homocysteine TIBC (transferrin based calc)

**DHEA-S** LH Transferrin Estradiol ▶ PAP Vitamin B12

► Estriol Prealbumin **Ferritin** Progesterone

► Analyte is not CAP accepted.  $\checkmark Program is included in our A2LA scope of accreditation. See A2LA link on our website for analyte exceptions.$ 

**Format Shipping Dates** 3 shipments Jan. 8, May 13, Aug. 19

#### **Immunoassay - Special**

# **Program Description**

2 mL lyophilized serum

# **Program Information**

Immunoassay - Special - 5 samples ✓ 182 160 Immunoassay - Special - 2 samples ✓

A60 Immunoassay - Special - Verification Program - 2 samples

# **Analytes**

1-25-(OH)2 Vitamin D (D3) **▶** Calcitonin Osteocalcin 25-OH Vitamin D **▶** Gastrin PTH

► ACTH ▶ IGF-1 ► Renin Activity

C-peptide Insulin ► Renin (Direct Concentration)

► Analyte is not CAP accepted. ✓ Program is included in our A2LA scope of accreditation. See A2LA link on our website for analyte exceptions.

**Format Shipping Dates** 

3 shipments Jan. 8, May 13, Aug. 19

# **Immunosuppressive Drugs**

#### **Program Description**

1 mL whole blood

# **Program Information**

189 Immunosuppressive Drugs

#### **Analytes**

► Cyclosporine

**▶** Tacrolimus

► Analyte is not CAP accepted.

**Format** 

3 samples x 2 shipments

**Shipping Dates** 

Apr. 15, Oct. 7

# Lamellar Body Count

#### **Program Description**

2 mL liquid - For lamellar body counts performed on Hematology analyzers.

#### **Program Information**

208 Lamellar Body Count \( \square\)

#### **Analytes**

Lamellar Body Count

 $\checkmark$  Program is included in our A2LA scope of accreditation.

**Format** 

3 samples x 2 shipments

**Shipping Dates** 

Apr. 15, Oct. 7

# **Lipid Plus**

#### **Program Description**

1 mL serum - For laboratories using the Cholestech analyzer. Program is not scored for CMS.

# **Program Information**

176 Lipid Plus - 5 samples ✓976 Lipid Plus - 2 samples ✓

#### **Analytes**

Cholesterol HDL Cholesterol Triglycerides

Glucose LDL Cholesterol, calc.

✓ Program is included in our A2LA scope of accreditation.

Format Shipping Dates

3 shipments Jan. 8, May 13, Aug. 19

#### **Neonatal Bilirubin**

#### **Program Description**

1 mL serum - Bilirubin levels targeted to be representative for those seen in newborns. #129 is not scored for CMS.

# **Program Information**

- 147 Neonatal Bilirubin - 5 samples ✓
- 129 Neonatal Bilirubin - 2 samples ✓
- A29 Neonatal Bilirubin - Verification Program - 2 samples

#### **Analytes**

Bilirubin, direct Bilirubin, total

**Format Shipping Dates** 

3 shipments Jan. 8, May 13, Aug. 19

#### **POC Glucose A**

#### **Program Description**

1 mL liquid - For waived blood glucose meters. Per CMS, only one set of proficiency results may be reported. Facilities using more than one meter should also enroll in X23, A23, X18, or J18. True Metrix and True Metrix Pro users see #979 - POC Glucose B on page 28.

# **Program Information**

- 123 POC Glucose A - 5 samples ✓
- 192 Additional Volume POC Glucose A - 5 samples
- Extra results POC Glucose A Verification Program report results for up to 20 additional meters X23 using #123 samples
- POC Glucose A Verification Program report up to 20 results 5 samples A23
- 918 POC Glucose A - 3 samples ✓
- 992 Additional Volume POC Glucose A - 3 samples
- X18 Extra results POC Glucose A - Verification Program - report results for up to 20 additional meters using #918 samples
- J18 POC Glucose A - Verification Program - report up to 20 results - 3 samples

#### **Analytes**

Glucose

✓ Program is included in our A2LA scope of accreditation.

**Format Shipping Dates** 2 shipments Apr. 15, Oct. 7

<sup>✓</sup> Program is included in our A2LA scope of accreditation.

#### **POC Glucose B**

#### **Program Description**

2 mL liquid - For True Metrix and True Metrix Pro glucose meters. Per CMS, only one set of proficiency results may be reported. Facilities using more than one meter should also enroll in X79 or J79.

#### **Program Information**

POC Glucose B - 3 samples

X79 Extra results POC Glucose B - Verification Program - report results for up to 20 additional meters using #979 samples

J79 POC Glucose B - Verification Program - report up to 20 results - 3 samples

#### **Analytes**

Glucose

**Format Shipping Dates** 

Apr. 15, Oct. 7 3 samples x 2 shipments

#### **Procalcitonin**

#### **Program Description**

2 mL lyophilized samples

# **Program Information**

169 Procalcitonin \( \sigma \)

#### **Analytes**

Procalcitonin

**Format** 

3 samples x 2 shipments Apr. 15, Oct. 7

**Shipping Dates** 

<sup>✓</sup> Program is included in our A2LA scope of accreditation.

# **Psychoactive Drugs**

#### **Program Description**

5 mL lyophilized serum

#### **Program Information**

191 Psychoactive Drugs

#### **Analytes**

► Amitriptyline

► Nortriptyline

► Analyte is not CAP accepted.

**Format** 

3 samples x 2 shipments

**Shipping Dates** 

Apr. 15, Oct. 7

#### **Serum HCG**

#### **Program Description**

1 mL serum - For quantitative and qualitative serum HCG methods. Due to CLIA regulations, to report results for both quantitative and qualitative serum HCG, order #409 and #D09.

#### **Program Information**

409 Serum HCG✓

D09 Serum HCG - Verification Program

#### **Analytes**

#### **HCG**

**Format** 

5 samples x 3 shipments

**Shipping Dates** 

Jan. 8, May 13, Aug. 19

#### **SHBG and Testosterone**

# **Program Description**

2 mL lyophilized samples

# **Program Information**

171 SHBG and Testosterone \( \square\)

#### **Analytes**

 $Sex\ Hormone\ Binding\ Globulin$ 

Testosterone, free

Testosterone, total

Testosterone, bioavailable

✓ Program is included in our A2LA scope of accreditation.

**Format** 

3 samples x 2 shipments

**Shipping Dates** 

Apr. 15, Oct. 7

<sup>✓</sup> Program is included in our A2LA scope of accreditation.

# **Therapeutic Drugs**

#### **Program Description**

5 mL serum - For Anti-epileptic Drugs, Immunosuppressive Drugs, and Psychoactive Drugs, see #189, #190, #191, on pages 12, 26, and 29.

#### **Program Information**

132 Therapeutic Drugs ✓

136 Therapeutic Drugs - add on option to #121 or 122 ✓

A36 Therapeutic Drugs - Verification Program

#### **Analytes**

Acetaminophen► LidocaineTheophyllineAmikacinLithiumTobramycin► Caffeine► MethotrexateValproic AcidCarbamazepinePhenobarbitalVancomycin

DigoxinPhenytoinGentamicinSalicylates

► Analyte is not CAP accepted. 
✓ Program is included in our A2LA scope of accreditation. See A2LA link on our website for analyte exceptions.

Format Shipping Dates

5 samples x 3 shipments Jan. 8, May 13, Aug. 19

# **Thyroid - Special**

# **Program Description**

0.75 mL serum - Designed for the OCD Vitros analyzers.

# **Program Information**

175 Thyroid - Special ✓

# **Analytes**

Free T3 T Uptake Triiodothyronine (T3)

Free T4 Thyroxine (T4) TSH

✓ Program is included in our A2LA scope of accreditation.

Format Shipping Dates

5 samples x 3 shipments Jan. 8, May 13, Aug. 19

# **Tumor Markers**

## **Program Description**

2 mL serum

# **Program Information**

183 Tumor Markers - 5 samples 150 Tumor Markers - 2 samples

# **Analytes**

Beta-2 Microglobulin CA 27.29 PSA, total

CA 125 CEA PSA (free/total ratio)

CA 15-3 ► PSA, complexed Thyroglobulin

CA 19-9 PSA, free

► Analyte is not CAP accepted. 
✓ Program is included in our A2LA scope of accreditation. See A2LA link on our website for analyte exceptions.

Format Shipping Dates
3 shipments Jan. 8, May 13, Aug. 19

#### URINE CHEMISTRY AND BODY FLUID ANALYSIS

#### Acute Kidney Injury Risk Assessment

#### **Program Description**

1.5 mL lyophilized simulated urine - For use with the NEPHROCHECK test system.

#### **Program Information**

186 Acute Kidney Injury Risk Assessment

#### **Analytes**

AKI Risk Score (IGFBP-7 \* TIMP-2)

**Shipping Dates Format** 

3 samples x 2 shipments Apr. 15, Oct. 7

# **CSF & Body Fluid Chemistry**

# **ENHANCED**

#### **Program Description**

2 mL simulated cerebrospinal fluid - 3 samples; 3 mL simulated body fluid - 3 samples. For manual cell count and body fluid crystals see #277 - Cell Count & Body Fluid Crystals on page 46.

# **Program Information**

CSF & Body Fluid Chemistry ✓

# **Analytes - CSF Chemistry**

► Albumin Sodium ▶ IgG Chloride Lactic Acid **Total Protein** 

Glucose LDH

# **Analytes - Body Fluid Chemistry**

Creatinine Sodium **Albumin** Alkaline Phosphatase Glucose **Total Protein Amylase** Lactate NEW **Triglycerides** Bilirubin, total LDH Urea Nitrogen Calcium Uric Acid Lipase

Chloride рН Cholesterol Potassium

► Analyte is not CAP accepted. Program is included in our A2LA scope of accreditation.

**Shipping Dates Format** 

6 samples x 2 shipments Apr. 15, Oct. 7

# **Ethyl Glucuronide**

#### **Program Description**

5 mL urine - For qualitative testing.

#### **Program Information**

148 Ethyl Glucuronide 🗸

#### **Analytes**

Ethyl glucuronide (EtG)

✓ Program is included in our A2LA scope of accreditation.

**Format** 

3 samples x 2 shipments

**Shipping Dates** 

Apr. 15, Oct. 7

# **Microalbumin**

#### **Program Description**

3 mL urine - For semi-quantitative dipstick or quantitative analysis. Recommended for Afinion users. If your lab is also performing other urine chemistry tests, see #143 - Urine Chemistry on page 35.

# **Program Information**

236 Microalbumin <

# **Analytes**

Microalbumin **Urine Creatinine** 

✓ Program is included in our A2LA scope of accreditation.

**Shipping Dates Format** 

Apr. 15, Oct. 7 3 samples x 2 shipments

# **Sweat Analysis**

#### **Program Description**

3 mL liquid - For sweat analysis.

#### **Program Information**

163 Sweat Analysis

#### **Analytes**

► Chloride (quantitative) Osmolality

► Analyte is not CAP accepted.

Format Shipping Dates

3 samples x 2 shipments Apr. 15, Oct. 7

#### **Urea Breath Test**

#### **Program Description**

2 paired sets of air filled sample bags - For the detection of urease associated with H. pylori from breath samples. For use with the Meridian Breath ID platform.

Sodium

# **Program Information**

193 Urea Breath Test

#### **Analytes**

Urease

Format Shipping Dates

2 paired samples x 2 shipments Apr. 15, Oct. 7

#### **Urine Adulteration Test**

#### **Program Description**

10 mL urine - Qualitative or quantitative tests for urine adulteration. For Urine Drug Screen see #139 on page 35.

# **Program Information**

146 Urine Adulteration Test ✓

#### **Analytes**

Creatinine Oxidants Specific Gravity

Nitrite pH

Format Shipping Dates

3 samples x 2 shipments Apr. 15, Oct. 7

<sup>✓</sup> Program is included in our A2LA scope of accreditation.

# **Urine Chemistry**

#### **Program Description**

10 mL urine - For quantitative analysis. If your lab is performing only microalbumin and/or creatinine, or for the Afinion microalbumin, see #236 - Microalbumin on page 33.

#### **Program Information**

Urine Chemistry ✓ 143

#### **Analytes**

Microalbumin Total Nitrogen **Amylase** Calcium Microalbumin/Creatinine Ratio **Total Protein** Chloride Osmolality **Urea Nitrogen** Creatinine **Phosphorus** Uric Acid

Glucose Potassium Sodium Magnesium

**Shipping Dates** 

3 samples x 2 shipments Apr. 15, Oct. 7

#### **Urine Drug Screen**

#### **Program Description**

10 mL urine - Qualitative or quantitative tests for urine drug screen.

# **Program Information**

139 Urine Drug Screen ✓ (qual)

A39 Urine Drug Screen - Verification Programs

#### **Analytes**

Cocaine Metabolites 6-Acetylmorphine Methamphetamines Acetaminophen Cotinine Methaqualone **EDDP** Alcohol **Opiates Amphetamines** Fentanyl Oxycodone Hydrocodone **Barbiturates** Phencyclidine Benzodiazepines LSD Propoxyphene Buprenorphine **MDMA** Tramadol

Cannabinoids Meperidine Tricyclic Antidepressants

Carisoprodol Methadone Zolpidem

**Format Shipping Dates** 3 samples x 2 shipments Apr. 15, Oct. 7

<sup>✓</sup> Program is included in our A2LA scope of accreditation. See A2LA link on our website for analyte exceptions.

<sup>✓</sup>Only qualitative testing is included in our A2LA scope of accreditation.

# **HEMATOLOGY**

HEMATOLOGY	1st Event	2nd Event	3rd Event
Ship Dates	March 4	July 8	October 28
Replacement Deadline	March 12	July 16	November 5
PT Results Due Date	March 27	July 31	November 20
Verification Due Date	April 3	August 7	November 27
Evaluations Available Online	April 16	August 20	December 10



## **INSTRUMENT LIST**

BODY FLUID CELL COUNT METHODS			
Instrument/Method	Program		
Abbott Cell-Dyn (all models)	206 - Body Fluid Cell Count - C		
Coulter (all models)	206 - Body Fluid Cell Count - C		
Iris DxU series	207 - Body Fluid Cell Count - I		
Iris iQ® 200	207 - Body Fluid Cell Count - I		
Siemens Advia 120/2120	206 - Body Fluid Cell Count - C		
Sysmex (all models)	206 - Body Fluid Cell Count - C		
Manual Count	277 - Cell Count & Body Fluid Crystals		

HEMATOLOGY AN	ALYZERS & PROGRAMS
Instrument/Method	Program
Abbott Cell-Dyn (1600 - 1800)	221 - Hematology - 3
Abbott Cell-Dyn (3200, 3500, 3700)	242 - Hematology - 5D
Abbott Cell-Dyn Emerald	221 - Hematology - 3
Abbott Cell-Dyn Emerald 22, AL	242 - Hematology - 5D
Abbott Cell-Dyn Ruby, Sapphire	242 - Hematology - 5D
CDS Medonic CA	221 - Hematology - 3
CDS Medonic M-Series	227 - Hematology - 3S
Coulter AcT-5	231 - Hematology - 5A
Coulter Ac-T (all 3-part differential models)	221 - Hematology - 3
CoulCoulter HmX	230 - Hematology - 5C
Coulter LH500	230 - Hematology - 5C
Coulter LH 750, 755, 780, 785	230 - Hematology - 5C
Coulter Micro Diff (all models)	221 - Hematology - 3
Coulter UniCel DxH 500, 520, 560	279 - Hematology - 5H
Coulter UniCel DxH 600, 690T, 800, 900	230 - Hematology - 5C
Diatron Abacus 3CP	221 - Hematology - 3
Diatron Abacus 5	242 - Hematology - 5D
Drew (Danam) Excell 16	221 - Hematology - 3
Drew D3, Evolution	221 - Hematology - 3
HemoCue - for WBC only (all models)	209 - HemoCue White Blood Cell Count
Horiba ABX Micros (all models)	221 - Hematology - 3
Horiba ABX Minos	221 - Hematology - 3
Horiba ABX Pentra (all models)	231 - Hematology - 5A
Mindray BC-3200, 3600	221 - Hematology - 3
Pixcell HemoScreen	292 - Hematology - 5P
Siemens Advia 120, 2120	240 - Hematology - 5B
Siemens Advia 60, 360	221 - Hematology - 3
Siemens Advia 560	242 - Hematology - 5D
Sight OLO	290 - Hematology - 50
Sysmex KX Series, pocH-100i, XP-100, & XP-300	227 - Hematology - 3S
Sysmex XE, XN, XN-L, XS, XT (all models)	238 - Hematology - 5S
Yumizen H500, H550, H1500, H2500	238 - Hematology - 5S

SEDIMENTATION RATE METHODS & PROGRAMS			
Instrument/Method	Program		
Alaris ALS-20	228 - Sedimentation Rate - A		
Alcor i-Sed	203 - Sedimentation Rate - D		
Alcor miniiSed	203 - Sedimentation Rate - D		
Alifax ESR	280 - Sedimentation Rate - E		
Chase Westergren 830 SO	228 - Sedimentation Rate - A		
Diesse Mini-Cube, Cube 30	228 - Sedimentation Rate - A		
Dispette, Dispette 2	228 - Sedimentation Rate - A		
Globe Scientific (all methods)	228 - Sedimentation Rate - A		
HemaTech ESR STAT PLUS, STAT 6	202 - Sedimentation Rate - C		
MiniVes	228 - Sedimentation Rate - A		
Polymedco Sedimat 15, 15 Plus	201 - Sedimentation Rate - B		
Polymedco Sedimat/Sediplast	228 - Sedimentation Rate - A		
Sedifast, Sediplast, Sediten, Seditube	228 - Sedimentation Rate - A		
Streck/Analys ESR, Auto ESR Plus (all methods)	228 - Sedimentation Rate - A		
Ves Matic (all models)	228 - Sedimentation Rate - A		
Vital Diagnostic Excyte (all models)	228 - Sedimentation Rate - A		
Winpette	228 - Sedimentation Rate - A		



#### **3-PART DIFFERENTIAL PROGRAMS**

## Hematology - 3

## **Program Description**

2 mL simulated whole blood - For automated techniques, including 2 and 3-part differentials or manual techniques for hematocrit, WBC (ammonium oxalate only), and platelet count.

#### **Program Information**

221 Hematology - 3 ✓

B21 Hematology - 3 - Verification Program

## **Analytes**

**Automated Differential RBC MCHC** Hematocrit MCV **RDW** Hemoglobin MPV **WBC** 

MCH **Platelet Count** 

**Format Shipping Dates** Mar. 4, Jul. 8, Oct. 28 5 samples x 3 shipments

## Hematology - 3S

## **Program Description**

2 mL simulated whole blood - For the CDS Medonic M-Series, Sysmex KX Series, pocH-100i, and XP-300.

## **Program Information**

227 Hematology - 35 ✓

B27 Hematology - 3S - Verification Program

## **Analytes**

**Automated Differential MCHC RBC** Hematocrit MCV **RDW-CV** Hemoglobin MPV **RDW-SD** MCH **WBC Platelet Count** 

**Format Shipping Dates** 5 samples x 3 shipments Mar. 4, Jul. 8, Oct. 28

<sup>✓</sup> Program is included in our A2LA scope of accreditation.

<sup>✓</sup> Program is included in our A2LA scope of accreditation.

#### 5-PART DIFFERENTIAL PROGRAMS

## Hematology - 5A

## **Program Description**

2.5 mL simulated whole blood - For the Horiba Medical Pentra 60, 60+, 80, 120 and the Coulter AcT 5-Diff.

#### **Program Information**

231 Hematology - 5A ✓

B31 Hematology - 5A - Verification Program

#### **Analytes**

**Automated Differential MCHC RBC** Hematocrit MCV **RDW** Hemoglobin MPV **WBC** 

MCH **Platelet Count** 

**Shipping Dates** 

5 samples x 3 shipments Mar. 4, Jul. 8, Oct. 28

## Hematology - 5B

#### **Program Description**

4 mL simulated whole blood - For the Siemens Advia 120, 2120, and 2120i.

#### **Program Information**

240 Hematology - 5B ✓

## **Analytes**

**Automated Differential MCHC RBC** Hematocrit MCV**RDW** Hemoglobin MPV **WBC** 

**MCH Platelet Count** 

✓ Program is included in our A2LA scope of accreditation.

**Shipping Dates Format** 5 samples x 3 shipments Mar. 4, Jul. 8, Oct. 28



<sup>✓</sup> Program is included in our A2LA scope of accreditation.

## **Hematology - 5C**

### **Program Description**

2 mL simulated whole blood - For the Coulter UniCel DxH600, DxH800, DxH900, and LH750, LH755, LH780, LH785.

## **Program Information**

Hematology - 5C ✓ 230

B30 Hematology - 5C - Verification Program

#### **Analytes**

**Automated Differential MCHC RBC** Hematocrit **RDW-CV** MCV Hemoglobin MPV **RDW-SD** 

IRF nRBC Reticulocyte Count

**MCH Platelet Count WBC** 

**Format Shipping Dates** 5 samples x 3 shipments Mar. 4, Jul. 8, Oct. 28

## Hematology - 5D

## **Program Description**

3 mL simulated whole blood - For the Abbott Cell-Dyn 3000-3700, 4000, Ruby, Sapphire, and the Diatron Abacus 5.

## **Program Information**

Hematology - 5D ✓ 242

B42 Hematology - 5D - Verification Program

## **Analytes**

**Automated Differential MCHC RBC RDW** Hematocrit MCV

Hemoglobin MPV Reticulocyte Count

IRF nRBC **WBC** 

MCH **Platelet Count** 

**Format Shipping Dates** 5 samples x 3 shipments Mar. 4, Jul. 8, Oct. 28

<sup>✓</sup> Program is included in our A2LA scope of accreditation.

<sup>✓</sup> Program is included in our A2LA scope of accreditation.

## Hematology - 5H

### **Program Description**

2.5 mL simulated whole blood - For the Coulter DxH500 and DxH520.

## **Program Information**

Hematology - 5H ✓

B79 Hematology - 5H - Verification Program

#### **Analytes**

**Automated Differential MCHC RBC** MCV Hematocrit **RDW-CV** MPV Hemoglobin **RDW-SD** MCH **Platelet Count WBC** 

**Format Shipping Dates** 5 samples x 3 shipments Mar. 4, Jul. 8, Oct. 28

## Hematology - 50

## **Program Description**

3 mL simulated whole blood - For the Sight OLO instrument.

## **Program Information**

290 Hematology - 50

## **Analytes**

**Automated Differential MCHC RDW** Hematocrit MCV **WBC** 

Hemoglobin **Platelet Count** 

MCH **RBC** 

**Format Shipping Dates** 

5 samples x 3 shipments Mar. 4, Jul. 8, Oct. 28



<sup>✓</sup> Program is included in our A2LA scope of accreditation.

## Hematology - 5P

### **Program Description**

3 mL simulated whole blood - For the PixCell HemoScreen instrument.

#### **Program Information**

292 Hematology - 5P

#### **Analytes**

**Automated Differential RBC MCHC** MCV Hematocrit **RDW** MPV Hemoglobin **WBC** 

MCH **Platelet Count** 

**Format Shipping Dates** 

5 samples x 3 shipments Mar. 4, Jul. 8, Oct. 28

## **Hematology - 5S**

#### **Program Description**

2 mL simulated whole blood - For all Sysmex XE, XN, XS, and XT and Yumizen H500, H550, H1500 and H2500 analyzers.

## **Program Information**

Hematology - 55 ✓ 238

B38 Hematology - 5S - Verification Program

## **Analytes**

**Automated Differential MCHC RDW-CV** Hematocrit RDW-SD MCV Hemoglobin MPV RET-He

IG# and IG% nRBC# Reticulocyte Count

**IPF** nRBC% **WBC** 

IRF **Platelet Count** 

**MCH RBC** 

✓ Program is included in our A2LA scope of accreditation.

**Format Shipping Dates** 5 samples x 3 shipments Mar. 4, Jul. 8, Oct. 28

#### **BLOOD CELL IDENTIFICATION**

#### For laboratories that perform both Blood Cell Identification and Automated Differentials:

CMS allows for the transmission of only one of these scores each test event. Results for both tests are graded and will appear on your evaluation, but only one score can be sent to CMS. If you would like your score for Blood Cell ID to be sent to CMS, enroll in #224 or #286. If you would like your score for auto differential to be sent to CMS, enroll in #225 or #291.

#### **Blood Cell Identification**

## **Program Description**

Two Wright stained peripheral blood smears for blood cell identification. One case study will include 5 annotated cells/objects for identification and will be scored. The second case study is educational and will include 5 cells/objects for identification with a manual 100 WBC differential and platelet estimate. #224 and #225 are virtual programs and do not include printed photographs. To receive printed photographs, order #286 or #291. Please Note: Laboratories ordering only virtual programs must access paperwork and images online. For competency, see Q24 - Blood Cell Identification -Competency on page 129.

## **Program Information**

224		CNAC COORON	(Virtual only) 🗸
<b>224</b>	Dioou Celi ID I	CIVIS SCOLEGI I	vii tuai oi iivi

<sup>286</sup> Blood Cell ID (CMS Scored) (#224 + Photos) ✓

#### **Analytes**

Blood Cell Identification	Educational Blood Cell ID	Manual Differential
---------------------------	---------------------------	---------------------

YProgram is included in our A2LA scope of accreditation. See A2LA link on our website for analyte exceptions.

#### **Format Shipping Dates**

Mar. 4, Jul. 8, Oct. 28 10 photographs x 3 shipments

## **Advanced Blood Cell ID (Virtual only)**

## **Program Description**

One virtual Wright stained peripheral blood smear for blood cell identification. The case study will include seven cells/objects chosen for ID and an educational commentary. This option is designed to offer case studies that are more challenging and complex. Not CMS scored or reported to CAP. Please Note: Laboratories ordering only virtual programs must access paperwork and images online.

## **Program Information**

259 Advanced Blood Cell ID (Virtual only) ✓

#### **Analytes**

**Blood Cell Identification** 

✓ Program is included in our A2LA scope of accreditation.

**Format Shipping Dates** 

7 photographs x 3 shipments Mar. 4, Jul. 8, Oct. 28



Blood Cell ID (Not CMS Scored) (Virtual only) ✓ 225

<sup>291</sup> Blood Cell ID (Not CMS Scored) (#225 + Photos) ✓

#### MISCELLANEOUS HEMATOLOGY

## Advanced Body Fluid Microscopy (Virtual only)

## **Program Description**

One whole slide virtual image of body fluid from various sources. The case study will include five formed elements, cells, or crystals for identification with a manual WBC differential. Please Note: Laboratories ordering only virtual programs must access paperwork and images online.

#### **Program Information**

262 Advanced Body Fluid Microscopy (Virtual only)

#### **Analytes**

Identification of formed elements Manual Differential

**Format Shipping Dates** 

Mar. 4, Oct. 28 5 photographs x 2 shipments

## **Body Fluid Cell Count - C**

## **Program Description**

3 mL liquid - For Abbott, Coulter, Sysmex and Advia analyzers. For manual cell counts see #277 - Cell Count & Body Fluid Crystals on page 46.

## **Program Information**

Body Fluid Cell Count - C ✓ 206

## **Analytes**

1 samples x 3 shipments

Mononuclear cells **RBC WBC** 

Polymorphonuclear cells Total Nucleated Cells (TC-BF)

**Format Shipping Dates** Mar. 4, Jul. 8, Oct. 28

 $<sup>\</sup>checkmark$  Program is included in our A2LA scope of accreditation. See A2LA link on our website for analyte exceptions.

## **Body Fluid Cell Count - I**

#### **Program Description**

4 mL liquid - For Iris DxU series and Iris IQ<sup>®</sup>. For manual cell counts see #277 - Cell Count & Body Fluid Crystals on page 46.

## **Program Information**

207 Body Fluid Cell Count - I ✓

#### **Analytes**

**Nucleated Cells RBC** 

✓ Program is included in our A2LA scope of accreditation.

**Format Shipping Dates** 

1 samples x 3 shipments Mar. 4, Jul. 8, Oct. 28

## **Body Fluid Microscopy**

## **Program Description**

Three images for the identification of crystals and other formed elements/cells in various body fluids. This program includes 2 shipments per year. #168 is a virtual program and does not include printed photographs. To receive printed photographs, order #181. Please Note: Laboratories ordering only virtual programs must access paperwork and images online. For Body Fluid competency programs, see pages 128-135.

## **Program Information**

168 Body Fluid Microscopy (Virtual only) ✓ 181 Body Fluid Microscopy (#168 + Photos) ✓

## **Analytes**

Identification of formed elements

✓ Program is included in our A2LA scope of accreditation.

**Format Shipping Dates** 

3 photographs x 2 shipments Mar. 4, Oct. 28

## **Cell Count & Body Fluid Crystals**

#### **Program Description**

Manual Cell Count - 2 samples; Body Fluid Crystals - 2 samples. For CSF and Body Fluid Chemistry, see #177 - CSF & Body Fluid Chemistry on page 32.

#### **Program Information**

277 Cell Count & Body Fluid Crystals \( \square\)

## **Analytes**

Crystals **WBC WBC** Differential

RBC.

 $\checkmark$  Program is included in our A2LA scope of accreditation.

**Format Shipping Dates** Mar. 4, Oct. 28 4 samples x 2 shipments

## **Fetal Hemoglobin**

## **Program Description**

1.2 mL simulated gastric fluid - For qualitative fetal hemoglobin. For Whole Blood Fetal Screen see #515 -Fetal RBC on page 127.

## **Program Information**

210 Fetal Hemoglobin ✓

## **Analytes**

Fetal Hemoglobin (gastric fluid)

✓ Program is included in our A2LA scope of accreditation.

**Format Shipping Dates** 2 samples x 2 shipments Mar. 4, Oct. 28

## **Flow Cytometry**

## **Program Description**

2.5 mL simulated whole blood - For lymphocyte phenotyping.

## **Program Information**

229 Flow Cytometry <

#### **Analytes**

► CD3 (T Cells)

► CD8 (T Cytotoxic)

► CD45 (Leukocytes)

► CD4 (T Helper)

► CD19 (B Cells)

► CD56 / CD16+56 (NK Cells)

► Analyte is not CAP accepted.

✓ Program is included in our A2LA scope of accreditation.

**Format** 

2 samples x 3 shipments

**Shipping Dates** 

Mar. 4, Jul. 8, Oct. 28

#### **HemoCue White Blood Cell Count**

### **Program Description**

2 mL simulated whole blood - For HemoCue WBC System.

## **Program Information**

209 HemoCue White Blood Cell Count ✓

#### **Analytes**

**WBC** 

✓ Program is included in our A2LA scope of accreditation.

**Format** 

5 samples x 3 shipments

**Shipping Dates** 

Mar. 4, Jul. 8, Oct. 28

## **Reticulocyte Count**

## **Program Description**

1 mL simulated whole blood - For manual (new methylene blue stain only) and automated reticulocyte techniques.

## **Program Information**

223 Reticulocyte Count \( \square\)

## **Analytes**

Reticulocyte Count

✓ Program is included in our A2LA scope of accreditation.

#### **Format**

2 samples x 3 shipments

**Shipping Dates** 

## Sedimentation Rate - A

## **Program Description**

5 mL simulated whole blood - For manual methods and most automated methods.

## **Program Information**

228 Sedimentation Rate - A

#### **Analytes**

Sedimentation Rate

✓ Program is included in our A2LA scope of accreditation.

#### **Format**

2 samples x 3 shipments

#### **Shipping Dates**

Mar. 4, Jul. 8, Oct. 28

#### Sedimentation Rate - B

## **Program Description**

6 mL simulated whole blood - For Polymedco Sedimat 15, 15 Plus.

#### **Program Information**

Sedimentation Rate - B < 201

## **Analytes**

Sedimentation Rate

**Format** 

2 samples x 3 shipments

#### **Shipping Dates**

Mar. 4, Jul. 8, Oct. 28

## Sedimentation Rate - C

#### **Program Description**

6 mL simulated whole blood - For HemaTechnologies ESR STAT Plus and ESR STAT 6.

## **Program Information**

202 Sedimentation Rate - C

#### **Analytes**

Sedimentation Rate

 $\checkmark$  Program is included in our A2LA scope of accreditation.

**Format** 

2 samples x 3 shipments

**Shipping Dates** 

<sup>✓</sup> Program is included in our A2LA scope of accreditation.

## Sedimentation Rate - D

## **Program Description**

4 mL simulated whole blood - For the Alcor i-SED and Alcor miniiSED.

## **Program Information**

203 Sedimentation Rate - D <

## **Analytes**

Sedimentation Rate

✓ Program is included in our A2LA scope of accreditation.

#### **Format**

2 samples x 3 shipments

#### **Shipping Dates**

Mar. 4, Jul. 8, Oct. 28

#### Sedimentation Rate - E

## **Program Description**

3 mL simulated whole blood - For Alifax ESR analyzers.

#### **Program Information**

280 Sedimentation Rate - E

## **Analytes**

**Sedimentation Rate** 

#### **Format**

3 samples x 3 shipments

#### **Shipping Dates**

Mar. 4, Jul. 8, Oct. 28

## Sickle Cell Screen

## **Program Description**

2.5 mL simulated whole blood - For screening kits and electrophoresis screening methods.

## **Program Information**

237 Sickle Cell Screen

### **Analytes**

Sickle Cell Screen

✓ Program is included in our A2LA scope of accreditation.

#### **Format**

2 samples x 3 shipments

#### **Shipping Dates**

# ANDROLOGY

ANDROLOGY	1st Event	3rd Event
Ship Dates	March 4	October 28
Replacement Deadline	March 12	November 5
PT Results Due Date	March 27	November 20
Verification Due Date	April 3	November 27
Evaluations Available Online	April 16	December 10



#### **ANDROLOGY**

## **Antisperm Antibody**

## **Program Description**

0.5 mL serum - Human serum for antisperm antibody.

## **Program Information**

154 Antisperm Antibody <

## **Analytes**

- ► Antisperm Antibody
- ► Analyte is not CAP accepted.

✓ Program is included in our A2LA scope of accreditation.

**Format** 

2 samples x 2 shipments

**Shipping Dates** 

Mar. 4, Oct. 28

## **Automated Post-Vasectomy Sperm Analysis**

## **Program Description**

1.0 mL stabilized sperm - Designed for automated sperm analyzers.

## **Program Information**

185 Automated Post-Vasectomy Sperm Analysis

## **Analytes**

Sperm Count

Sperm, presence/absence

**Format** 

2 samples x 2 shipments

**Shipping Dates** 

Mar. 4, Oct. 28

## **Automated Sperm Count**

## **Program Description**

1.0 mL stabilized sperm - Designed for automated sperm analyzers.

## **Program Information**

184 **Automated Sperm Count** 

## **Analytes**

- ► Sperm Count
- ► Analyte is not CAP accepted.

#### **Format**

2 samples x 2 shipments

**Shipping Dates** 

Mar. 4, Oct. 28

## Post-Vasectomy Motility (Virtual only)

#### **Program Description**

Web based video footage for the presence/absence of sperm and sperm motility. Please Note: Laboratories ordering only virtual programs must access paperwork and images online.

## **Program Information**

Post-Vasectomy Motility (Virtual only)

#### **Analytes**

► Sperm, presence/absence Sperm Motility, presence/absence

► Analyte is not CAP accepted.

**Format Shipping Dates** 

2 samples x 2 shipments Mar. 4, Oct. 28

## **Post-Vasectomy Sperm Analysis**

## **Program Description**

0.3 mL stabilized sperm - Designed for manual methods.

## **Program Information**

162 Post-Vasectomy Sperm Analysis ✓

## **Analytes**

Sperm Count Sperm, presence/absence

**Shipping Dates Format** 

2 samples x 2 shipments Mar. 4, Oct. 28

## **Sperm Count**

## **Program Description**

0.3 mL stabilized sperm - Designed for manual methods.

#### **Program Information**

Sperm Count \( \square\)

## **Analytes**

Sperm Count

✓ Program is included in our A2LA scope of accreditation.

**Shipping Dates Format** 

2 samples x 2 shipments Mar. 4, Oct. 28

<sup>✓</sup> Program is included in our A2LA scope of accreditation.

## **Sperm Morphology**

## **Program Description**

1 unstained semen smear and 1 virtual image (online only) for specific sperm morphology.

## **Program Information**

152 Sperm Morphology ✓

#### **Analytes**

Sperm Morphology

✓ Program is included in our A2LA scope of accreditation.

**Format** 

2 samples x 2 shipments

**Shipping Dates** 

Mar. 4, Oct. 28

## **Sperm Motility (Virtual only)**

#### **Program Description**

Web based video footage for sperm motility and progressive motility. Please Note: Laboratories ordering only virtual programs must access paperwork and images online.

## **Program Information**

161 Sperm Motility (Virtual only) ✓

## **Analytes**

Sperm Progressive Motility Sperm Motility

**Format Shipping Dates** 

2 samples x 2 shipments Mar. 4, Oct. 28

## **Sperm Viability**

## **Program Description**

Glass slides - Eosin-Nigrosin stained smears.

## **Program Information**

153 Sperm Viability <

## **Analytes**

Sperm Viability

✓ Program is included in our A2LA scope of accreditation.

#### **Format**

2 samples x 2 shipments

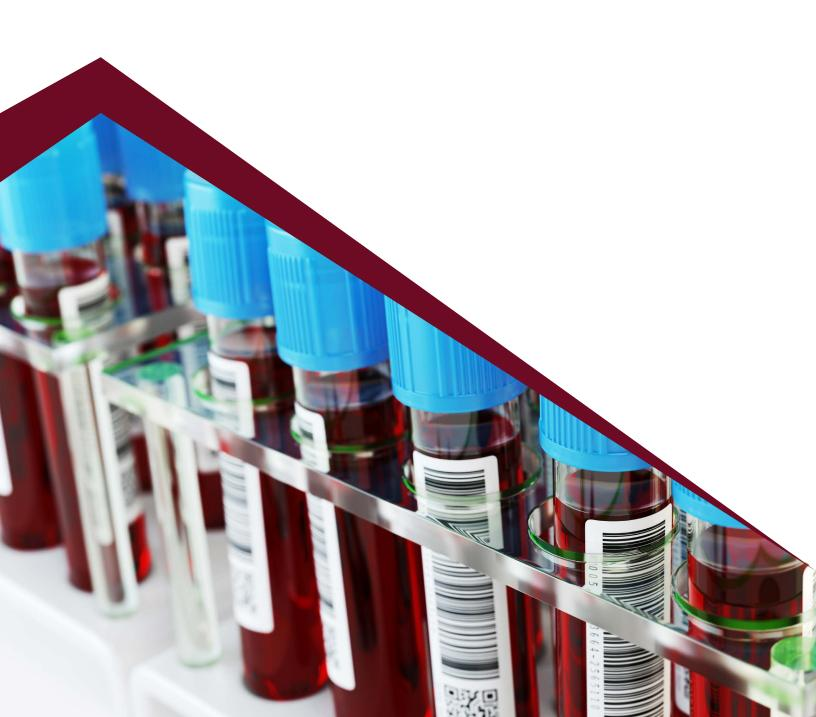
**Shipping Dates** 

Mar. 4, Oct. 28

<sup>✓</sup> Program is included in our A2LA scope of accreditation.

## COAGULATION

COAGULATION	1st Event	2nd Event	3rd Event
Ship Dates	March 4	July 8	October 28
Replacement Deadline	March 12	July 16	November 5
PT Results Due Date	March 27	July 31	November 20
Verification Due Date	April 3	August 7	November 27
Evaluations Available Online	April 16	August 20	December 10



#### COAGULATION

## **Activated Clotting Time (Hemochron/Helena)**

#### **Program Description**

3 mL lyophilized samples - For the Hemochron Response, 801, Helena Laboratories Actalyke, and Cascade POC.

## **Program Information**

- 211 Activated Clotting Time - 5 samples
- 916 Activated Clotting Time - 2 samples
- J16 Activated Clotting Time - Verification Program - 2 samples

## **Analytes**

**Activated Clotting Time** 

**Format** 

3 shipments

**Shipping Dates** 

Mar. 4, Jul. 8, Oct. 28

## **Activated Clotting Time (Medtronic)**

## **Program Description**

3 mL lyophilized samples - For the Medtronic ACT and HMS Plus.

## **Program Information**

- 212 Activated Clotting Time - 5 samples
- Activated Clotting Time 2 samples 917
- J17 Activated Clotting Time - Verification Program - 2 samples

#### **Analytes**

**Activated Clotting Time** 

**Format** 

3 shipments

**Shipping Dates** 

Mar. 4, Jul. 8, Oct. 28

## Coagulation

#### **Program Description**

1 mL lyophilized plasma - For plasma-based coagulation analyzers.

## **Program Information**

Coagulation ✓ 217

B17 Coagulation - Verification Program

## **Analytes**

**APTT Prothrombin Time INR** 

Fibrinogen

✓ Program is included in our A2LA scope of accreditation.

**Format Shipping Dates** 

5 samples x 3 shipments Mar. 4, Jul. 8, Oct. 28

## Coagulation, Supplemental

## **Program Description**

1 mL lyophilized plasma

## **Program Information**

281 Coagulation, Supplemental 282 Additional Sample Volume

283 Coagulation, Supplemental - add on to #217

## **Analytes**

Antithrombin III Activity Protein C Factor IX Activity Factor II Activity Factor X Activity Protein S Factor V Activity Factor XI Activity **Thrombin Time** 

Factor VII Activity **Factor XII Activity** von Willebrand Factor Activity Factor VIII Activity Plasminogen von Willebrand Factor Antigen

**Shipping Dates Format** 

5 samples x 3 shipments Mar. 4, Jul. 8, Oct. 28

## **D-dimer/FDP - Qualitative**

## **Program Description**

0.5 mL liquid - For qualitative D-dimer and FDP methods.

## **Program Information**

245 D-dimer/FDP - Qualitative \( \square\)

## **Analytes**

D-dimer Fibrin degradation products

✓ Program is included in our A2LA scope of accreditation. See A2LA link on our website for analyte exceptions.

**Format** 

Mar. 4, Jul. 8, Oct. 28 2 samples x 3 shipments

## **D-dimer - Quantitative**

#### **Program Description**

0.5 mL plasma - For quantitative D-dimer methods.

## **Program Information**

246 D-dimer - Quantitative \( \square

B46 D-dimer - Quantitative - Verification Program

#### **Analytes**

D-dimer

**Format Shipping Dates** 

2 samples x 3 shipments Mar. 4, Jul. 8, Oct. 28

## Hemochron Jr. ACT +

#### **Program Description**

0.7 mL lyophilized samples - For the Hemochron Jr., Signature +, Signature Elite, and IL Gem PCL. For use with ACT + Cuvette.

#### **Program Information**

248 Hemochron Jr. ACT +

B48 Hemochron Jr. ACT + - Verification Program

#### **Analytes**

**Activated Clotting Time** 

**Format Shipping Dates** 

Mar. 4, Jul. 8, Oct. 28 2 samples x 3 shipments



**Shipping Dates** 

<sup>✓</sup> Program is included in our A2LA scope of accreditation.

#### Hemochron Jr. ACT - LR

#### **Program Description**

0.7 mL lyophilized samples - For the Hemochron Jr., Signature, Signature +, Signature Elite, and IL Gem PCL. For use with ACT-LR cuvette.

## **Program Information**

247 Hemochron Jr. ACT - LR

B47 Hemochron Jr. ACT - LR - Verification Program

## **Analytes**

**Activated Clotting Time** 

Format Shipping Dates

2 samples x 3 shipments Mar. 4, Jul. 8, Oct. 28

#### **Hemochron Jr. Citrate APTT**

#### **Program Description**

0.7 mL lyophilized samples - For the Hemochron Jr. II, Signature, Signature +, Signature Elite. For use with Citrate cuvette.

#### **Program Information**

252 Hemochron Jr. Citrate APTT

#### **Analytes**

**APTT** 

Format Shipping Dates

5 samples x 3 shipments Mar. 4, Jul. 8, Oct. 28

#### Hemochron Jr. Citrate PT

#### **Program Description**

0.7 mL lyophilized samples - For the Hemochron Jr. Signature, Signature +, Signature Elite, IL Gem PCL, and Gem PCL Plus. For use with Citrate cuvette.

## **Program Information**

249 Hemochron Jr. Citrate PT

## **Analytes**

INR **Prothrombin Time** 

Format Shipping Dates

5 samples x 3 shipments Mar. 4, Jul. 8, Oct. 28

#### Hemochron Jr. PT

## **Program Description**

0.7 mL lyophilized samples - For the Hemochron Jr. Signature, Signature +, Signature Elite, IL Gem PCL, and Gem PCL Plus. For use with whole blood cuvette.

#### **Program Information**

250 Hemochron Jr. PT

#### **Analytes**

**INR Prothrombin Time** 

**Format Shipping Dates** 5 samples x 3 shipments Mar. 4, Jul. 8, Oct. 28

## **Heparin Assay**

## **Program Description**

1.0 mL lyophilized plasma - For testing Low Molecular Weight Heparin (LMWH) and Unfractionated Heparin (UFH) levels. Not CMS scored or reported to CAP.

## **Program Information**

278 Heparin Assay <

#### **Analytes**

Anti-Xa INR **Thrombin Time** 

**APTT Prothrombin Time** 

**Format Shipping Dates** 

2 samples x 3 shipments Mar. 4, Jul. 8, Oct. 28

## **i-STAT ACT**

## **Program Description**

1 mL lyophilized samples - For the i-STAT analyzer.

## **Program Information**

215 i-STAT ACT ✓

B15 i-STAT ACT - Verification Program

#### **Analytes**

**Activated Clotting Time** 

✓ Program is included in our A2LA scope of accreditation.

**Format Shipping Dates** 

2 samples x 3 shipments Mar. 4, Jul. 8, Oct. 28



<sup>✓</sup> Program is included in our A2LA scope of accreditation.

## **Platelet Function - Aspirin Test**

#### **Program Description**

Pellet - For aspirin-induced inhibition. Designed for use with the Accumetrics VerifyNow System.

## **Program Information**

255 Platelet Function - Aspirin Test ✓

#### **Analytes**

Aspirin induced inhibition

 $\checkmark$  Program is included in our A2LA scope of accreditation.

**Format** 

2 samples x 3 shipments

**Shipping Dates** 

Mar. 4, Jul. 8, Oct. 28

#### Platelet Function - PRUTest

## **Program Description**

Pellet - For P2Y12 inhibition (Plavix® and Effient®). Designed for use with Accumetrics VerifyNow System.

## **Program Information**

256 Platelet Function - PRUTest ✓

#### **Analytes**

P2Y12 inhibition

#### **Format**

2 samples x 3 shipments

**Shipping Dates** 

Mar. 4, Jul. 8, Oct. 28

## **POC Coagulation A**

## **Program Description**

Lyophilized plasma - Point of Care coagulation for CoaguChek XS (INR only), XS Plus, and XS Pro. #914 is not CMS scored or reported to CAP.

## **Program Information**

214 POC Coagulation A - 5 samples ✓

914 POC Coagulation A - 2 samples ✓

B14 POC Coagulation A - Verification Program - 5 samples

J14 POC Coagulation A - Verification Program - 2 samples

## **Analytes**

INR **Prothrombin Time** 

Format Shipping Dates
3 shipments Mar. 4, Jul. 8, Oct. 28

<sup>✓</sup> Program is included in our A2LA scope of accreditation.

 $<sup>\</sup>checkmark$  Program is included in our A2LA scope of accreditation.

## **POC Coagulation B**

## **Program Description**

1 mL lyophilized samples - Point of Care coagulation for i-STAT PCA, i-STAT I, and Coag-Sense (CoaguSense).

## **Program Information**

POC Coagulation B ✓ 216

B16 POC Coagulation B - Verification Program

## **Analytes**

**INR Prothrombin Time** 

**Shipping Dates Format** 

5 samples x 3 shipments Mar. 4, Jul. 8, Oct. 28

## **Thromboelastogram**

#### **Program Description**

1 mL lyophilized samples - For the Haemonetics TEG 5000, TEG 6s, and ROTEM delta analyzers.

## **Program Information**

244 Thromboelastogram ~

## **Analytes**

Thromboelastometry

✓ Program is included in our A2LA scope of accreditation.

**Format Shipping Dates** 

3 samples x 3 shipments Mar. 4, Jul. 8, Oct. 28



<sup>✓</sup> Program is included in our A2LA scope of accreditation.

# URINALYSIS, MICROSCOPY, & MISCELLANEOUS TESTS

URINALYSIS, MICROSCOPY - MISC	1st Event	2nd Event	3rd Event
Ship Dates	March 4	July 8	October 28
Replacement Deadline	March 12	July 16	November 5
PT Results Due Date	March 27	July 31	November 20
Verification Due Date	April 3	August 7	November 27
<b>Evaluations Available Online</b>	April 16	August 20	December 10



## URINALYSIS, MICROSCOPY, & MISCELLANEOUS TESTS

## **Automated Urine Microscopy - I**

## **Program Description**

12 mL simulated urine - Designed for Iris DxU series and Iris IQ®.

## **Program Information**

270 Automated Urine Microscopy - I <

## **Analytes**

Crystals **RBC WBC** 

Non-Squamous Epithelial Cells

✓ Program is included in our A2LA scope of accreditation.

**Shipping Dates Format** 

1 sample x 3 shipments Mar. 4, Jul. 8, Oct. 28

## **Automated Urine Microscopy - S**

## **Program Description**

12 mL simulated urine - Designed for Sysmex and the Arkray Aution AU-4050.

## **Program Information**

271 Automated Urine Microscopy - S <

## **Analytes**

Bacteria Crystals **RBC Epithelial Cells** WBC. Casts

**Shipping Dates Format** 

1 sample x 3 shipments Mar. 4, Jul. 8, Oct. 28

<sup>✓</sup> Program is included in our A2LA scope of accreditation.

#### **Fecal Lactoferrin**

## **Program Description**

0.5 mL simulated stool samples - For qualitative detection of fecal lactoferrin.

## **Program Information**

261 Fecal Lactoferrin

#### **Analytes**

Fecal Lactoferrin

 $\checkmark$  Program is included in our A2LA scope of accreditation.

**Format** 

2 samples x 3 shipments

**Shipping Dates** 

Mar. 4, Jul. 8, Oct. 28

#### **Fecal Occult Blood**

## **Program Description**

1.5 mL simulated stool samples - For guaiac or immunoassay methods. For competency, see Q22 - Fecal Occult Blood - Competency on page 130.

#### **Program Information**

284 Fecal Occult Blood

285 Fecal Occult Blood - add on option to #232 or 272

B84 Fecal Occult Blood - Verification Program

#### **Analytes**

Fecal Occult Blood

✓ Program is included in our A2LA scope of accreditation.

**Format** 

2 samples x 3 shipments

**Shipping Dates** 

Mar. 4, Jul. 8, Oct. 28

#### **Gastric Occult Blood**

## **Program Description**

2 mL simulated gastric samples - For gastric occult blood and pH.

## **Program Information**

239 Gastric Occult Blood ✓

B39 Gastric Occult Blood - Verification Program

#### **Analytes**

Gastric Occult Blood

рΗ

**Format** 

**Shipping Dates** 

2 samples x 3 shipments

 $<sup>\</sup>checkmark$  Program is included in our A2LA scope of accreditation.

## Microscopy Package

## **Program Description**

Images for microscopy. For KOH preparations of skin, hair, or nails, see #333 - KOH Preparation on page 91. This program includes two challenges for urine sediment and one challenge for all other analytes. #233 and #B33 are virtual programs and do not include printed photographs. To receive printed photographs, order #287 or #B87. Please Note: Laboratories ordering only virtual programs must access paperwork and images online. For Microscopy competency programs, see pages 128-135.

#### **Program Information**

- 233 Microscopy Package (Virtual only) ✓ 287 Microscopy Package (#233 + Photos) ✓
- B33 Microscopy Package (Virtual only) - Verification Program
- B87 Microscopy Package (#B33 + Photos) - Verification Program

#### **Analytes**

Fecal WBC Vaginal Wet Prep Pinworm Preparation

Fern Test Sperm, pos/neg (▶ post-vas) Vaginal Wet Prep (KOH)

Nasal Smear **Urine Sediment** 

✓ Program is included in our A2LA scope of accreditation. ► Analyte is not CAP accepted.

**Shipping Dates Format** 

3 shipments Mar. 4, Jul. 8, Oct. 28

## **Rapid Urease**

## **Program Description**

Simulated gastric biopsy samples - For use with CLOtest, PyloriTek, or similar methods.

## **Program Information**

260 Rapid Urease <

## **Analytes**

Urease

✓ Program is included in our A2LA scope of accreditation.

**Format Shipping Dates** 

3 samples x 2 shipments Feb. 5, Sep.16

## Trichomonas (Virtual only)

## **Program Description**

Web based video footage for the presence of *Trichomonas vaginalis*. Please Note: Laboratories ordering only virtual programs must access paperwork and images online.

## **Program Information**

263 Trichomonas (Virtual only)

#### **Analytes**

Trichomonas vaginalis

**Format Shipping Dates** 

1 sample x 3 shipments Mar. 4, Jul. 8, Oct. 28

## **Urinalysis & HCG**

## **Program Description**

10 mL urine - For dipstick analysis. HCG is intended for waived methods. For Iris dipsticks, see #272 - Urinalysis & HCG - I on page 67. For automated urine microscopy see #270 and #271 on page 63. For Fecal Occult Blood testing see #285 - Fecal Occult Blood - add on, on page 64. For competency, see Q21 Urinalysis & HCG - Competency on page 134.

## **Program Information**

232 Urinalysis & HCG ✓

B32 Urinalysis & HCG - Verification Program

## **Analytes**

Bilirubin **HCG** Protein

Bilirubin, confirmatory Ketones Protein, confirmatory Blood/Hemoglobin Leukocyte Esterase **Reducing Substance** Creatinine Nitrite Specific Gravity Glucose рΗ Urobilinogen

**Format Shipping Dates** 2 samples x 3 shipments Mar. 4, Jul. 8, Oct. 28

<sup>✓</sup> Program is included in our A2LA scope of accreditation.

## **Urinalysis & HCG - I**

## **Program Description**

10 mL urine - For Iris iChem, iVelocity, and vChem dipstick analysis. HCG is intended for waived methods. For automated urine microscopy see #270 and #271 on page 63. For Fecal Occult Blood testing see #285 - Fecal Occult Blood - add on, on page 64.

## **Program Information**

272 Urinalysis & HCG - I

## **Analytes**

**HCG** 

Bilirubin Ketones Protein, confirmatory Bilirubin, confirmatory Leukocyte Esterase **Reducing Substance** Blood/Hemoglobin Nitrite Specific Gravity Glucose рΗ Urobilinogen

Protein

**Shipping Dates** 2 samples x 3 shipments Mar. 4, Jul. 8, Oct. 28

## **Urine Crystals**

## **Program Description**

1.5 mL urine - For identification of urine crystals.

## **Program Information**

273 Urine Crystals ✓

## **Analytes**

**Urine Crystal Identification** 

**Format Shipping Dates** 2 samples x 2 shipments Mar. 4, Oct. 28



<sup>✓</sup> Program is included in our A2LA scope of accreditation.

<sup>✓</sup> Program is included in our A2LA scope of accreditation.

## **Urine Eosinophils**

## **Program Description**

One image for the presence or absence of urine eosinophils. #258 is a virtual program and does not include a printed photograph. To receive a printed photograph, order #289. Please Note: Laboratories ordering only virtual programs must access paperwork and images online.

#### **Program Information**

258 Urine Eosinophils (Virtual only) ✓ 289 Urine Eosinophils (#258 + Photo) ✓

#### **Analytes**

**Urine Eosinophils** 

✓ Program is included in our A2LA scope of accreditation.

**Format** 

1 photograph x 3 shipments

**Shipping Dates** 

Mar. 4, Jul. 8, Oct. 28

#### **Urine HCG - Qualitative**

## **Program Description**

1 mL simulated urine - For non-waived methods such as latex agglutination or FIA. Also may be ordered by laboratories that wish to test 5 samples for waived methods.

## **Program Information**

235 Urine HCG - Qualitative ✓

B35 Urine HCG - Qualitative - Verification Program

## **Analytes**

#### HCG

✓ Program is included in our A2LA scope of accreditation.

**Format** 

5 samples x 3 shipments

**Shipping Dates** 

Jan. 8, May 13, Aug. 19

## **Urine Sediment**

## **Program Description**

Two images for identification of formed elements in urine sediment. #234 is a virtual program and does not include printed photographs. To receive printed photographs, order #288. Please Note: Laboratories ordering only virtual programs must access paperwork and images online. For competency, see Q26 - Urine Sediment - Competency on page 135.

#### **Program Information**

234 Urine Sediment (Virtual only) ✓ 288 Urine Sediment (#234 + Photos) ✓

#### **Analytes**

Identification of formed elements

#### **Format**

2 photograph x 3 shipments

#### **Shipping Dates**

Mar. 4, Jul. 8, Oct. 28

## Waived & Microscopy Package

#### **Program Description**

For waived methods and commonly performed microscopy procedures. HemoCue users see #128/928 on page 23. True Metrix and True Metrix Pro users see #979 - POC Glucose B on page 28. For KOH preparations of skin, hair, or nails, see #333 on page 91. The numbers shown to the right indicate the number of challenges per test event.

## **Program Information**

251 Waived & Microscopy Package ✓

X51 Extra Results WBG - Waived Package - Verification Program - report results for up to 20 additional glucose meters

Waived & Microscopy Package - Verification Program - for all analytes listed below B51

## **Analytes**

Fecal Occult Blood (1) Hemoglobin (2) Vaginal Wet Prep-KOH (1) Group A Strep Antigen (2) Urinalysis (1) Whole Blood Glucose (2)

HCG (1) Urine Sediment (2) Vaginal Wet Prep (1) Hematocrit (2)

**Format Shipping Dates** 3 shipments Mar. 4, Jul. 8, Oct. 28



<sup>✓</sup> Program is included in our A2LA scope of accreditation.

Program is included in our A2LA scope of accreditation.

# **MICROBIOLOGY**

MICROBIOLOGY	1st Event	2nd Event	3rd Event
Ship Dates	February 5	June 3	September 16
Replacement Deadline	February 13	June 11	September 24
PT Results Due Date	February 28	June 26	October9
Verification Due Date	March 6	July 3	October 16
Evaluations Available Online	March 19	July 16	October 29

MYCOLOGY	1st Event	2nd Event	3rd Event
Ship Dates	January 8	May 13	August 19
Replacement Deadline	January 16	May 21	August 27
PT Results Due Date	February 28	June 26	October 9
Evaluations Available Online	March 19	July 16	October 29

MYCOBACTERIOLOGY	1st Event	2nd Event
Ship Dates	February 26	August 12
Replacement Deadline	March 5	August 20
PT Results Due Date	May 1	October 16
Evaluations Available Online	May 10	October 25





#### **BACTERIOLOGY**

#### Affirm VP

## **Program Description**

Swab - For the BD Affirm VP III. For other methods see #362 - Trichomonas on page 93.

## **Program Information**

Affirm VP < 324

## **Analytes**

Candida sp. Gardnerella vaginalis Trichomonas vaginalis

**Format Shipping Dates** Feb. 5, Jun. 3, Sep. 16 5 samples x 3 shipments

## **Basic Bacteriology Package**

## **Program Description**

For laboratories performing non-waived Group A Strep Antigen testing, Throat Cultures, and Urine Cultures. The numbers shown to the right of each analyte indicate the number of challenges per test event.

## **Program Information**

321 Basic Bacteriology Package <

#### **Analytes**

**Group A Strep Antigen (2) Throat Culture (2) Urine Culture (1)** 

Susceptibility Testing, Urine (1) **Urine Colony Count (1)** 

✓ Program is included in our A2LA scope of accreditation.

**Format Shipping Dates** 5 samples x 3 shipments Feb. 5, Jun. 3, Sep. 16

<sup>✓</sup> Program is included in our A2LA scope of accreditation.

# **Bacterial Vaginosis**

# **Program Description**

1 mL liquid - For OSOM BVBlue.

# **Program Information**

359 Bacterial Vaginosis <

### **Analytes**

Bacterial Vaginosis Screen

✓ Program is included in our A2LA scope of accreditation.

**Format** 

2 samples x 3 shipments

**Shipping Dates** 

Feb. 5, Jun. 3, Sep. 16

# **Blood Culture**

# **Program Description**

Pellet + 12 mL rehydration fluid - For aerobic and anaerobic blood cultures with educational susceptibility testing as indicated. Use as an add on to other Bacteriology programs - 2 shipments per year. For molecular multiplex methods, see #368 - Blood Pathogen Panel on page 100.

## **Program Information**

361 Blood Culture ✓

### **Analytes**

**Blood Culture** 

Susceptibility Testing (educational)

**Format** 

**Shipping Dates** 

2 samples x 2 shipments

Feb. 5, Sep. 16

# **Blood Culture Staph aureus (molecular)**

# **Program Description**

Pellet + 12 mL rehydration fluid - For molecular detection of Staphylococcus aureus. Use as add on to other Bacteriology programs.

### **Program Information**

355 Blood Culture Staph aureus (molecular)

### **Analytes**

**Format** 

Methicillin Resistant Staphylococcus aureus

Staphylococcus aureus

2 samples x 3 shipments

**Shipping Dates** 

 $<sup>\</sup>checkmark$  Program is included in our A2LA scope of accreditation. See A2LA link on our website for analyte exceptions.

# Bordetella pertussis/parapertussis (molecular)

### **Program Description**

1 mL liquid - For molecular methods for Bordetella pertussis and Bordetella parapertussis. Use as an add on to other Bacteriology programs.

### **Program Information**

Bordetella pertussis/parapertussis (molecular) ✓

### **Analytes**

Bordetella parapertussis

Bordetella pertussis

**Format** 

**Shipping Dates** 

2 samples x 3 shipments

Feb. 5, Jun. 3, Sep. 16

# C. difficile Toxin/Antigen

# **Program Description**

1 mL liquid - For *C. difficile* toxin / antigen test kits and molecular methods.

# **Program Information**

350 C. difficile Toxin/Antigen - 5 samples ✓

347 C. difficile Toxin/Antigen - Add on - 2 samples ✓

C47 C. difficile Toxin/Antigen - Verification Program - 2 samples

### **Analytes**

C. difficile Antigen

C. difficile Toxin

**Format** 

**Shipping Dates** 

3 shipments

<sup>✓</sup> Program is included in our A2LA scope of accreditation.

<sup>✓</sup> Program is included in our A2LA scope of accreditation.

# **Campylobacter**

# **Program Description**

Inocu-Swab II - For detection of Campylobacter sp. using antigen or culture methods. Use as an add on to other Bacteriology programs.

# **Program Information**

Campylobacter ✓

### **Analytes**

Campylobacter sp.

✓ Program is included in our A2LA scope of accreditation.

**Format Shipping Dates** 

2 samples x 3 shipments Feb. 5, Jun. 3, Sep. 16

# **Carbapenem-resistant Organisms**

# **Program Description**

Swab - For detection of carbapenem resistant organisms (CRO) using molecular methods.

# **Program Information**

380 Carbapenem-resistant Organisms

### **Analytes**

IMP NDM VIM

**KPC** OXA

**Format Shipping Dates** 

Feb. 5, Jun. 3, Sep. 16 2 samples x 3 shipments



# Chlamydia/GC (molecular)

# **Program Description**

1 mL liquid - For nucleic acid probe or amplification methods.

# **Program Information**

311 Chlamydia/GC (molecular) ✓

### **Analytes**

**Chlamydia trachomatis** 

Neisseria gonorrhoeae

**Format** 

5 samples x 3 shipments

**Shipping Dates** 

Feb. 5, Jun. 3, Sep. 16

# **Chlamydia Antigen**

### **Program Description**

1 mL liquid - For *Chlamydia* antigen detection kits.

# **Program Information**

316 Chlamydia Antigen - 5 samples ✓

930 Chlamydia Antigen - Add on - 2 samples ✓

### **Analytes**

### Chlamydia Antigen

✓ Program is included in our A2LA scope of accreditation.

**Format** 

3 shipments

**Shipping Dates** 

 $<sup>\</sup>checkmark$  Program is included in our A2LA scope of accreditation.

# **Comprehensive Bacteriology**

### **Program Description**

For laboratories performing a variety of bacteriology procedures. The numbers to the right of each analyte indicate the total number of challenges sent per year. For molecular methods for Group A Strep see #364/964 - Strep Pharyngeal (molecular) on page 85.

### **Program Information**

328 Comprehensive Bacteriology

### **Analytes**

Blood Culture (w/educ. susceptibility) (1) Campylobacter Antigen (2)

CSF Culture (w/educ. susceptibility) (1)

Ear/Eye Culture (1)

Educational Culture & Susc. (3)

**GC/Group B Strep Culture (2)** 

Gram Stain (15)

**Group A Strep Antigen (3)** 

Sputum Culture (2)

Stool Culture (2)

Susceptibility Testing, Urine (3)

**Throat Culture (1) Urine Culture (3)** 

**Urine Colony Count (3)** 

Wound Culture (aerobic & anaerobic) (2)

3 shipments

**Shipping Dates** 

Feb. 5, Jun. 3, Sep. 16

# **CSF Bacterial Antigen (latex)**

# **Program Description**

1 mL lyophilized samples - For rapid antigen detection of Group B Streptococcus; Haemophilus influenzae type b; Streptococcus pneumoniae; and Neisseria meningitidis group A, C, Y, W135, or N. meningitidis group B / E. coli K1 from latex agglutination kit tests. Use as an add on to other Bacteriology programs - 2 shipments per year.

# **Program Information**

318 CSF Bacterial Antigen (latex)

# **Analytes**

**Bacterial Antigen Detection (CSF)** 

**Format** 

2 samples x 2 shipments

**Shipping Dates** 

Feb. 5, Sep. 16



YProgram is included in our A2LA scope of accreditation. See A2LA link on our website for analyte exceptions.

# **Extended Bacteriology - Educational**

# **Program Description**

Inocu-Swab II - Educational culture and susceptibility challenges for laboratories performing complete bacterial identification and susceptibility testing.

### **Program Information**

Extended Bacteriology - Educational

### **Analytes**

**Bacterial Identification** Susceptibility Testing

**Format Shipping Dates** 3 samples x 3 shipments Feb. 5, Jun. 3, Sep. 16

### **Gram Stain**

# **Program Description**

Fixed unstained glass slides for Gram stain and morphology. #330 does not include result reporting and is only for use as an add on to #320 - Gram Stain or #328 - Comprehensive Bacteriology.

# **Program Information**

Gram Stain ✓ 320

330 Additional Gram Stain Slides

# **Analytes**

**Gram Stain** Gram Stain Morphology

**Format Shipping Dates** Feb. 5, Jun. 3, Sep. 16 5 samples x 3 shipments

<sup>✓</sup> Program is included in our A2LA scope of accreditation.

# **Gram Stain - Direct Smears (Virtual only)**

# **Program Description**

Virtual images of Gram stained direct smears from various sources such as blood, sputum, CSF, and wound. Not CMS scored or reported to CAP. Please Note: Laboratories ordering only virtual programs must access paperwork and images online. For competency, see Q35 Gram Stain - Competency on page 131

### **Program Information**

329 Gram Stain - Direct Smears (Virtual only) ✓

### **Analytes**

**Gram Stain** Sputum Quality Stain Quality Leukocytes

**Format Shipping Dates** 2 samples x 3 shipments Feb. 5, Jun. 3, Sep. 16

# **Gram Stain - Vaginitis (Virtual only)**

# **Program Description**

Virtual images of Gram stained vaginal smears for the detection of bacterial vaginosis. Not CMS scored or reported to CAP. Please Note: Laboratories ordering only virtual programs must access paperwork and images online.

# **Program Information**

319 Gram Stain - Vaginitis (Virtual only) ✓

### **Analytes**

Bacterial Vaginosis (Gram stain) **Nugent Score** 

**Format Shipping Dates** Feb. 5, Sep. 16 3 samples x 2 shipments



<sup>✓</sup> Program is included in our A2LA scope of accreditation.

<sup>✓</sup> Program is included in our A2LA scope of accreditation.

# **Group A Strep Antigen**

# **Program Description**

Swab - For rapid Group A Strep antigen detection kits. For molecular methods see #364/964 - Strep Pharyngeal (molecular) on page 85. For competency, see Q32 - Group A Strep Antigen - Competency on page 131.

# **Program Information**

- Group A Strep Antigen 5 samples ✓
- 913 Group A Strep Antigen - Add on option or waived methods - 3 samples ✓
- 912 Group A Strep Antigen - Add on option or waived methods - 2 samples
- J12 Group A Strep Antigen - Verification Program - 2 samples

### **Analytes**

### **Group A Strep Antigen**

 $\checkmark$  Program is included in our A2LA scope of accreditation.

**Format** 

**Shipping Dates** 

3 shipments

Feb. 5, Jun. 3, Sep. 16

# **Group B Strep (molecular)**

# **Program Description**

Swab - For molecular methods for Group B Strep.

# **Program Information**

365 Group B Strep (molecular) - 5 samples ✓

965 Group B Strep (molecular) - Add on - 2 samples ✓

### **Analytes**

### **Group B Strep**

 $\checkmark$  Program is included in our A2LA scope of accreditation.

**Format** 

**Shipping Dates** 

3 shipments Feb. 5, Jun. 3, Sep. 16

# **GC/Group B Strep Culture**

# **Program Description**

Inocu-Swab II - Culture for N. gonorrhoeae and Group B Strep. For molecular methods see #365/965 - Group B Strep (molecular) on page 80.

# **Program Information**

GC/Group B Strep Culture - 5 samples ✓

929 GC/Group B Strep Culture - Add on - 2 samples ✓

# **Analytes**

### **Group B Strep Culture**

### N. gonorrhoeae Culture

✓ Program is included in our A2LA scope of accreditation.

**Format** 

3 shipments

**Shipping Dates** 

Feb. 5, Jun. 3, Sep. 16

# H. pylori Antigen, Stool

# **Program Description**

0.5 mL fecal suspension - For detection of H. pylori antigen. Use as an add on to other Bacteriology programs -2 shipments per year.

# **Program Information**

351 H. pylori Antigen, Stool

# **Analytes**

### Helicobacter pylori Antigen

✓ Program is included in our A2LA scope of accreditation.

**Format** 

2 samples x 2 shipments

**Shipping Dates** 

Feb. 5, Sep. 16



All analytes in bold type are regulated for proficiency testing by CMS. Laboratories enrolling in programs to satisfy CMS requirements for PT are responsible for ensuring they are testing five samples, three times per year.

# Legionella Antigen

# **Program Description**

0.5 mL liquid - For Legionella antigen detection methods in urine. Use as an add on to other Bacteriology programs..

# **Program Information**

340 Legionella Antigen ✓

### **Analytes**

### Legionella Antigen

 $\checkmark$  Program is included in our A2LA scope of accreditation.

**Format** 

2 samples x 3 shipments

**Shipping Dates** 

Feb. 5, Jun. 3, Sep. 16

# **MRSA Culture**

# **Program Description**

Swab - For laboratories using culture methods for MRSA. Use as an add on to other Bacteriology programs. For molecular methods see #366 - MRSA/Staph aureus (molecular) on page 83.

# **Program Information**

356 MRSA Culture \( \square\)

# **Analytes**

### Methicillin Resistant Staphylococcus aureus

✓ Program is included in our A2LA scope of accreditation.

**Format** 

2 samples x 3 shipments

**Shipping Dates** 

# MICROBIOLOGY

# MRSA / Staph aureus (molecular)

# **Program Description**

Swab - For molecular detection of MRSA and *Staphylococcus aureus*. Use as an add on to other Bacteriology programs.

# **Program Information**

366 MRSA/Staph aureus (molecular) ✓

### **Analytes**

Methicillin Resistant Staphylococcus aureus Staphylococcus aureus

✓ Program is included in our A2LA scope of accreditation.

**Format Shipping Dates** 

Feb. 5, Jun. 3, Sep. 16 2 samples x 3 shipments

# Mycoplasma genitalium (molecular)

# **Program Description**

1 mL liquid - For detection of Mycoplasma genitalium using molecular methods. Use as an add on to other Bacteriology programs.

# **Program Information**

384 Mycoplasma genitalium (molecular)

# **Analytes**

Mycoplasma genitalium

**Format Shipping Dates** 

2 samples x 3 shipments Feb. 5, Jun. 3, Sep. 16

# Mycoplasma pneumoniae (molecular)

# **Program Description**

1 mL liquid - For detection of Mycoplasma pneumoniae using molecular methods. Use as an add on to other Bacteriology programs.

# **Program Information**

Mycoplasma pneumoniae (molecular) ✓

### **Analytes**

### Mycoplasma pneumoniae

✓ Program is included in our A2LA scope of accreditation.

**Format** 

2 samples x 3 shipments

**Shipping Dates** 

Feb. 5, Jun. 3, Sep. 16

# S. pneumoniae Antigen

# **Program Description**

0.5 mL liquid - For *S. pneumoniae* antigen detection methods in urine. Use as an add on to other Bacteriology programs.

# **Program Information**

S. pneumoniae Antigen 🗸 341

### **Analytes**

### S. pneumoniae Antigen

**Format** 

2 samples x 3 shipments

**Shipping Dates** 

 $<sup>\</sup>checkmark$  Program is included in our A2LA scope of accreditation.

# **Shiga Toxin**

# **Program Description**

1 mL liquid - For detection of Shiga Toxins 1 and 2 using rapid kits.

# **Program Information**

343 Shiga Toxin ✓

# **Analytes**

Shiga Toxin 1 Shiga Toxin 1 and/or 2 Shiga Toxin 2

**Format Shipping Dates** 

Feb. 5, Sep. 16 2 samples x 2 shipments

# Strep Pharyngeal (molecular)

# **Program Description**

Swab - For detection of Group A and Group C/G Strep by molecular methods.

### **Program Information**

364 Strep Pharyngeal (molecular) - 5 samples <

964 Strep Pharyngeal (molecular) - Add on - 2 samples ✓

C64 Strep Pharyngeal (molecular) - Verification Program - 2 samples

### **Analytes**

**Group A Strep Group C/G Strep** 

✓ Program is included in our A2LA scope of accreditation.

**Shipping Dates Format** 

3 shipments Feb. 5, Jun. 3, Sep. 16



<sup>✓</sup> Program is included in our A2LA scope of accreditation.

### **Throat Culture**

# **Program Description**

Inocu-Swab II - For laboratories performing cultures for Group A Strep. For molecular methods see #364/964 - Strep Pharyngeal (molecular) on page 85.

# **Program Information**

Throat Culture - 5 samples ✓

953 Throat Culture - Add on - 3 samples \( \square\)

952 Throat Culture - Add on - 2 samples ✓

### **Analytes**

### **Throat Culture**

✓ Program is included in our A2LA scope of accreditation.

**Format** 

3 shipments

**Shipping Dates** 

Feb. 5, Jun. 3, Sep. 16

# **Urine Culture**

# **Program Description**

Quantitated pellet and dilution fluid - For culture (including screening tubes, paddles, and agar plates) for bacterial colony count and/or ID. Antimicrobial susceptibility testing can be performed on one sample per test event.

# **Program Information**

314 Urine Culture - 5 samples ✓

924 Urine Culture - Add on - 2 samples ✓

# **Analytes**

**Susceptibility Testing Urine Culture Urine Colony Count** 

✓ Program is included in our A2LA scope of accreditation.

**Format Shipping Dates** 

Feb. 5, Jun. 3, Sep. 16 3 shipments

# **VRE Culture**

# **Program Description**

Swab - For culture methods for VRE. Use as an add on to other Bacteriology programs. For molecular methods see #367 -VRE (molecular) on page 87.

### **Program Information**

VRE Culture ✓ 357

### **Analytes**

### Vancomycin Resistant Enterococci

✓ Program is included in our A2LA scope of accreditation.

**Format** 

2 samples x 3 shipments

**Shipping Dates** 

Feb. 5, Jun. 3, Sep. 16

# **VRE** (molecular)

# **Program Description**

Swab - For molecular methods for VRE. Use as an add on to other Bacteriology programs.

# **Program Information**

VRE (molecular) ✓ 367

# **Analytes**

### Vancomycin Resistant Enterococci

✓ Program is included in our A2LA scope of accreditation.

**Format** 

2 samples x 3 shipments

**Shipping Dates** 



### **MYCOBACTERIOLOGY**

### **Acid Fast Smears**

# **Program Description**

Fixed unstained glass slides - Shipped two times per year as allowed by CMS.

### **Program Information**

335 Acid Fast Smears ✓

### **Analytes**

### **Acid Fast Bacilli Smears**

✓ Program is included in our A2LA scope of accreditation.

Format

5 samples x 2 shipments Feb. 26, Aug. 12

**Shipping Dates** 

# M. tuberculosis (molecular)

### **Program Description**

1 mL liquid - For detection of *M. tuberculosis* and rifampin resistance using molecular methods.

### **Program Information**

372 M. tuberculosis (molecular) ✓

### **Analytes**

M. tuberculosis detection Rifampin resistance screen

Format Shipping Dates 5 samples x 2 shipments Feb. 26, Aug. 12

# **Mycobacteriology Culture**

# **Program Description**

Liquid samples and lyophilized samples - For culture and identification of mycobacteria. Antimycobacterial susceptibility testing can be performed on one sample per test event. Shipped two times per year as allowed by CMS.

# **Program Information**

344 Mycobacteriology Culture 🗸

### **Analytes**

Antimycobacterial Susceptibility Testing Mycobacteriology Identification

Format Shipping Dates 5 samples x 2 shipments Feb. 26, Aug. 12

<sup>✓</sup> Program is included in our A2LA scope of accreditation.

<sup>✓</sup> Program is included in our A2LA scope of accreditation.

# MICROBIOLOGY

### **MYCOLOGY**

# Candida auris

**NEW** 

# **Program Description**

Swab - For culture and/or molecular detection of Candida auris. Use as an add on to other Mycology programs. Results for molecular methods are not scored for CMS.

# **Program Information**

393 Candida auris

### **Analytes**

Candida auris

**Format** 

2 samples x 2 shipments

**Shipping Dates** 

Feb. 5, Sep. 16

### **Candida Culture**

# **Program Description**

Inocu-Swab II - For Candida culture.

# **Program Information**

Candida Culture 🗸 317

### **Analytes**

### Candida Culture

✓ Program is included in our A2LA scope of accreditation.

### **Format**

5 samples x 3 shipments

**Shipping Dates** 



# **Cryptococcal Antigen**

# **Program Description**

1 mL liquid - For Cryptococcal antigen detection.

# **Program Information**

345 Cryptococcal Antigen

### **Analytes**

Cryptococcal Antigen

✓ Program is included in our A2LA scope of accreditation.

### **Format**

5 samples x 3 shipments

### **Shipping Dates**

Feb. 5, Jun. 3, Sep. 16

# **Dermatophyte Culture**

# **Program Description**

Inocu-Swab II - For culture methods for dermatophytes.

# **Program Information**

332 Dermatophyte Culture 🗸

### **Analytes**

### **Dermatophyte Culture**

✓ Program is included in our A2LA scope of accreditation.

### **Format**

5 samples x 3 shipments

### **Shipping Dates**

Jan. 8, May 13, Aug. 19

# **India Ink**

# **Program Description**

1 mL liquid - For presence or absence of encapsulated yeast using India ink methods.

# **Program Information**

339 India Ink ✓

### **Analytes**

India Ink

 $\checkmark$  Program is included in our A2LA scope of accreditation.

**Format** 

2 samples x 3 shipments

**Shipping Dates** 

# **KOH Preparation**

# **Program Description**

Glass slide prepared to represent a KOH examination of skin, nail or hair.

# **Program Information**

333 KOH Preparation ✓

### **Analytes**

**KOH Preparation** 

✓ Program is included in our A2LA scope of accreditation.

### **Format**

2 samples x 3 shipments

### **Shipping Dates**

Feb. 5, Jun. 3, Sep. 16

# **Mycology and Aerobic Actinomycetes**

# **Program Description**

Inocu-Swab II - For culture and identification of yeasts, molds, and aerobic actinomycetes.

# **Program Information**

331 Mycology and Aerobic Actinomycetes ✓

# **Analytes**

► Antifungal Susceptibility Testing **Mycology Culture** 

► Analyte is not CAP accepted. ✓ Program is included in our A2LA scope of accreditation. See A2LA link on our website for analyte exceptions.

**Format Shipping Dates** 

5 samples x 3 shipments Jan. 8, May 13, Aug. 19



### **PARASITOLOGY**

### **Blood Parasites**

# **Program Description**

Two virtual blood smears plus three Giemsa-stained thick and/or thin blood smears for the identification of blood parasites.

### **Program Information**

Blood Parasites < 336

# **Analytes**

**Blood Parasite Identification** 

% Parasitemia

**Format Shipping Dates** 

5 samples x 3 shipments Feb. 5, Jun. 3, Sep. 16

# Giardia & Cryptosporidium Antigens

### **Program Description**

1 mL liquid - For EIA & DFA test methods.

# **Program Information**

342 Giardia & Cryptosporidium Antigens - 5 samples ✓

932 Giardia & Cryptosporidium Antigens - Add on - 2 samples ✓

### **Analytes**

Cryptosporidium Antigen

Giardia Antigen

**Format** 

**Shipping Dates** 

3 shipments

Feb. 5, Jun. 3, Sep. 16

All analytes in bold type are regulated for proficiency testing by CMS. Laboratories enrolling in programs to satisfy CMS requirements for PT are responsible for ensuring they are testing five samples, three times per year.

 $<sup>\</sup>checkmark Program is included in our A2LA scope of accreditation. See A2LA link on our website for analyte exceptions.$ 

<sup>✓</sup> Program is included in our A2LA scope of accreditation.

# **Parasitology**

# **Program Description**

Photographs, formalin concentrates for direct examination and modified acid fast stain, and a zinc-based PVA slide. For labs performing a variety of parasitology tests. The numbers shown to the right of each analyte indicate the number of challenges per test event. For Cryptosporidium antigen see #342/932 - Giardia & Cryptosporidium Antigens on page 92. For Blood Parasites see #336 on page 92.

### **Program Information**

334 Parasitology <

### **Analytes**

**Blood Smear Photo (1)** PVA Slide (1) **Stool Prep Photo (1)** 

Formalin Concentrates (2)

**Format Shipping Dates** 

5 samples x 3 shipments Feb. 5, Jun. 3, Sep. 16

# **Rapid Malaria**

### **Program Description**

0.5 mL stabilized whole blood - For rapid malaria detection. Compatible with methods that detect *Plasmodium falciparum* specific histidine-rich protein 2 (HRP2).

# **Program Information**

382 Rapid Malaria

### **Analytes**

Rapid malaria detection

**Format Shipping Dates** 3 samples x 2 shipments Feb. 5, Sep. 16

### **Trichomonas**

# **Program Description**

2 mL liquid - For molecular methods and Sekisui OSOM Rapid Trichomonas test. For laboratories using the BD Affirm VP III see #324 - Affirm VP on page 72.

# **Program Information**

362 Trichomonas <

# **Analytes**

Trichomonas vaginalis

✓ Program is included in our A2LA scope of accreditation.

**Format Shipping Dates** 

5 samples x 3 shipments Feb. 5, Jun. 3, Sep. 16



<sup>✓</sup> Program is included in our A2LA scope of accreditation.

### **VIROLOGY**

### **HBV Viral Load**

# **Program Description**

1.5 mL plasma - For molecular quantification of HBV DNA.

### **Program Information**

442 HBV Viral Load

# **Analytes**

- ► HBV Viral Load
- ► Analyte is not CAP accepted.

**Format** 

2 samples x 3 shipments

**Shipping Dates** 

Feb. 5, Jun. 3, Sep. 16

# **HCV Viral Load**

### **Program Description**

1.5 mL plasma - For molecular detection and quantification of HCV. #439 is not scored for CMS or CAP.

### **Program Information**

439 HCV Viral Load

### **Analytes**

HCV, qualitative HCV genotyping ► HCV viral load

► Analyte is not CAP accepted.

Format Shipping Dates

2 samples x 3 shipments Feb. 5, Jun. 3, Sep. 16

### **HIV Viral Load**

# **Program Description**

1.5 mL plasma - For molecular quantification of HIV-1 RNA Viral Load.

# **Program Information**

440 HIV Viral Load

### **Analytes**

- ► HIV-1 RNA Viral Load
- ► Analyte is not CAP accepted.

Format Shipping Dates
2 samples x 3 shipments Feb. 5, Jun. 3, Sep. 16

# HPV (molecular) - 5

# **Program Description**

1 mL liquid - For detection of high risk HPV using molecular methods.

# **Program Information**

375 HPV (molecular) - 5 samples <

# **Analytes**

**HPV** HPV genotyping (16, 18, & 18/45)

Format Shipping Dates

5 samples x 3 shipments Feb. 5, Jun. 3, Sep. 16

# HPV (molecular) - 2

# **Program Description**

1 mL liquid - For detection of high risk HPV using molecular methods. Use as an add on to other Virology programs - 2 shipments per year.

### **Program Information**

975 HPV (molecular) - 2 samples ✓

# **Analytes**

**HPV** HPV genotyping (16, 18, & 18/45)

Format Shipping Dates

2 samples x 2 shipments Feb. 5, Sep. 16

# **HSV 1 & 2 (molecular)**

# **Program Description**

1 mL liquid - For detection of HSV 1 and 2 using molecular methods.

# **Program Information**

373 HSV 1 & 2 (molecular) ✓

# **Analytes**

Herpes Simplex Virus Type 1 Herpes Simplex Virus Type 2

 $\checkmark$  Program is included in our A2LA scope of accreditation.

Format Shipping Dates

5 samples x 3 shipments Feb. 5, Jun. 3, Sep. 16

All analytes in bold type are regulated for proficiency testing by CMS. Laboratories enrolling in programs to satisfy CMS requirements for PT are responsible for ensuring they are testing five samples, three times per year.



<sup>✓</sup> Program is included in our A2LA scope of accreditation.

<sup>✓</sup> Program is included in our A2LA scope of accreditation.

# Molecular Virology

# **Program Description**

 $1\,\text{mL liquid -} For \ detection \ of \ Cytomegalovirus \ (CMV), Enterovirus, Human \ Metapneumovirus \ (hMPV), and \ Varicella-zoster$ virus (VZV) using molecular methods. Use as an add-on option - 2 challenges per analyte.

### **Program Information**

381 Molecular Virology

### **Analytes**

Cytomegalovirus Varicella-zoster virus **Human Metapneumovirus** 

**Enterovirus** 

**Format Shipping Dates** 

4 samples x 3 shipments Feb. 5, Jun. 3, Sep. 16

### **Norovirus**

# **Program Description**

1 mL liquid - For detection of Norovirus using molecular methods. Use as an add on to other Virology programs - 2 shipments per year.

# **Program Information**

379 Norovirus

# **Analytes**

**Norovirus** 

**Format Shipping Dates** 

2 samples x 2 shipments Feb. 5, Sep. 16

All analytes in bold type are regulated for proficiency testing by CMS. Laboratories enrolling in programs to satisfy CMS requirements for PT are responsible for ensuring they are testing five samples, three times per year.

# Respiratory Virology SARS/Flu/RSV (molecular)

# **Program Description**

1 mL liquid - For molecular detection of SARS-CoV-2, Influenza A, Influenza B and RSV. For Abbott ID NOW users, see #322 -Virology Package - 5 on page 99 and #394 - SARS-CoV-2 (molecular) - 5 on page 98.

# **Program Information**

388 Respiratory Virology SARS/Flu/RSV (molecular)

C88 Respiratory Virology SARS/Flu/RSV (molecular) - Verification Program

# **Analytes**

Influenza A **RSV** SARS-CoV-2

Influenza B

**Format Shipping Dates** 

5 samples x 3 shipments Feb. 5, Jun. 3, Sep. 16

### **Rotavirus**

# **Program Description**

1 mL liquid - For detection of Rotavirus antigen.

# **Program Information**

348 Rotavirus - 5 samples ✓

349 Rotavirus - Add on - 3 samples ✓

### **Analytes**

### **Rotavirus Antigen**

✓ Program is included in our A2LA scope of accreditation.

**Shipping Dates Format** 

3 shipments Feb. 5, Jun. 3, Sep. 16



# **ENHANCED**

# **SARS-CoV-2 Antigen**

# **Program Description**

Swab - For detection of SARS-CoV-2 antigen.

# **Program Information**

387 SARS-CoV-2 Antigen - 5 samples NEW

987 SARS-CoV-2 Antigen - Add on - 2 samples

C87 SARS-CoV-2 Antigen - Verification Program - 2 samples

# **Analytes**

SARS-CoV-2

**Format** 

3 shipments

**Shipping Dates** 

Feb. 5, Jun. 3, Sep. 16

# **SARS-CoV-2 (molecular)**

**NEW** 

# **Program Description**

Swab - For detection of SARS-CoV-2 (COVID-19) by molecular methods. Contains the whole genome and includes variants of concern.

# **Program Information**

394 SARS-CoV-2 (molecular) - 5 samples

994 SARS-CoV-2 (molecular) - Add on - 2 samples

C94 SARS-CoV-2 (molecular) - Verification Program - 2 samples

### **Analytes**

SARS-CoV-2

**Format** 

3 shipments

**Shipping Dates** 

# Virology Package

# **Program Description**

1 mL liquid - For Influenza A and/or B, RSV, and Adenovirus. Compatible with antigen detection kits and molecular methods. For competency, see Q31 Influenza A&B - Competency on page 132 and Q33 RSV - Competency on page 133.

### **Program Information**

- 322 Virology Package - 5 samples ✓
- 942 Virology Package - Add on - 2 samples ✓
- C22 Virology Package - Verification Program - 5 samples

### **Analytes**

Adenovirus	Influenza A or B	RSV
------------	------------------	-----

<sup>✓</sup> Program is included in our A2LA scope of accreditation.

**Shipping Dates Format** 

3 shipments Feb. 5, Jun. 3, Sep. 16

# Virology Package - waived

# **Program Description**

1 mL liquid - For waived Influenza A and/or B, RSV, and Adenovirus. Compatible with antigen detection kits and molecular methods.


# **Program Information**

- 933 Virology Package - waived methods ✓
- J33 Virology Package - waived methods - Verification Program

# **Analytes**

Adenovirus Influenza A or B **RSV** 

**Format Shipping Dates** Feb. 5, Sep. 16 2 samples x 2 shipments



<sup>✓</sup> Program is included in our A2LA scope of accreditation.

### **MOLECULAR MULTIPLEX PROGRAMS**

For molecular testing of direct specimens, CMS considers bacteriology, virology, and yeast in blood cultures to be regulated tests. If the only regulated bacteriology, virology or mycology testing you perform is using a multiplex analyzer, you are required to participate in five challenges, three times a year for compliance with CLIA. Technical Support is available at 800-333-0958.

# **Blood Pathogen Panel**

# **Program Description**

1 mL liquid - For molecular multiplex panels. A list of targets available for reporting appears on page 104.

# **Program Information**

368 Blood Pathogen Panel \( \square

### **Analytes**

**Identification of Bacteria Identification of Yeasts** Resistance Genes

**Format Shipping Dates** Feb. 5, Jun. 3, Sep. 16

5 samples x 3 shipments

### **GI Panel**

# **Program Description**

1 mL liquid - For molecular multiplex panels. A list of targets available for reporting appears on page 104.

# **Program Information**

369 GI Panel ✓

# **Analytes**

**Identification of Bacteria Identification of Parasites Identification of Viruses** 

**Identification of Bacterial Toxins** 

**Format Shipping Dates** 5 samples x 3 shipments Feb. 5, Jun. 3, Sep. 16

All analytes in bold type are regulated for proficiency testing by CMS. Laboratories enrolling in programs to satisfy CMS requirements for PT are responsible for ensuring they are testing five samples, three times per year.

<sup>✓</sup> Program is included in our A2LA scope of accreditation.

<sup>✓</sup> Program is included in our A2LA scope of accreditation.

# Program Description 1 mL liquid - For molecular multip

1 mL liquid - For molecular multiplex panels. Use as an add on to other Bacteriology programs. A list of targets available for reporting appears on page 104.

# **Program Information**

390 Joint/Wound Infection Panel

### **Analytes**

 Identification of Bacteria
 Identification of Yeasts
 Resistance Genes

Format Shipping Dates
2 samples x 3 shipments Feb. 5, Jun. 3, Sep. 16

# **Meningitis Panel**

### **Program Description**

1 mL liquid - For molecular multiplex panels. A list of targets available for reporting appears on page 104.

# **Program Information**

371 Meningitis Panel

# **Analytes**

Identification of Bacteria Identification of Viruses Identification of Yeasts

✓ Program is included in our A2LA scope of accreditation.

Format Shipping Dates
5 samples x 3 shipments Feb. 5, Jun. 3, Sep. 16

# **Nail Fungus Panel**

# **Program Description**

1 mL lyophilized samples- For molecular multiplex panels. Use as an add on to other Bacteriology programs. A list of targets available for reporting appears on page 105.

# **Program Information**

391 Nail Fungus Panel

# **Analytes**

**Identification of Bacteria** Identification of Fungi Resistance Genes

Format Shipping Dates
2 samples x 3 shipments Feb. 5, Jun. 3, Sep. 16

### **Pneumonia Panel**

### **Program Description**

0.5 mL liquid - For molecular multiplex panels. A list of targets available for reporting appears on page 105.

### **Program Information**

378 Pneumonia Panel

### **Analytes**

 Identification of Bacteria
 Identification of Viruses
 Resistance Genes

Format Shipping Dates

5 samples x 3 shipments Feb. 5, Jun. 3, Sep. 16

# **Respiratory Panel**

# **Program Description**

1 mL liquid - For molecular multiplex panels. A list of targets available for reporting appears on page 105.

# **Program Information**

370 Respiratory Panel

# **Analytes**

Identification of Bacteria Identification of Viruses

✓ Program is included in our A2LA scope of accreditation.

Format Shipping Dates

5 samples x 3 shipments Feb. 5, Jun. 3, Sep. 16

STI Panel NEW

# **Program Description**

Swab - For molecular multiplex panels. Use as an add on to other Bacteriology and Virology programs. A list of targets available for reporting appears on page 105.

# **Program Information**

392 STI Panel

# **Analytes**

Identification of BacteriaIdentification of SpirochetesIdentification of Viruses

**Identification of Parasites** 

Format Shipping Dates
2 samples x 3 shipments Feb. 5, Jun. 3, Sep. 16

# UTI Panel

# **Program Description**

1 mL lyophilized samples - For molecular multiplex panels. A list of targets available for reporting appears on page 105.

# **Program Information**

389 **UTI Panel** 

### **Analytes**

**Identification of Bacteria** Identification of Yeast Resistance Genes

**Format Shipping Dates** 

5 samples x 3 shipments Feb. 5, Jun. 3, Sep. 16

# **Vaginal Panel**

# **Program Description**

1 mL liquid - For molecular multiplex panels. Use as an add on to other Bacteriology programs. A list of targets available for reporting appears on page 105.

### **Program Information**

376 Vaginal Panel

### **Analytes**

**Detection of Bacterial Vaginosis** Identification of Candida **Identification of Trichomonas** 

**Identification of Bacteria** 

**Format Shipping Dates** 

2 samples x 3 shipments Feb. 5, Jun. 3, Sep. 16



### **MULTIPLEX TARGET LIST**

The targets shown for each program below are available for reporting. As our multiplex programs cater to many different testing platforms, some of the targets listed may not correspond to your testing platform's menu. Laboratories should only report results for targets they are currently testing at their facility.

may not correspond to your tes		368 - Blood Pathogen Panel		
Molecular Bacti - Blood	Cutibacterium acnes	Fusobacterium nucleatum	Neisseria meningitidis	Stenotrophomonas maltophilia
(ACB) complex	Enterobacter sp.	Haemophilus influenzae	Proteus sp.	Streptococcus sp.
Acinetobacter sp.	Enterobacter cloacae complex	Klebsiella aerogenes	Pseudomonas aeruginosa	Streptococcus agalactiae
Acinetobacter sp.	Enterobacter non cloacae complex	Klebsiella oxytoca	Salmonella sp.	Streptococcus againetiae  Streptococcus anginosus group
Bacillus cereus group	Enterobacterales	Klebsiella pneumoniae	Serratia sp.	Streptococcus pneumoniae
lacillus subtilis group	Enterococcus sp.	Lactobacillus sp.	Serratia marcescens	Streptococcus pyogenes
lacteroides fragilis	Enterococcus faecalis	Listeria sp.	Staphylococcus sp.	
Citrobacter sp.	Enterococcus faecium	Listeria monocytogenes	Staphylococcus aureus	
Corynebacterium sp.	Escherichia coli	Micrococcus sp.	Staphylococcus epidermidis	
Cronobacter sakazakii	Fusobacterium necrophorum	Morganella morganii	Staphylococcus lugdunensis	
Molecular Mycology - Blood	Candida famata	Candida krusei	Cryptococcus gattii	Rhodotorula
Candida albicans	Candida glabrata	Candida lusitaniae	Cryptococcus neoformans	
Candida auris	Candida guilliermondii	Candida parapsilosis	Cryptococcus neoformans/gattii	
andida dubliniensis	Candida kefyr	Candida tropicalis	Fusarium	
Molecular Resistance Genes - Blood		mecA	NDM	vanA/B
CTX-M	mcr-1	mecC	vanA	
MP	mecA/C	OXA	vanB	
CPC .	mecA/C & MREJ	OXA-48-like	VIM	
		369 - GI Panel		
Molecular Bacti - GI	Enteropathogenic E. coli (EPEC)	Salmonella	Vibrio	
Campylobacter sp.	E. coli O157	Shigella	Vibrio cholerae	
Interoaggregative E. coli (EAEC)	Plesiomonas shigelloides		Yersinia enterocolitica	
		Shigella/Enteroinvasive E. coli (EIEC)		Ciantia Iambiia
Molecular Parasite - Gl	Cryptosporidium	Cyclospora cayetanensi	Entamoeba histolytica	Giardia lamblia
Molecular Toxin - GI	Enterotoxigenic E. coli (ETEC) It/st	Shiga Toxin 1	Shiga Toxin 2	
difficile Toxin A/B	Shiga-like toxin producing E. coli (STEC) stx1/s	tx2		
Molecular Virology - Gl				
Adenovirus F 40/41	Astrovirus	Norovirus GI/GII	Rotavirus A	Sapovirus
		390 - Joint/Wound Infection Panel		
Molecular Bacti - Joint	Enterococcus faecalis	Klebsiella oxytoca	Proteus sp.	Streptococcus agalactiae
Acinetobacter baumannii	Enterococcus faecium	Klebsiella pneumoniae group	Pseudomonas aeruginosa	Streptococcus pneumoniae
naerococcus prevotii/vaginalis	Escherichia coli	Morganella morganii	Salmonella sp.	Streptococcus pyogenes
Bacteroides fragilis	Finegoldia magna	Neisseria gonorrhoeae	Serratia marcescens	
itrohactor en			Serratia mareeseens	
Litropacter sp.	Haemophilus influenzae	Parvimonas micra	Staphylococcus aureus	
·	Haemophilus influenzae Kingella kingae			
Cutibacterium avidum/granulosum		Parvimonas micra	Staphylococcus aureus	
Cutibacterium avidum/granulosum	Kingella kingae	Parvimonas micra Peptoniphilus sp.	Staphylococcus aureus Staphylococcus epidermidis	
Cutibacterium avidum/granulosum Enterobacter cloacae complex  Molecular Mycology - Joint	Kingella kingae Klebsiella aerogenes	Parvimonas micra Peptoniphilus sp.	Staphylococcus aureus Staphylococcus epidermidis	VIM
interobacter cloacae complex  Aolecular Mycology - Joint  Molecular Resistance Genes - Joint	Kingella kingae Klebsiella aerogenes Candida albicans	Parvimonas micra Peptoniphilius sp. Peptostreptococcus anaerobius	Staphylococcus aureus Staphylococcus epidermidis Staphylococcus lugdunensis	VIM
interobacter cloacae complex  Aolecular Mycology - Joint  Molecular Resistance Genes - Joint	Kingella kingae Klebsiella aerogenes Candida albicans IMP	Parvimonas micra Peptoniphilus sp. Peptostreptococcus anaerobius mecA/C MREJ	Staphylococcus aureus Staphylococcus epidermidis Staphylococcus lugdunensis OXA-48-like	VIM
utibacterium avidum/granulosum interobacter cloacae complex Aolecular Mycology - Joint Aolecular Resistance Genes - Joint CTX-M	Kingella kingae Klebsiella aerogenes Candida albicans IMP KPC	Parvimonas micra Peptoniphilus sp. Peptostreptococcus anaerobius  mecA/C MREJ  371 - Meningitis Panel	Staphylococcus aureus Staphylococcus epidermidis Staphylococcus lugdunensis  OXA-48-like vanA/B	
Cutibacterium avidum/granulosum Enterobacter cloacae complex  Molecular Mycology - Joint  Molecular Resistance Genes - Joint  CTX-M  Molecular Bacti - Meningitis	Kingella kingae Klebsiella aerogenes Candida albicans IMP KPC Haemophilus influenzae	Parvimonas micra Peptoniphilus sp. Peptostreptococcus anaerobius  mecA/C MREJ  371 - Meningitis Panel Neisseria meningitidis	Staphylococcus aureus Staphylococcus epidermidis Staphylococcus lugdunensis  OXA-48-like vanA/B	VIM treptococcus pneumoniae
interobacter cloacae complex  Molecular Mycology - Joint  Molecular Resistance Genes - Joint  TTX-M  Molecular Bacti - Meningitis scherichia coli K1	Kingella kingae Klebsiella aerogenes Candida albicans IMP KPC Haemophilus influenzae Listeria monocytogenes	Parvimonas micra Peptoniphilus sp. Peptostreptococcus anaerobius  mecA/C  MREJ  371 - Meningitis Panel  Neisseria meningitidis Streptococcus agalact	Staphylococcus aureus Staphylococcus epidermidis Staphylococcus lugdunensis  OXA-48-like vanA/B	treptococcus pneumoniae
utibacterium avidum/granulosum nterobacter cloacae complex  dolecular Mycology - Joint  dolecular Resistance Genes - Joint  TX-M  dolecular Bacti - Meningitis scherichia coli K1  dolecular Virology - Meningitis	Kingella kingae Klebsiella aerogenes Candida albicans IMP KPC  Haemophilus influenzae Listeria monocytogenes Enterovirus	Parvimonas micra Peptoniphilus sp. Peptostreptococcus anaerobius  mecA/C MREJ  371 - Meningitis Panel  Neisseria meningitidis Streptococcus agalact Herpes simplex virus	Staphylococcus aureus Staphylococcus epidermidis Staphylococcus lugdunensis  OXA-48-like vanA/B  Staphylococcus lugdunensis	treptococcus pneumoniae Iuman parechovirus
utibacterium avidum/granulosum nterobacter cloacae complex folecular Mycology - Joint folecular Resistance Genes - Joint TX-M folecular Bacti - Meningitis scherichia coli K1 folecular Virology - Meningitis ytomegalovirus	Kingella kingae Klebsiella aerogenes Candida albicans IMP KPC Haemophilus influenzae Listeria monocytogenes	Parvimonas micra Peptoniphilus sp. Peptostreptococcus anaerobius  mecA/C  MREJ  371 - Meningitis Panel  Neisseria meningitidis Streptococcus agalact	Staphylococcus aureus Staphylococcus epidermidis Staphylococcus lugdunensis  OXA-48-like vanA/B  Staphylococcus lugdunensis	treptococcus pneumoniae
utibacterium avidum/granulosum nterobacter cloacae complex folecular Mycology - Joint folecular Resistance Genes - Joint TX-M folecular Bacti - Meningitis scherichia coli K1 folecular Virology - Meningitis ytomegalovirus	Kingella kingae Klebsiella aerogenes Candida albicans IMP KPC  Haemophilus influenzae Listeria monocytogenes Enterovirus	Parvimonas micra Peptoniphilus sp. Peptostreptococcus anaerobius  mecA/C MREJ  371 - Meningitis Panel  Neisseria meningitidis Streptococcus agalact Herpes simplex virus	Staphylococcus aureus Staphylococcus epidermidis Staphylococcus lugdunensis  OXA-48-like vanA/B  Staphylococcus lugdunensis	treptococcus pneumoniae Iuman parechovirus
utibacterium avidum/granulosum interobacter cloacae complex  tolecular Mycology - Joint tolecular Resistance Genes - Joint TX-M  tolecular Bacti - Meningitis scherichia coli K1  tolecular Virology - Meningitis ytomegalovirus	Kingella kingae Klebsiella aerogenes  Candida albicans  IMP  KPC  Haemophilus influenzae Listeria monocytogenes Enterovirus Herpes simplex virus 1	Parvimonas micra Peptoniphilus sp. Peptostreptococcus anaerobius  mecA/C MREJ  371 - Meningitis Panel  Neisseria meningitidis Streptococcus agalact Herpes simplex virus	Staphylococcus aureus Staphylococcus epidermidis Staphylococcus lugdunensis  OXA-48-like vanA/B  Staphylococcus lugdunensis	treptococcus pneumoniae Iuman parechovirus
titibacterium avidum/granulosum iterobacter cloacae complex olecular Mycology - Joint olecular Resistance Genes - Joint IX-M olecular Bacti - Meningitis cherichia coli K1 olecular Virology - Meningitis ytomegalovirus olecular Mycology - Meningitis	Kingella kingae Klebsiella aerogenes  Candida albicans  IMP  KPC  Haemophilus influenzae Listeria monocytogenes Enterovirus Herpes simplex virus 1	Parvimonas micra Peptoniphilus sp. Peptostreptococcus anaerobius  mecA/C  MREJ  371 - Meningitis Panel  Neisseria meningitidis Streptococcus agalact  Herpes simplex virus Human herpesvirus	Staphylococcus aureus Staphylococcus epidermidis Staphylococcus lugdunensis  OXA-48-like vanA/B  Staphylococcus lugdunensis	treptococcus pneumoniae Iuman parechovirus
utibacterium avidum/granulosum interobacter cloacae complex lolecular Mycology - Joint lolecular Resistance Genes - Joint TX-M lolecular Bacti - Meningitis scherichia coli K1 lolecular Virology - Meningitis ytomegalovirus lolecular Mycology - Meningitis	Kingella kingae Klebsiella aerogenes  Candida albicans  IMP KPC  Haemophilus influenzae Listeria monocytogenes Enterovirus Herpes simplex virus 1  Cryptococcus neoformans/gattii	Parvimonas micra Peptoniphilus sp. Peptostreptococcus anaerobius  mecA/C MREJ  371 - Meningitis Panel Neisseria meningitidis Streptococcus agalact Herpes simplex virus Human herpesvirus	Staphylococcus aureus Staphylococcus epidermidis Staphylococcus lugdunensis  OXA-48-like vanA/B  Staphylococcus lugdunensis  OXA-48-like vanA/B  Staphylococcus lugdunensis	treptococcus pneumoniae Iuman parechovirus aricella zoster virus
utibacterium avidum/granulosum interobacter cloacae complex lolecular Mycology - Joint lolecular Resistance Genes - Joint TX-M lolecular Bacti - Meningitis scherichia coli K1 lolecular Virology - Meningitis lytomegalovirus lolecular Mycology - Meningitis lolecular Mycology - Meningitis	Kingella kingae Klebsiella aerogenes  Candida albicans  IMP KPC  Haemophilus influenzae Listeria monocytogenes Enterovirus Herpes simplex virus 1 Cryptococcus neoformans/gattii  Pseudomonas aeruginosa Acremonium (Sarocladium) strictum	Parvimonas micra Peptoniphilus sp. Peptostreptococcus anaerobius  mecA/C MREJ  371 - Meningitis Panel  Neisseria meningitidis Streptococcus agalact Herpes simplex virus Human herpesvirus  391 - Nail Fungus Panel  Staphylococcus aureu Alternaria sp.	Staphylococcus aureus Staphylococcus epidermidis Staphylococcus lugdunensis  OXA-48-like vanA/B  Si idae  12 H 6 V	treptococcus pneumoniae  luman parechovirus  aricella zoster virus  treptococcus pyogenes  spergillus sp.
utibacterium avidum/granulosum nterobacter cloacae complex lolecular Mycology - Joint lolecular Resistance Genes - Joint TX-M lolecular Bacti - Meningitis scherichia coli K1 lolecular Virology - Meningitis lolecular Mycology - Meningitis lolecular Mycology - Meningitis lolecular Bacti - Nail lolecular Bacti - Nail lolecular Bacti - Nail lolecular Bacti - Nail	Kingella kingae Klebsiella aerogenes  Candida albicans  IMP KPC  Haemophilus influenzae Listeria monocytogenes Enterovirus Herpes simplex virus 1 Cryptococcus neoformans/gattii  Pseudomonas aeruginosa Acremonium (Sarocladium) strictum Aspergillus niger	Parvimonas micra Peptoniphilus sp. Peptostreptococcus anaerobius  mecA/C MREJ  371 - Meningitis Panel Neisseria meningitidis Streptococcus agalact Herpes simplex virus Human herpesvirus  391 - Nail Fungus Panel Staphylococcus aureu Alternaria sp. Aspergillus terreus	Staphylococcus aureus Staphylococcus epidermidis Staphylococcus lugdunensis  OXA-48-like vanA/B  Si iae  5 2 H 6 V	treptococcus pneumoniae  luman parechovirus  aricella zoster virus  treptococcus pyogenes  spergillus sp. spergillus versicolor
utibacterium avidum/granulosum nterobacter cloacae complex  tolecular Mycology - Joint  tolecular Resistance Genes - Joint  TX-M  tolecular Bacti - Meningitis scherichia coli K1  tolecular Virology - Meningitis ytomegalovirus  tolecular Mycology - Meningitis  tolecular Bacti - Nail tolecular Bacti - Nail tolecular Bacti - Nail tolecular Mycology - Nail spergillus fumigatus andida sp	Kingella kingae Klebsiella aerogenes  Candida albicans  IMP KPC  Haemophilus influenzae Listeria monocytogenes Enterovirus Herpes simplex virus 1 Cryptococcus neoformans/gattii  Pseudomonas aeruginosa Acremonium (Sarocladium) strictum Aspergillus niger Candida albicans	Parvimonas micra Peptoniphilus sp. Peptostreptococcus anaerobius  mecA/C MREJ  371 - Meningitis Panel Neisseria meningitidis Streptococcus agalact Herpes simplex virus Human herpesvirus Staphylococcus aureu Alternaria sp. Aspergillus terreus Candida dubliniensis	Staphylococcus aureus Staphylococcus epidermidis Staphylococcus lugdunensis  OXA-48-like vanA/B  Si idae  5 2 H 6 V	treptococcus pneumoniae  luman parechovirus  aricella zoster virus  treptococcus pyogenes  spergillus sp.  spergillus versicolor  andida glabrata
utibacterium avidum/granulosum nterobacter cloacae complex tolecular Mycology - Joint tolecular Resistance Genes - Joint TX-M tolecular Bacti - Meningitis scherichia coli K1 tolecular Virology - Meningitis ytomegalovirus tolecular Mycology - Meningitis tolecular Bacti - Nail tolecular Mycology - Nail spergillus fumigatus andida sp andida krusei	Kingella kingae Klebsiella aerogenes  Candida albicans  IMP KPC  Haemophilus influenzae Listeria monocytogenes Enterovirus Herpes simplex virus 1  Cryptococcus neoformans/gattii  Pseudomonas aeruginosa Acremonium (Sarocladium) strictum Aspergillus niger Candida albicans Candida lusitaniae	Parvimonas micra Peptoniphilus sp. Peptostreptococcus anaerobius  mecA/C MREJ  371 - Meningitis Panel Neisseria meningitidis Streptococcus agalact Herpes simplex virus Human herpesvirus Staphylococcus aureu Alternaria sp. Aspergillus terreus Candida dubliniensis Candida parapsilolosi	Staphylococcus aureus Staphylococcus epidermidis Staphylococcus lugdunensis  OXA-48-like vanA/B  Si ide  12 H 6 V	treptococcus pneumoniae  duman parechovirus  aricella zoster virus  treptococcus pyogenes spergillus sp. spergillus versicolor andida glabrata andida tropicalis
utibacterium avidum/granulosum Interobacter cloacae complex Iolecular Mycology - Joint Iolecular Resistance Genes - Joint TX-M Iolecular Bacti - Meningitis Iolecular Virology - Meningitis Iolecular Mycology - Nail Iolecular Mycology - Meningitis	Kingella kingae Klebsiella aerogenes  Candida albicans  IMP KPC  Haemophilus influenzae Listeria monocytogenes Enterovirus Herpes simplex virus 1  Cryptococcus neoformans/gattii  Pseudomonas aeruginosa Acremonium (Sarocladium) strictum Aspergillus niger Candida albicans Candida lusitaniae Curvularia sp.	Parvimonas micra Peptoniphilus sp. Peptostreptococcus anaerobius  mecA/C MREJ  371 - Meningitis Panel  Neisseria meningitidis Streptococcus agalact Herpes simplex virus Human herpesvirus  1391 - Nail Fungus Panel Staphylococcus aureu Alternaria sp. Aspergillus terreus Candida dubliniensis Candida parapsilolosi Epidermophyton sp.	Staphylococcus aureus Staphylococcus lugdunensis  OXA-48-like vanA/B  Staphylococcus lugdunensis  OXA-48-like vanA/B  Staphylococcus lugdunensis	treptococcus pneumoniae  luman parechovirus  aricella zoster virus  treptococcus pyogenes spergillus sp. spergillus versicolor andida glabrata andida tropicalis pidermophyton floccosum
utibacterium avidum/granulosum interobacter cloacae complex  Molecular Mycology - Joint  Molecular Resistance Genes - Joint  TTX-M  Molecular Bacti - Meningitis scherichia coli K1  Molecular Virology - Meningitis tytomegalovirus  Molecular Mycology - Meningitis spergillus fumigatus andida sp andida krusei tryptococcus sp. usarium sp.	Kingella kingae Klebsiella aerogenes  Candida albicans  IMP KPC  Haemophilus influenzae Listeria monocytogenes Enterovirus Herpes simplex virus 1 Cryptococcus neoformans/gattii  Pseudomonas aeruginosa Acremonium (Sarocladium) strictum Aspergillus niger Candida albicans Candida lusitaniae Curvularia sp. Fusarium solani	Parvimonas micra Peptoniphilus sp. Peptostreptococcus anaerobius  mecA/C MREJ  371 - Meningitis Panel  Neisseria meningitidis Streptococcus agalact Herpes simplex virus Human herpesvirus  391 - Nail Fungus Panel  Staphylococcus aureu Alternaria sp. Aspergillus terreus Candida dubliniensis Candida parapsilolosis Epidermophyton sp. Malassezia sp.	Staphylococcus aureus Staphylococcus lugdunensis  OXA-48-like vanA/B  Siae  Si	treptococcus pneumoniae  luman parechovirus  aricella zoster virus  treptococcus pyogenes  spergillus sp.  spergillus versicolor  andida glabrata  andida tropicalis  pidermophyton floccosum  deyerozyma guilliermondii
Cutibacterium avidum/granulosum Interobacter cloacae complex Molecular Mycology - Joint Molecular Resistance Genes - Joint CTX-M  Molecular Bacti - Meningitis Escherichia coli K1  Molecular Virology - Meningitis Cytomegalovirus Molecular Mycology - Meningitis Molecular Mycology - Meningitis Cytomegalovirus  Molecular Mycology - Meningitis Cytomegalovirus  Molecular Bacti - Nail Molecular Bacti - Nail Condida sp Candida krusei Cypytococcus sp. Candida krusei Cypytococcus sp. Cusarium sp.	Kingella kingae Klebsiella aerogenes  Candida albicans  IMP KPC  Haemophilus influenzae Listeria monocytogenes Enterovirus Herpes simplex virus 1 Cryptococcus neoformans/gattii  Pseudomonas aeruginosa Acremonium (Sarocladium) strictum Aspergillus niger Candida albicans Candida lusitaniae Curvularia sp. Fusarium solani Microsporum canis	Parvimonas micra Peptoniphilus sp. Peptostreptococcus anaerobius  mecA/C MREJ  371 - Meningitis Panel  Neisseria meningitidis Streptococcus agalact Herpes simplex virus Human herpesvirus  391 - Nail Fungus Panel  Staphylococcus aureu Alternaria sp. Aspergillus terreus Candida dubliniensis Candida parapsilolosi. Epidermophyton sp. Malassezia sp. Microsporum gypseun	Staphylococcus aureus Staphylococcus lugdunensis  OXA-48-like vanA/B  Siae  Si	treptococcus pneumoniae  luman parechovirus  aricella zoster virus  treptococcus pyogenes spergillus sp. spergillus versicolor andida glabrata andida tropicalis pidermophyton floccosum
Citrobacter sp. Cutibacterium avidum/granulosum Enterobacter cloacae complex  Molecular Mycology - Joint  Molecular Resistance Genes - Joint  CTX-M  Molecular Bacti - Meningitis Escherichia coli K1  Molecular Virology - Meningitis  Cytomegalovirus  Molecular Mycology - Meningitis  Molecular Mycology - Meningitis  Cytomegalovirus  Molecular Mycology - Meningitis  Cytomegalovirus  Molecular Mycology - Meningitis  Cytomegalovirus  Cytomegalovirus  Molecular Mycology - Meningitis  Cytomegalovirus  Molecular Mycology - Nail  Aspergillus fumigatus  Candida sp  Candida krusei  Cryptococcus sp. Fusarium sp.  Microsporum audouinii  Scopulariopsis brevicaulis	Kingella kingae Klebsiella aerogenes  Candida albicans  IMP KPC  Haemophilus influenzae Listeria monocytogenes Enterovirus Herpes simplex virus 1 Cryptococcus neoformans/gattii  Pseudomonas aeruginosa Acremonium (Sarocladium) strictum Aspergillus niger Candida albicans Candida lusitaniae Curvularia sp. Fusarium solani	Parvimonas micra Peptoniphilus sp. Peptostreptococcus anaerobius  mecA/C MREJ  371 - Meningitis Panel  Neisseria meningitidis Streptococcus agalact Herpes simplex virus Human herpesvirus  391 - Nail Fungus Panel  Staphylococcus aureu Alternaria sp. Aspergillus terreus Candida dubliniensis Candida parapsilolosi. Epidermophyton sp. Malassezia sp. Microsporum gypseun	Staphylococcus aureus Staphylococcus lugdunensis  OXA-48-like vanA/B  Si idae  S  A  A  C  C  S  E  M  M	treptococcus pneumoniae  luman parechovirus  aricella zoster virus  treptococcus pyogenes  spergillus sp.  spergillus versicolor  andida glabrata  andida tropicalis  pidermophyton floccosum  deyerozyma guilliermondii

Trichophyton soudanense

Trichosporon beigelii

Trichophyton tonsurans

Trichophyton interdigitale (mentagrophytes)

Trichophyton violaceum

Trichophyton zoophilic sp.

Molecular Resistance Genes-Nail

Trichophyton rubrum

Zygosaccharomyces species

### **MULTIPLEX TARGET LIST**

The targets shown for each program below are available for reporting. As our multiplex programs cater to many different testing platforms, some of the targets listed may not correspond to your testing platform's menu. Laboratories should only report results for targets they are currently testing at their facility.

		378 - Pneumonia Panel		
Molecular Bacti - Pneumonia	Escherichia coli	Klebsiella pneumonia group	Proteus sp.	Streptococcus agalactiae
(ACB) complex	Haemophilus influenza	Legionella pneumophila	Pseudomonas aeruginosa	Streptococcus pneumoniae
Chlamydia pneumoniae	Klebsiella aerogenes	Moraxella catarrhalis	Serratia marcescens	Streptococcus pyogenes
Enterobacter cloacae complex	Klebsiella oxytoca	Mycoplasma pneumonia	Staphylococcus aureus	
Molecular Resistance Genes - Pneumonia		KPC	NDM	VIM
СТХ-М	IMP	mecA/C & MREJ	OXA-48-like	
Molecular Virology - Pneumonia	Coronavirus	Human Rhinovirus/Enterovirus	Influenza B	Respiratory Syncytial Virus
Adenovirus	Human Metapneumovirus	Influenza A	Parainfluenza virus	SARS-CoV-2

370 - Respiratory Panel				
Molecular Bacti - Respiratory	Bordetella parapertussis	Bordetella pertussis	Legionella pneumophilia	
Bordetella holmesii	Bordetella parapertussis/bronchiseptica	Chlamydophila pneumoniae	Mycoplasma pneumoniae	
Molecular Virology - Respiratory	Coronavirus HKU1	Human Rhinovirus / Enterovirus	Influenza B	RSV B
Adenovirus	Coronavirus NL63	Influenza A	Parainfluenza 1 - 4	Rhinovirus
Bocavirus	Coronavirus OC43	Influenza A H1	Parainfluenza Virus	SARS-CoV-2
Coronavirus	Human Metapneumovirus (hMPV)	Influenza A H3	Respiratory Syncytial Virus	
Coronavirus 229E	Human Parechovirus	Influenza A / H1-2009	RSV A	


392 - STI Panel				
Molecular Bacti - STI	Gardnerella vaginalis	Mycoplasma genitalium	Neisseria gonorrhoeae	Ureaplasma urealyticum
Chlamydia trachomatis	Haemophilus ducreyi	Mycoplasma hominis	Ureaplasma parvum	
Molecular Parasite - STI	Trichomonas vaginalis			
Molecular Spirochete - STI	Treponema pallidum			
Molecular Virology - STI	Herpes simplex virus 1	Herpes simplex virus 2		

389 - UTI Panel				
Molecular Bacti - Urine	Enterobacter cloacae	Klebsiella oxytoca	Proteus vulgaris	Staphylococcus saprophyticus
Acinetobacter baumannii	Enterococcus sp.	Klebsiella pneumoniae	Providencia stuartii	Streptococcus agalactiae
Aerococcus urinae	Enterococcus faecalis	Morganella morganii	Pseudomonas aeruginosa	Streptococcus pneumoniae
Bacteroides fragilis	Enterococcus faecium	Mycoplasma hominis	Serratia marcescens	Streptococcus pyogenes
Citrobacter sp.	Escherichia coli	Peptostreptococcus anaerobius	Staphylococcus sp.	Ureaplasma urealyticum
Citrobacter freundii	Klebsiella sp.	Prevotella sp.	Staphylococcus aureus	
Citrobacter koseri	Klebsiella aerogenes	Proteus mirabilis	Staphylococcus epidermidis	
Molecular Mycology - Urine	Candida albicans	Candida glabrata	Candida lusitaniae	Candida tropicalis
Candida sp.	Candida dubliniensis	Candida krusei	Candida parapsilosis	
Molecular Resistance Genes - Urine	ErmB	mefA	qnrS	vanA
AmpC	ErmC	NDM	SHV	van A/B
стх-м	femA	OXA	sul	vanB
CTX-M group 1	IMP	OXA-23	sul1	VIM
CTX-M group 2	IMP-7	OXA-48	sul2	
dfrA	KPC	qnr	TEM	
ErmA	mcr-1	qnrA	TetB	
Erm	mecA	qnrB	Tet M	

	376 - Vaginal Panel	
Molecular Bacti - Vaginitis		
Atopobium vaginae	Gardnerella vaginalis	Lactobacillus sp.
Molecular BV - Vaginitis	Bacterial Vaginosis	BVAB-2
Molecular Parasite - Vaginitis		
Trichomonas vaginalis		
Molecular Mycology - Vaginitis	Candida albicans	Candida dubliniensis
Candida group (albicans, tropicalis, parapsilosis and dubliniensis)	Candida glabrata	Candida glabrata-krusei
Candida krusei	Candida parapsilosis	Candida tropicalis

# **IMMUNOLOGY**

IMMUNOLOGY	1st Event	2nd Event	3rd Event
Ship Dates	March 25	July 29	November 18
Replacement Deadline	April 2	August 6	November 26
PT Results Due Date	April 10	August 14	December 4
Verification Due Date	April 17	August 21	December 11
<b>Evaluations Available Online</b>	April 30	September 3	December 24



### **IMMUNOLOGY**

**ENHANCED** ANA

## **Program Description**

5 liquid challenges for Screening, Titer, and Pattern Interpretation. One educational case study for pattern identification. Qualitative reporting only. Designed for ANA methods other than latex agglutination. For latex agglutination methods see #429 - ANA (latex kits) on page 107.

### **Program Information**

421 ANA <

### **Analytes**

**ANA** Anti-Sm Antichromatin Antibody Anti-DNA (ds, ss) Anti-SSA Educational Pattern ID NEW

Anti-RNP Anti-SSA/SSB Nuclear Titer NEW

Anti-RNP / Sm Anti-SSB Pattern Interpretation **NEW** 

**Shipping Dates Format** 

5 samples x 3 shipments Mar. 25, Jul. 29, Nov. 18

# **ANA (latex kits)**

# **Program Description**

0.5 mL serum - Designed for latex agglutination methods.

# **Program Information**

429 ANA (latex kits)

### **Analytes**

**ANA** 

**Format Shipping Dates** 

5 samples x 3 shipments Mar. 25, Jul. 29, Nov. 18



All analytes in bold type are regulated for proficiency testing by CMS. Laboratories enrolling in programs to satisfy CMS requirements for PT are responsible for ensuring they are testing five samples, three times per year.

YProgram is included in our A2LA scope of accreditation. See A2LA link on our website for analyte exceptions.

# **Anti-CCP**

# **Program Description**

1 mL serum - For qualitative, quantitative, and semi-quantitative testing.

# **Program Information**

423 Anti-CCP✓

### **Analytes**

Anti-Cyclic Citrullinated Peptide

✓ Program is included in our A2LA scope of accreditation.

### **Format**

2 samples x 3 shipments

### **Shipping Dates**

Mar. 25, Jul. 29, Nov. 18

# **ASO**

### **Program Description**

1 mL serum - For qualitative, quantitative, and semi-quantitative (titer) methods. Qualitative and titer testing are scored for CMS.

### **Program Information**

424 ASO <

# **Analytes**

### **Anti-Streptolysin O**

✓ Program is included in our A2LA scope of accreditation.

### **Format**

5 samples x 3 shipments

### **Shipping Dates**

Mar. 25, Jul. 29, Nov. 18

### **C-Reactive Protein**

# **Program Description**

0.5 mL serum - For qualitative and quantitative CRP procedures that measure levels > 1.0 mg/dL.

# **Program Information**

431 C-Reactive Protein \( \square\)

# **Analytes**

**C-Reactive Protein** 

✓ Program is included in our A2LA scope of accreditation.

### **Format**

2 samples x 3 shipments

**Shipping Dates** 

Mar. 25, Jul. 29, Nov. 18

# **Celiac Serology**

#### **Program Description**

0.3 mL serum - For qualitative, quantitative, and screening methods.

# **Program Information**

448 Celiac Serology

#### **Analytes**

Anti-DGP, qual (IgG & ► IgA) Anti-DGP, quant (IgA & IgG) Anti-DGP, screen (IgA & IgG)

Anti-DGP/tTG, screen (IgA & IgG) Anti-gliadin Antibody, qual (IgA & IgG) Anti-gliadin Antibody, quant (IgA & IgG) ► Anti-tTG Antibody, IgA, qual & quant Anti-tTG Antibody, IgG, qual & quant

► Analyte is not CAP accepted.

**Format** 2 samples x 3 shipments **Shipping Dates** 

Mar. 25, Jul. 29, Nov. 18

# **Diagnostic Allergy**

#### **Program Description**

2 mL serum - For quantitative IgE and specific allergens. Specific allergens may be reported qualitatively or quantitatively. Specific Allergens targets will include 3 food, 3 animal, 2 tree, 1 mold, and 1 weed pollen each shipment.

# **Program Information**

419 Diagnostic Allergy ✓

437 Additional Sample Volume

# **Analytes**

Specific Allergens

Total IgE

**Format** 

5 samples x 3 shipments

**Shipping Dates** 

Mar. 25, Jul. 29, Nov. 18



<sup>✓</sup> Program is included in our A2LA scope of accreditation.

# H. pylori Antibody

#### **Program Description**

1 mL serum - For kits that detect Helicobacter pylori antibody. For H. pylori antigen see #351 - H. pylori Antigen, Stool on page 81.

#### **Program Information**

420 H. pylori Antibody ✓

#### **Analytes**

H. pylori Antibody

✓ Program is included in our A2LA scope of accreditation.

**Format** 

2 samples x 3 shipments

**Shipping Dates** 

Mar. 25, Jul. 29, Nov. 18

# Hepatitis Be Ag & Ab

**NEW** 

#### **Program Description**

1 mL serum - For testing Hepatitis Be antigen and/or antibody.

#### **Program Information**

449 Hepatitis Be Ag & Ab

#### **Analytes**

► Anti-HBe **HBeAg** 

► Analyte is not CAP accepted.

Format Shipping Dates

5 samples x 3 shipments Mar. 25, Jul. 29, Nov. 18

# **High Sensitivity CRP**

#### **Program Description**

 $0.5\,\text{mL}$  serum - For hsCRP procedures that measure levels between 0-1.5 mg/dL.

#### **Program Information**

443 High Sensitivity CRP ✓

#### **Analytes**

hsCRP

✓ Program is included in our A2LA scope of accreditation.

Format Shipping Dates

5 samples x 3 shipments Mar. 25, Jul. 29, Nov. 18

# HSV 1 & 2 Antibody

#### **Program Description**

0.5 mL serum

# **Program Information**

430 HSV 1 & 2 Antibody ✓

#### **Analytes**

**HSV-1** Antibody ► HSV-1/2 Antibody HSV-2 Antibody

► Analyte is not CAP accepted. ✓ Program is included in our A2LA scope of accreditation. See A2LA link on our website for analyte exceptions.

**Format Shipping Dates** 

Mar. 25, Jul. 29, Nov. 18 2 samples x 3 shipments

# **Immunology Package**

#### **Program Description**

Serum samples - Cost savings for sites that perform all of the included tests - 5 samples per analyte. ASO, Rubella, and Rheumatoid Factor may be reported as qualitative, quantitative, or as a titer; qualitative and titer testing are scored for CMS.

#### **Program Information**

407 Immunology Package ✓

#### **Analytes**

**Anti-Streptolysin O Rheumatoid Factor** Rubella Infectious Mononucleosis

✓ Program is included in our A2LA scope of accreditation.

**Shipping Dates Format** 

3 shipments Mar. 25, Jul. 29, Nov. 18



# Immunoproteins/C3 & C4

#### **Program Description**

1 mL serum - For quantitative testing.

#### **Program Information**

436 Immunoproteins/C3 & C4 ✓

#### **Analytes**

Alpha-1-Antitrypsin Haptoglobin IgG

► Ceruloplasmin IgA IgG Subclass Proteins

Complement C3 IgD IgM

Complement C4 IgE Kappa/Lambda ratio

► Analyte is not CAP accepted. ✓ Program is included in our A2LA scope of accreditation. See A2LA link on our website for analyte exceptions.

Format Shipping Dates

5 samples x 3 shipments Mar. 25, Jul. 29, Nov. 18

# **Infectious Disease Serology**

#### **Program Description**

0.5 mL lyophilized defibrinated plasma samples - 1 sample per target. Not CMS scored or reported to CAP. Please Note: As a regulated analyte, Rubella also requires enrollment in 5 samples, 3 times per year to meet CMS and CAP requirements. See #415 - Rubella on page 117 or #407 - Immunology Package on page 111.

# **Program Information**

438 Infectious Disease Serology

# **Analytes**

Cytomegalovirus (IgG & IgM) Mumps Virus IgG Toxoplasma gondii (IgG & IgM)

Epstein-Barr virus (EBV)<sub>(Anti-VCA IgG & IgM,</sub> Rubella (IgG & IgM) Varicella Zoster Virus (VZV) IgG

 ${\sf Anti\text{-}EBNA\,lgG\,\&\,lgM,Anti\text{-}EA\,lgG\,\&\,lgM,Heterophile\,Ab)} \qquad {\sf Rubeola\,Virus\,lgG}$ 

Format Shipping Dates

7 samples x 2 shipments Mar. 25, Nov. 18

#### **Infectious Mononucleosis**

#### **Program Description**

0.6 mL serum - For all Infectious Mononucleosis kits. #910 is not scored for CMS. For multiplex EBV reporting, see catalog #438 - Infectious Disease Serology on page 112.

#### **Program Information**

410 Infectious Mononucleosis - 5 samples ✓

910 Infectious Mononucleosis - waived - 2 samples ✓

#### **Analytes**

#### Infectious Mononucleosis

✓ Program is included in our A2LA scope of accreditation.

#### **Format**

3 shipments

**Shipping Dates** 

Mar. 25, Jul. 29, Nov. 18

#### **Infectious Mononucleosis & Rheumatoid Factor**

# **Program Description**

Serum samples - Cost savings for labs that perform both tests - 5 samples per analyte. Rheumatoid Factor results may be reported as qualitative, quantitative, or as a titer; qualitative and titer testing are scored for CMS.

# **Program Information**

Infectious Mononucleosis & Rheumatoid Factor 411

#### **Analytes**

#### Infectious Mononucleosis

**Rheumatoid Factor** 

**Format** 

3 shipments

**Shipping Dates** 

Mar. 25, Jul. 29, Nov. 18

All analytes in bold type are regulated for proficiency testing by CMS. Laboratories enrolling in programs to satisfy CMS requirements for PT are responsible for ensuring they are testing five samples, three times per year.

<sup>✓</sup> Program is included in our A2LA scope of accreditation.

# Lyme Disease

#### **Program Description**

0.6 mL serum - For IgG and IgM antibody detection to Borrelia burgdorferi.

# **Program Information**

418 Lyme Disease ✓

# **Analytes**

Lyme Disease Antibody

✓ Program is included in our A2LA scope of accreditation.

#### **Format**

2 samples x 3 shipments

#### **Shipping Dates**

Mar. 25, Jul. 29, Nov. 18

# **Mycoplasma Antibody**

# **Program Description**

0.5 mL serum - For kits that detect Mycoplasma pneumoniae antibody.

# **Program Information**

428 Mycoplasma Antibody ✓

#### **Analytes**

Mycoplasma Antibody

**Format** 

2 samples x 3 shipments

**Shipping Dates** 

Mar. 25, Jul. 29, Nov. 18

<sup>✓</sup> Program is included in our A2LA scope of accreditation.

# **Rapid Anti-HCV**

#### **Program Description**

0.5 mL - For rapid or waived methods only.

# **Program Information**

445 Rapid Anti-HCV

#### **Analytes**

Anti-HCV

**Format** 

2 samples x 3 shipments

#### **Shipping Dates**

Mar. 25, Jul. 29, Nov. 18

# **Rapid HIV**

#### **Program Description**

1 mL serum - For laboratories using a rapid method to test for anti-HIV and/or HIV-1 p24 antigen. For other antigen/antibody methods see #417 - Viral Markers on page 119. #433 is not scored for CMS.

# **Program Information**

432 Rapid HIV - 5 samples ✓

433 Rapid HIV - waived methods - 2 samples ✓ D33 Rapid HIV - Verification Program - 2 samples

#### **Analytes**

Anti-HIV-1/2 HIV-1 p24 Antigen

✓ Program is included in our A2LA scope of accreditation.

**Format Shipping Dates** 

3 shipments Mar. 25, Jul. 29, Nov. 18



All analytes in bold type are regulated for proficiency testing by CMS. Laboratories enrolling in programs to satisfy CMS requirements for PT are responsible for ensuring they are testing five samples, three times per year.

# **Rheumatic Disease Serology**

#### **Program Description**

1 mL liquid - 1 sample per analyte.

# **Program Information**

447 Rheumatic Disease Serology

# **Analytes**

Anti-Jo-1 Anti-Scl-70

Format Shipping Dates

2 samples x 2 shipments Mar. 25, Nov. 18

#### **Rheumatoid Factor**

#### **Program Description**

1 mL serum - For qualitative, quantitative, and semi-quantitative (titer) methods. Qualitative and titer testing are scored for CMS.

# **Program Information**

408 Rheumatoid Factor \( \square\)

# **Analytes**

#### **Rheumatoid Factor**

✓ Program is included in our A2LA scope of accreditation.

Format Shipping Dates

5 samples x 3 shipments Mar. 25, Jul. 29, Nov. 18

#### Rubella

#### **Program Description**

1 mL serum - For qualitative, quantitative, and semi-quantitative (titer) methods. Qualitative and titer testing are scored for CMS.

# **Program Information**

Rubella 🗸

#### **Analytes**

#### Rubella

✓ Program is included in our A2LA scope of accreditation.

#### **Format**

5 samples x 3 shipments

#### **Shipping Dates**

Mar. 25, Jul. 29, Nov. 18

# **SARS-CoV-2 Serology**

#### **Program Description**

0.75 mL plasma, non-infectious - For qualitative reporting by methods detecting the presence of antibodies against SARS-CoV-2.

# **Program Information**

444 SARS-CoV-2 Serology

D44 SARS-CoV-2 Serology - Verification Program

#### **Analytes**

SARS-CoV-2 (Total Ab, IgG, IgM)

#### **Format**

2 samples x 3 shipments

**Shipping Dates** 

Mar. 25, Jul. 29, Nov. 18



# **Syphilis Serology**

#### **Program Description**

1 mL serum - For qualitative and semi-quantitative (titer) methods for serum and CSF. Designed for RPR, VDRL, FTA, and Treponemal Antibody methods.

#### **Program Information**

Syphilis Serology ✓

#### **Analytes**

#### **Syphilis**

✓ Program is included in our A2LA scope of accreditation.

**Format** 

5 samples x 3 shipments

**Shipping Dates** 

Mar. 25, Jul. 29, Nov. 18

# **Thyroid Antibodies**

#### **Program Description**

0.5 mL serum - For quantitative testing.

# **Program Information**

Thyroid Antibodies < 164

#### **Analytes**

Thyroglobulin Antibody (Anti-TG)

Thyroid Microsomal Antibody (Anti-TPO)

**Format** 

**Shipping Dates** 

2 samples x 3 shipments

Mar. 25, Jul. 29, Nov. 18

 $<sup>\</sup>checkmark$  Program is included in our A2LA scope of accreditation.

# **Viral Markers**

#### **Program Description**

3 mL plasma - For anti-HIV, HIV antigen and/or Hepatitis testing. Anti-HIV and HIV-1 p24 antigen is for standard or confirmatory methods only. For rapid HIV antibody and antigen methods see #432/433 - Rapid HIV on page 115. For rapid Anti-HCV methods see #445 - Rapid Anti-HCV on page 115.

#### **Program Information**

417 Viral Markers <

#### **Analytes**

Anti-HAV (total & IgM) Anti-HCV Anti-HIV-1/2, p24 Antigen

Anti-HAV (IgG) Anti-HIV-1 **Anti-HIV-2** Anti-HBc (total & IgM) Anti-HIV-1/2 **HBsAg** 

Anti-HBs, qualitative & quantitative **Anti-HIV-1/2 Confirmatory HBsAg Confirmatory** 

**Format Shipping Dates** 

Mar. 25, Jul. 29, Nov. 18 5 samples x 3 shipments



All analytes in bold type are regulated for proficiency testing by CMS. Laboratories enrolling in programs to satisfy CMS requirements for PT are responsible for ensuring they are testing five samples, three times per year.

 $<sup>\</sup>checkmark$  Program is included in our A2LA scope of accreditation.

# **IMMUNOHEMATOLOGY**

IMMUNOHEMATOLOGY	1st Event	2nd Event	3rd Event
Ship Dates	March 25	July 29	November 18
Replacement Deadline	April 2	August 6	November 26
PT Results Due Date	April 10	August 14	December 4
Verification Due Date	April 17	August 21	December 11
Evaluations Available Online	April 30	September 3	December 24



#### **IMMUNOHEMATOLOGY**

# ABO/Rh

# **Program Description**

3 mL - 4% cell suspensions for ABO/Rh testing.

#### **Program Information**

511 ABO/Rh✓

#### **Analytes**

**ABO Group ABO Subgroup** D (Rho) Type

**Format Shipping Dates** 

Mar. 25, Jul. 29, Nov. 18 5 samples x 3 shipments

# **Antibody Elution**

#### **Program Description**

2 mL - 50% cell suspensions for antibody elution for non-ABO antibody testing.

# **Program Information**

516 Antibody Elution ✓

#### **Analytes**

**Antibody Elution** 

✓ Program is included in our A2LA scope of accreditation.

**Shipping Dates Format** Mar. 25, Nov. 18 2 samples x 2 shipments

All analytes in bold type are regulated for proficiency testing by CMS. Laboratories enrolling in programs to satisfy CMS requirements for PT are responsible for ensuring they are testing five samples, three times per year.



<sup>✓</sup> Program is included in our A2LA scope of accreditation.

# Antibody Titer - A

#### **Program Description**

2 mL serum for Anti-A titer. One 3 mL red cell sample (4% suspension) to be used as titer cell.

#### **Program Information**

519 Antibody Titer - A

#### **Analytes**

Anti-A (IgM and IgG) titer

✓ Program is included in our A2LA scope of accreditation.

**Format** 

1 samples x 2 shipments

**Shipping Dates** 

Mar. 25, Nov. 18

# **Antibody Titer - D**

#### **Program Description**

2 mL serum for anti-D titer. One 3 mL red cell sample (4% suspension) to be used as titer cell.

# **Program Information**

520 Antibody Titer - D ✓

#### **Analytes**

Anti-D titer

✓ Program is included in our A2LA scope of accreditation.

**Format** 

1 samples x 2 shipments

**Shipping Dates** 

Mar. 25, Nov. 18

All analytes in bold type are regulated for proficiency testing by CMS. Laboratories enrolling in programs to satisfy CMS requirements for PT are responsible for ensuring they are testing five samples, three times per year.

# **Antibody Titer - AD**

#### **Program Description**

2 mL serum - One sample each for anti-A and anti-D titer and one 3 mL red cell sample (4% suspension) to be used as titer cell.

#### **Program Information**

521 Antibody Titer - AD ✓

#### **Analytes**

Anti-A (IgM and IgG) titer Anti-D titer

**Format Shipping Dates** 

Mar. 25, Nov. 18 2 samples x 2 shipments

# **Automated Blood Bank**

#### **Program Description**

Includes five 4 mL tubes of CPD anticoagulated whole blood. One 2 mL donor red cell suspension is included for compatibility testing and antigen typing which are compatible with Bio-Rad, Grifols, Immucor, and Ortho blood bank analyzers.

# **Program Information**

Automated Blood Bank \( \square 517

E17 Automated Blood Bank - Verification Program

#### **Analytes**

**ABO Group Antibody Screen** D (Rho) Type

**ABO Subgroup Antigen Typing Antibody Identification Compatibility Testing** 

**Format Shipping Dates** 

3 shipments Mar. 25, Jul. 29, Nov. 18



<sup>✓</sup> Program is included in our A2LA scope of accreditation.

<sup>✓</sup> Program is included in our A2LA scope of accreditation.

#### **Automated Blood Bank with Electronic Crossmatch**

#### **Program Description**

Includes five 4 mL tubes of CPD anticoagulated whole blood. One 2 mL donor red cell suspension is included for compatibility testing and antigen typing which are compatible with Bio-Rad, Grifols, Immucor, and Ortho blood bank analyzers. In addition, two donor red cell suspensions with corresponding simulated ISBT donor unit labels are included for electronic crossmatch.

#### **Program Information**

537 Automated Blood Bank with Electronic Crossmatch

#### **Analytes**

ABO Group Antibody Screen D (Rho) Type

ABO Subgroup Antigen Typing Electronic Crossmatch

Antibody Identification Compatibility Testing

Format Shipping Dates
3 shipments Mar. 25, Jul. 29, Nov. 18

#### **Blood Bank**

#### **Program Description**

Includes five 2 mL samples of a 4% red cell suspension and five 3 mL samples of corresponding serum. One 2 mL donor red cell suspension is included for compatibility testing and antigen typing. For Automated Blood Bank see #517/E17 on page 123.

# **Program Information**

512 Blood Bank

E12 Blood Bank - Verification Program

# **Analytes**

ABO Group Antibody Screen D (Rho) type

ABO Subgroup Antigen Typing

Antibody Identification Compatibility Testing

Format Shipping Dates
3 shipments Mar. 25, Jul. 29, Nov. 18

All analytes in bold type are regulated for proficiency testing by CMS. Laboratories enrolling in programs to satisfy CMS requirements for PT are responsible for ensuring they are testing five samples, three times per year.

<sup>✓</sup> Program is included in our A2LA scope of accreditation.

<sup>✓</sup> Program is included in our A2LA scope of accreditation.

# **Blood Bank with Electronic Crossmatch**

#### **Program Description**

Includes five 2 mL samples of a 4% red cell suspension and five 3 mL samples of corresponding serum. One 2 mL donor red cell suspension is included for compatibility testing and antigen typing. In addition, two donor red cell suspensions with corresponding simulated ISBT donor unit labels are included for electronic crossmatch. For Automated Blood Bank with Electronic Crossmatch see #537 on page 124.

#### **Program Information**

532 Blood Bank with Electronic Crossmatch

#### **Analytes**

ABO Group Antibody Screen D (Rho) Type

ABO Subgroup Antigen Typing Electronic Crossmatch

Antibody Identification Compatibility Testing

Format Shipping Dates

3 shipments Mar. 25, Jul. 29, Nov. 18

#### DAT

# **Program Description**

1 mL - 4% cell suspensions for DAT.

# **Program Information**

514 DAT <

E14 DAT - Verification Program

# **Analytes**

**Direct Antiglobulin Testing** 

✓ Program is included in our A2LA scope of accreditation.

#### **Format**

2 samples x 3 shipments Mar. 25, Jul. 29, Nov. 18



**Shipping Dates** 

<sup>✓</sup> Program is included in our A2LA scope of accreditation.

#### **DAT** - Automated

#### **Program Description**

 $4\,\text{mL}$  - 15% red cell suspensions for automated DAT methods.

# **Program Information**

534 DAT - Automated ✓

#### **Analytes**

**Direct Antiglobulin Testing** 

✓ Program is included in our A2LA scope of accreditation.

#### **Format**

2 samples x 3 shipments

#### **Shipping Dates**

Mar. 25, Jul. 29, Nov. 18

#### **Educational Blood Bank**

#### **Program Description**

One case study - Sample volume varies by event. 1-2 serum samples and/or 1-2 red cell samples for special challenges that may include ABO Group, D (Rho) Type, Antibody Screen, Antibody Identification, Antigen Typing, or Compatibility Testing.

# **Program Information**

518 Educational Blood Bank ✓

#### **Analytes**

ABO Group Antibody Screen Compatibility Testing
Antibody Identification Antigen Typing D (Rho) Type

Format Shipping Dates

3 shipments Mar. 25, Jul. 29, Nov. 18

All analytes in bold type are regulated for proficiency testing by CMS. Laboratories enrolling in programs to satisfy CMS requirements for PT are responsible for ensuring they are testing five samples, three times per year.

<sup>✓</sup> Program is included in our A2LA scope of accreditation.

# **Fetal RBC**

#### **Program Description**

2 mL simulated whole blood - For fetal screen, Kleihauer-Betke, and flow cytometry.

# **Program Information**

515 Fetal RBC ✓

# **Analytes**

Fetal Screen Hemoglobin F, quantitative

**Format Shipping Dates** 

Mar. 25, Jul. 29, Nov. 18 2 samples x 3 shipments

# **Rh Slide Test**

#### **Program Description**

0.5 mL - 35-45% cell suspensions for sites that use slide methodology or Eldoncards for Rh typing.

# **Program Information**

513 Rh Slide Test 🗸

# **Analytes**

D (Rho) Type

**Format** 

Mar. 25, Jul. 29, Nov. 18 5 samples x 3 shipments



**Shipping Dates** 

<sup>✓</sup> Program is included in our A2LA scope of accreditation.

<sup>✓</sup> Program is included in our A2LA scope of accreditation.

# COMPETENCY



**Innovative Solutions.** 

Technical Excellence.

# **Competency Offerings Now Available**

One of the top citations that laboratories receive during an inspection is the lack of competency assessment documentation. API can help laboratories meet this requirement. Our new Competency Programs provide tools to assist with evaluating and documenting the competency of testing personnel. These tools can be utilized in conjunction with the laboratory's established standards to meet the required elements of competency.

**Included in Competency Programs:** 

- Frequent ship dates available to help laboratories stay up to date with competency assessments
- Observation checklists and quizzes to help laboratories ensure they have appropriate documentation to meet the required six elements of competency
- Samples with peer group data comparisons for direct observation of multiple personnel to ensure all members of the laboratory team can demonstrate accurate and reliable patient testing

Let API's Competency Programs provide a pathway for your laboratory to identify quality improvement opportunities, assess workforce development needs, and demonstrate reliable patient testing.

# **Blood Cell Identification - Competency**

#### **Program Description**

One virtual Wright stained peripheral blood smear for blood cell identification. The case study will include 5 annotated cells/objects for identification with a manual 100 WBC differential.

#### **Program Information**

Q24 Blood Cell ID - Competency

#### **Analytes**

**Blood Cell Identification** Manual Differential

**Format Shipping Dates** 

1 virtual image Available upon request

# **Blood Gas - Competency**

#### **Program Description**

Ten identical 3 mL ampules - For combination blood gas/electrolyte analyzers.

#### **Program Information**

Q11 Blood Gas - Competency

#### **Analytes**

BUN Lactate Potassium Calcium, ionized Magnesium, ionized Sodium Chloride tCO<sub>2</sub>  $pCO_2$ 

Creatinine pН Glucose  $pO_2$ 

**Format Shipping Dates** 

10 samples Available upon request

# **Body Fluid Microscopy - Competency**

# **Program Description**

Virtual images for the identification of crystals and other formed elements/cells in pleural, peritoneal, or pericardial fluid.

# **Program Information**

Q13 Body Fluid Microscopy - Competency

# **Analytes**

Identification of formed elements

**Format Shipping Dates** 

Available upon request 2 - 5 targets



# **CSF - Competency**

#### **Program Description**

Virtual images for the identification of crystals and other formed elements/cells in CSF.

#### **Program Information**

Q14 CSF - Competency

#### **Analytes**

Identification of formed elements

**Format** 

2 - 5 targets

**Shipping Dates** 

Available upon request

# **Fecal Occult Blood - Competency**

#### **Program Description**

One 1.5 mL positive simulated stool sample - For guaiac or immunoassay methods.

#### **Program Information**

Q22 Fecal Occult Blood - Competency

#### **Analytes**

Fecal Occult Blood

**Format** 

1 sample

**Shipping Dates** 

Available upon request

# Fern Test - Competency

# **Program Description**

Two virtual images for the presence or absence of ferning.

#### **Program Information**

Q28 Fern Test - Competency

#### **Analytes**

Fern Test

#### **Format**

2 virtual images

**Shipping Dates** 

Available upon request

# **Gram Stain - Competency**

#### **Program Description**

Two virtual images of Gram stained direct smears from various sources such as blood, sputum, CSF, and wound.

# **Program Information**

Q35 Gram Stain - Competency

#### **Analytes**

Gram Stain Sputum Quality Stain Quality Stain Quality

Leukocytes

Format Shipping Dates

2 virtual images Available upon request

# **Group A Strep Antigen - Competency**

#### **Program Description**

Ten positive swabs - For rapid Group A Strep antigen detection kits. Program not compatible with molecular methods.

# **Program Information**

Q32 Group A Strep Antigen - Competency

#### **Analytes**

Group A Strep Antigen

Format Shipping Dates

10 samples Available upon request



# i-STAT Chemistry - Competency

#### **Program Description**

Ten identical 3 mL ampules - For i-STAT analyzers.

# **Program Information**

Q12 i-STAT Chemistry - Competency

# **Analytes**

Calcium, ionized Hemoglobin Potassium Sodium Chloride Lactate Creatinine pCO<sub>2</sub> tCO<sub>2</sub>

Glucose рΗ Urea Nitrogen (BUN)

Hematocrit  $pO_2$ 

**Format Shipping Dates** 

10 samples Available upon request

# Influenza A&B - Competency

# **Program Description**

One 1 mL influenza A positive liquid sample and one 1 mL influenza B positive liquid sample - For antigen detection kits and most molecular methods.

# **Program Information**

Q31 Influenza A&B - Competency

# **Analytes**

Influenza A Influenza B

**Format Shipping Dates** 

2 samples Available upon request

# **RSV - Competency**

#### **Program Description**

One 1 mL RSV positive liquid sample - For antigen detection kits and most molecular methods.

#### **Program Information**

Q33 RSV - Competency

#### **Analytes**

**RSV** 

**Format** 

1 sample

**Shipping Dates** 

Available upon request

# SARS-CoV-2 liquid (molecular) - Competency

#### **Program Description**

One 1.5 mL positive liquid sample. Contains the whole genome, providing sequence targets compatible with liquid based molecular assays. Includes variants of concern.

#### **Program Information**

Q34 SARS-CoV-2 liquid (molecular) - Competency

#### **Analytes**

SARS-CoV-2

**Format** 

1 sample

**Shipping Dates** 

Available upon request

# **Sperm - Competency**

# **Program Description**

Two virtual images for the presence or absence of sperm.

# **Program Information**

Q27 Sperm - Competency

# **Analytes**

Sperm

#### **Format**

2 virtual images

**Shipping Dates** 

Available upon request

# **Synovial Fluid - Competency**

#### **Program Description**

Virtual images for the identification of crystals and other formed elements/cells in synovial fluid.

#### **Program Information**

Q15 Synovial Fluid - Competency

# **Analytes**

Identification of formed elements

Format Shipping Dates

2 - 5 targets Available upon request

# **Urinalysis & HCG - Competency**

#### **Program Description**

One 10 mL urine - For dipstick analysis and urine hCG methods.

#### **Program Information**

Q21 Urinalysis & HCG - Competency

# **Analytes**

Bilirubin HCG Protein

Bilirubin, confirmatoryKetonesProtein, confirmatoryBlood/HemoglobinLeukocyte EsteraseReducing SubstanceCreatinineNitriteSpecific GravityGlucosepHUrobilinogen

Format Shipping Dates

1 sample Available upon request

# **Urine Sediment - Competency**

#### **Program Description**

Two virtual images for identification of formed elements in urine sediment.

# **Program Information**

Q26 **Urine Sediment - Competency** 

# **Analytes**

Identification of formed elements

**Format** 

2 virtual images

**Shipping Dates** 

Available upon request

# **Vaginal Wet Prep - Competency**

#### **Program Description**

Two virtual images of Vaginal Wet Prep and two virtual images of Vaginal Wet Prep with KOH.

# **Program Information**

Q25 Vaginal Wet Prep - Competency

# **Analytes**

Vaginal Wet Prep

Vaginal Wet Prep (KOH)

**Format** 

4 virtual images

**Shipping Dates** 

Available upon request



# **CE Credits, Automated Results,** and Other Products and Services

#### **Free Continuing Education Credits**

Physicians, medical technologists, and technicians enrolled with API are eligible to earn FREE continuing education credit through online self-assessment activities offered in conjunction with the American Society for Clinical Pathology (ASCP). The number of credits that can be earned depends on individual participation. For more information, go to our website at api-pt.com and select "Learn More" under the Continuing Education heading, or call us at 800-333-0958 to speak with a Customer Service Representative.

#### **API DataDirect**

Using their own laboratory information system (LIS) or middleware, laboratories may now transmit proficiency testing results directly to API, a process that revolutionizes proficiency testing for clinical laboratories. No more manual data entry, no more clerical errors, no new technology systems to purchase, and no additional fees! Data-Direct is easy to use and saves time! Contact us at DataDirect@api-pt.com or call us for a demonstration.

# **Remedial Proficiency Testing**

Remedial proficiency testing is a service API offers to those who need to test specimens in addition to regular proficiency testing. This is usually required when a laboratory has had poor performance on a particular analyte in two of three test events. If your laboratory encounters a need for this service (which includes a written performance evaluation), call to speak with a Technical Specialist for more details. Remedial evaluations are not included in our A2LA scope of accreditation.

# **Troubleshooting Samples**

Occasionally, laboratories wish to re-test a proficiency testing sample as part of a corrective action plan. Most API samples are available for this purpose at a nominal charge. Our Technical Specialists can give you further information.

#### **Supplemental Products**

957 API Binder with Tabs 958 Tabs only

# Verification Programs for Multiple Instruments

CLIA regulations state that if a laboratory uses multiple methods to test an analyte they must designate one instrument/method as primary for the proficiency event and test the PT samples using that instrument/method. Laboratories are not to test proficiency samples during the PT event with more than one instrument unless that is how they test all patient specimens. This restriction also applies to non-regulated analytes and to analytes categorized as waived under CLIA.

Laboratories may test proficiency samples with multiple instruments/methods after the PT due date. API's Verification programs offer the convenience of using proficiency samples and statistics to verify secondary instruments and methods, while remaining compliant with CLIA regulations. Verification samples are shipped along with PT samples. Laboratories are directed to test after the PT due date and submit results for verification samples online. Verification evaluations are available online, when the evaluations for proficiency programs are released.

Where available, verification programs are listed in the main body of the catalog along with regular PT programs. Scores from verification programs are not reported to regulatory agencies such as CMS, CAP, or The Joint Commission. Verification programs are not included in our A2LA scope of accreditation.

# Outstanding Online Features and Services

Paperless Proficiency Testing has unique features that can help you manage your proficiency testing more efficiently. Visit www.api-pt.com to learn more!

- Email is sent with shipping dates, package tracking information, and when your evaluation is ready.
- Submit, review, and print results online.
- DataDashboard trends performance over the most recent six test events.

• Free Continuing Education credits.

• Management reports for multiple labs.



Program / Analyte	Page
♦ 1-25-(OH)2 Vitamin D (D3)	25
♦ 11-Deoxycortisol	25
► 17-OH-Progesterone	25
O 6-Acetylmorphine	35
A	
○ ABO Group (♦ ABO Subgroup typing)	121, 123-126
O Acetaminophen	30, 35
♦ Acetone	11
O Acid Fast Smears	88
► ACTH	25
O Activated Clotting Time	55, 57-59
O Adenovirus	99
O Affirm VP	72
♦ AKI Risk Score (IGFBP-7 * TIMP-2)	32
○ Albumin (► CSF, ♦ body fluid)	19, 20, 32
O Alcohol	11, 35
○ Alkaline Phosphatase (◊ body fluid)	19, 20, 32
O Alpha-1-Antitrypsin	112
O Alpha-fetoprotein	18, 19
O ALT (SGPT)	18-20
O Amikacin	30
► Amitriptyline	29
♦ Ammonia	11
♦ Amniotic Fluid pH	12
O Amphetamines	35
O Amylase (♦ body fluid)	19, 20, 32, 35
O ANA	107
► Androstenedione	25
♦ Anti-CCP	108
♦ Anti-DGP (quant, screen, IgG qual, ► IgA	qual) 109
♦ Anti-DGP/tTG, screen (IgA & IgG)	109
O Anti-DNA (ds, ss)	107
♦ Anti-gliadin Antibody, qual, quant (IgA &	IgG) 109
O Anti-HAV (\$\phi\ total)	119
O Anti-HBc (total and IgM)	119
► Anti-HBe	110
O Anti-HBs, qualitative (\$\phi\$ quantitative)	119
O Anti-HCV	115, 119

O Anti-HIV-1 and 2	119
O Anti-HIV-1/2 / p24 Antigen	115, 119
O Anti-HIV Confirmatory	119
♦ Anti-Jo-1	116
► Anti-Mullerian Hormone	12
O Anti-RNP	107
♦ Anti-Scl-70	116
O Anti-Sm	107
O Anti-SSA and SSB	107
O Anti-Streptolysin O (\$\diter)	108, 111
► Anti-tTG Antibody, IgA, qual & quant	109
♦ Anti-tTG Antibody, IgG, qual & quant	109
♦ Anti-Xa	59
♦ Antibody Elution	121
O Antibody Identification and Screen	123-126
♦ Antibody Titer - A	122, 123
♦ Antibody Titer - D	122, 123
♦ Antichromatin Antibody	107
► Antifungal Susceptibility	91
♦ Antigen Typing	123-126
O Antimycobacterial Susceptibility	89
► Antisperm Antibody	51
♦ Antithrombin III Activity	56
O Apolipoprotein A1, B	13
O APTT (\$ Heparin Assay)	56, 58, 59
O AST (SGOT)	18-20
O Automated Blood Bank	123, 124
O Automated Differential	38-42
♦ Automated Urine Microscopy	63
В	
♦ Bacterial Vaginosis	73, 79
O Barbiturates	35
O Benzodiazepines	35
O Beta-2 Microglobulin	31
O Beta-hydroxybutyrate	13
O Bilirubin, direct & total (\$\display\$ body fluid)	18-20, 27, 32
O Bilirubin, urine (\$ confirmatory)	66, 67, 69
O Blood Cell Identification (♦ #259 Advance	ced) 43

O Blood Culture O Blood Gas (► Magnesium, ionized, ◊ tC O Blood/Hemoglobin, urine O Blood Oximetry O Blood Parasites O Blood Pathogen Panel (◊ resistance general parasites) O BNP (► #920-only accepted for wvd. method ◊ Body Fluid Cell Count ◊ Body Fluid Chemistry ◊ Body Fluid Crystals ◊ Body Fluid Microscopy O Bordetella pertussis/parapertussis O Buprenorphine O BUN (◊ body fluid)  C C C C. difficile Toxin or Antigen (◊ toxin) O CO₂ O CA 125 O CA 15-3 O CA 19-9 O CA 27.29 ► Calfeine ► Calcitonin O Calcium, ionized O Campylobacter O Candida (◊ #376 Vaginal Panel) O Carbamazepine ◊ Carbapenem-resistant Organisms O Carboxyhemoglobin	66, 67, 69 16 92 nes) 100
O Blood/Hemoglobin, urine O Blood Oximetry O Blood Parasites O Blood Pathogen Panel (◊ resistance ger O BNP (▶ #920-only accepted for wvd. method ◊ Body Fluid Cell Count ◊ Body Fluid Chemistry ◊ Body Fluid Differential ◊ Body Fluid Microscopy O Bordetella pertussis/parapertussis O Buprenorphine O BUN (◊ body fluid)  C O C. difficile Toxin or Antigen (◊ toxin) O CO₂ O CA 125 O CA 125 O CA 19-9 O CA 27.29 ▶ Caffeine ▶ Calcitonin O Calcium (◊ body fluid) O Calcium, ionized O Campylobacter O Candida (◊ #376 Vaginal Panel) O Carbamazepine ◊ Carbapenem-resistant Organisms	66, 67, 69  16  92  nes) 100  ods) 17  37, 44, 45  32  46  46  44, 45  74  35
O Blood Oximetry O Blood Parasites O Blood Pathogen Panel (♦ resistance ger O BNP (▶ #920-only accepted for wvd. method ♦ Body Fluid Cell Count ♦ Body Fluid Chemistry ♦ Body Fluid Differential ♦ Body Fluid Microscopy O Bordetella pertussis/parapertussis O Buprenorphine O BUN (♦ body fluid)  C O C. difficile Toxin or Antigen (♦ toxin) O CO₂ O CA 125 O CA 15-3 O CA 19-9 O CA 27.29 ▶ Caffeine ▶ Calcitonin O Calcium (♦ body fluid) O Calcium, ionized O Campylobacter O Candida (♦ #376 Vaginal Panel) O Carbamazepine ♦ Carbapenem-resistant Organisms	16 92 nes) 100 ods) 17 37, 44, 45 32 46 46 46 44, 45 74
O Blood Parasites O Blood Pathogen Panel (◊ resistance geresistance geresistance) D BNP (▶ #920-only accepted for wvd. methods) D Body Fluid Cell Count D Body Fluid Chemistry D Body Fluid Crystals D Body Fluid Differential D Body Fluid Microscopy D Bordetella pertussis/parapertussis D Buprenorphine D BUN (◊ body fluid) D C C C. difficile Toxin or Antigen (◊ toxin) D CO2 D CA 125 D CA 15-3 D CA 19-9 D CA 27.29 D Caffeine D Calcitonin D Calcium (◊ body fluid) D Calcium, ionized D Campylobacter D Candida (◊ #376 Vaginal Panel) D Carbamazepine D Carbapenem-resistant Organisms	92 nes) 100 ods) 17 37, 44, 45 32 46 46 44, 45 74 35
O Blood Pathogen Panel (◊ resistance ger O BNP (▶ #920-only accepted for wvd. method ◊ Body Fluid Cell Count ◊ Body Fluid Chemistry ◊ Body Fluid Differential ◊ Body Fluid Microscopy O Bordetella pertussis/parapertussis O Buprenorphine O BUN (◊ body fluid)  C C C. difficile Toxin or Antigen (◊ toxin) O CO₂ O CA 125 O CA 15-3 O CA 19-9 O CA 27.29 ▶ Caffeine ▶ Calcitonin O Calcium (◊ body fluid) O Calcium, ionized O Campylobacter O Candida (◊ #376 Vaginal Panel) O Carbamazepine ◊ Carbapenem-resistant Organisms	nes) 100 ods) 17 37, 44, 45 32 46 44, 45 74 35
O BNP (► #920-only accepted for wvd. method  ◆ Body Fluid Cell Count  ◆ Body Fluid Chemistry  ◆ Body Fluid Differential  ◆ Body Fluid Microscopy  ○ Bordetella pertussis/parapertussis  ○ Buprenorphine  ○ BUN (♦ body fluid)  • C  ○ C. difficile Toxin or Antigen (♦ toxin)  ○ CO₂  ○ CA 125  ○ CA 15-3  ○ CA 19-9  ○ CA 27.29  ► Caffeine  ► Calcitonin  ○ Calcium (♦ body fluid)  ○ Calcium, ionized  ○ Campylobacter  ○ Candida (♦ #376 Vaginal Panel)  ○ Carbamazepine  ♦ Carbapenem-resistant Organisms	ods) 17 37, 44, 45 32 46 46 44, 45 74 35
<ul> <li>♦ Body Fluid Cell Count</li> <li>♦ Body Fluid Chemistry</li> <li>♦ Body Fluid Crystals</li> <li>♦ Body Fluid Differential</li> <li>♦ Body Fluid Microscopy</li> <li>○ Bordetella pertussis/parapertussis</li> <li>○ Buprenorphine</li> <li>○ BUN (♦ body fluid)</li> <li>C</li> <li>○ C. difficile Toxin or Antigen (♦ toxin)</li> <li>○ CO₂</li> <li>○ CA 125</li> <li>○ CA 15-3</li> <li>○ CA 19-9</li> <li>○ CA 27.29</li> <li>▶ Caffeine</li> <li>▶ Calcitonin</li> <li>○ Calcium (♦ body fluid)</li> <li>○ Calcium, ionized</li> <li>○ Campylobacter</li> <li>○ Candida (♦ #376 Vaginal Panel)</li> <li>○ Carbamazepine</li> <li>♦ Carbapenem-resistant Organisms</li> </ul>	37, 44, 45 32 46 46 44, 45 74 35
<ul> <li>♦ Body Fluid Chemistry</li> <li>♦ Body Fluid Differential</li> <li>♦ Body Fluid Microscopy</li> <li>○ Bordetella pertussis/parapertussis</li> <li>○ Buprenorphine</li> <li>○ BUN (♦ body fluid)</li> <li>C</li> <li>○ C. difficile Toxin or Antigen (♦ toxin)</li> <li>○ CO₂</li> <li>○ CA 125</li> <li>○ CA 15-3</li> <li>○ CA 19-9</li> <li>○ CA 27.29</li> <li>▶ Caffeine</li> <li>▶ Calcitonin</li> <li>○ Calcium (♦ body fluid)</li> <li>○ Calcium, ionized</li> <li>○ Campylobacter</li> <li>○ Candida (♦ #376 Vaginal Panel)</li> <li>○ Carbamazepine</li> <li>♦ Carbapenem-resistant Organisms</li> </ul>	32 46 46 44, 45 74 35
<ul> <li>♦ Body Fluid Crystals</li> <li>♦ Body Fluid Microscopy</li> <li>○ Bordetella pertussis/parapertussis</li> <li>○ Buprenorphine</li> <li>○ BUN (♦ body fluid)</li> <li>C</li> <li>○ C. difficile Toxin or Antigen (♦ toxin)</li> <li>○ CO<sub>2</sub></li> <li>○ CA 125</li> <li>○ CA 15-3</li> <li>○ CA 19-9</li> <li>○ CA 27.29</li> <li>► Caffeine</li> <li>► Calcitonin</li> <li>○ Calcium (♦ body fluid)</li> <li>○ Calcium, ionized</li> <li>○ Campylobacter</li> <li>○ Candida (♦ #376 Vaginal Panel)</li> <li>○ Carbamazepine</li> <li>♦ Carbapenem-resistant Organisms</li> </ul>	46 46 44, 45 74 35
<ul> <li>♦ Body Fluid Differential</li> <li>♦ Body Fluid Microscopy</li> <li>○ Bordetella pertussis/parapertussis</li> <li>○ Buprenorphine</li> <li>○ BUN (♦ body fluid)</li> <li>C</li> <li>○ C. difficile Toxin or Antigen (♦ toxin)</li> <li>○ CO<sub>2</sub></li> <li>○ CA 125</li> <li>○ CA 15-3</li> <li>○ CA 19-9</li> <li>○ CA 27.29</li> <li>▶ Caffeine</li> <li>▶ Calcitonin</li> <li>○ Calcium (♦ body fluid)</li> <li>○ Calcium, ionized</li> <li>○ Campylobacter</li> <li>○ Candida (♦ #376 Vaginal Panel)</li> <li>○ Carbamazepine</li> <li>♦ Carbapenem-resistant Organisms</li> </ul>	46 44, 45 74 35
<ul> <li>♦ Body Fluid Microscopy</li> <li>○ Bordetella pertussis/parapertussis</li> <li>○ Buprenorphine</li> <li>○ BUN (♦ body fluid)</li> <li>C</li> <li>○ C. difficile Toxin or Antigen (♦ toxin)</li> <li>○ CO₂</li> <li>○ CA 125</li> <li>○ CA 15-3</li> <li>○ CA 19-9</li> <li>○ CA 27.29</li> <li>▶ Caffeine</li> <li>▶ Calcitonin</li> <li>○ Calcium (♦ body fluid)</li> <li>○ Calcium, ionized</li> <li>○ Campylobacter</li> <li>○ Candida (♦ #376 Vaginal Panel)</li> <li>○ Cannabinoids</li> <li>○ Carbamazepine</li> <li>♦ Carbapenem-resistant Organisms</li> </ul>	44, 45 74 35
O Bordetella pertussis/parapertussis O Buprenorphine O BUN (◊ body fluid)  C O C. difficile Toxin or Antigen (◊ toxin) O CO₂ O CA 125 O CA 15-3 O CA 19-9 O CA 27.29  ▶ Caffeine ▶ Calcitonin O Calcium (◊ body fluid) O Calcium, ionized O Campylobacter O Candida (◊ #376 Vaginal Panel) O Carbamazepine ◊ Carbapenem-resistant Organisms	74 35
O Buprenorphine O BUN (◊ body fluid)  C O C. difficile Toxin or Antigen (◊ toxin) O CO₂ O CA 125 O CA 15-3 O CA 19-9 O CA 27.29  ► Caffeine ► Calcitonin O Calcium (◊ body fluid) O Calcium, ionized O Campylobacter O Candida (◊ #376 Vaginal Panel) O Carbamazepine ◊ Carbapenem-resistant Organisms	35
O BUN (♦ body fluid)  C  O C. difficile Toxin or Antigen (♦ toxin)  O CO₂  O CA 125  O CA 15-3  O CA 19-9  O CA 27.29  ► Caffeine  ► Calcitonin  O Calcium (♦ body fluid)  O Calcium, ionized  O Campylobacter  O Candida (♦ #376 Vaginal Panel)  O Carbamazepine  ♦ Carbapenem-resistant Organisms	
C  ○ C. difficile Toxin or Antigen (◊ toxin)  ○ CO₂  ○ CA 125  ○ CA 15-3  ○ CA 19-9  ○ CA 27.29  ▶ Caffeine  ▶ Calcitonin  ○ Calcium (◊ body fluid)  ○ Calcium, ionized  ○ Campylobacter  ○ Candida (◊ #376 Vaginal Panel)  ○ Carbamazepine  ◊ Carbapenem-resistant Organisms	14, 18-20, 24, 32
<ul> <li>○ C. difficile Toxin or Antigen (◊ toxin)</li> <li>○ CO₂</li> <li>○ CA 125</li> <li>○ CA 15-3</li> <li>○ CA 19-9</li> <li>○ CA 27.29</li> <li>► Caffeine</li> <li>► Calcitonin</li> <li>○ Calcium (◊ body fluid)</li> <li>○ Calcium, ionized</li> <li>○ Campylobacter</li> <li>○ Candida (◊ #376 Vaginal Panel)</li> <li>○ Cannabinoids</li> <li>○ Carbamazepine</li> <li>◊ Carbapenem-resistant Organisms</li> </ul>	
O CO₂ O CA 125 O CA 15-3 O CA 19-9 O CA 27.29  ► Caffeine  ► Calcitonin O Calcium (◊ body fluid) O Calcium, ionized O Campylobacter O Candida (◊ #376 Vaginal Panel) O Carbamazepine ◊ Carbapenem-resistant Organisms	
<ul> <li>○ CA 125</li> <li>○ CA 15-3</li> <li>○ CA 19-9</li> <li>○ CA 27.29</li> <li>► Calcitonin</li> <li>○ Calcium (◊ body fluid)</li> <li>○ Calcium, ionized</li> <li>○ Campylobacter</li> <li>○ Candida (◊ #376 Vaginal Panel)</li> <li>○ Cannabinoids</li> <li>○ Carbamazepine</li> <li>◊ Carbapenem-resistant Organisms</li> </ul>	74
<ul> <li>○ CA 15-3</li> <li>○ CA 19-9</li> <li>○ CA 27.29</li> <li>▶ Caffeine</li> <li>▶ Calcitonin</li> <li>○ Calcium (◊ body fluid)</li> <li>○ Calcium, ionized</li> <li>○ Campylobacter</li> <li>○ Candida (◊ #376 Vaginal Panel)</li> <li>○ Cannabinoids</li> <li>○ Carbamazepine</li> <li>◊ Carbapenem-resistant Organisms</li> </ul>	18-20
<ul> <li>○ CA 19-9</li> <li>○ CA 27.29</li> <li>▶ Caffeine</li> <li>▶ Calcitonin</li> <li>○ Calcium (◊ body fluid)</li> <li>○ Calcium, ionized</li> <li>○ Campylobacter</li> <li>○ Candida (◊ #376 Vaginal Panel)</li> <li>○ Cannabinoids</li> <li>○ Carbamazepine</li> <li>◊ Carbapenem-resistant Organisms</li> </ul>	31
<ul> <li>○ CA 27.29</li> <li>▶ Caffeine</li> <li>▶ Calcitonin</li> <li>○ Calcium (◊ body fluid)</li> <li>○ Calcium, ionized</li> <li>○ Campylobacter</li> <li>○ Candida (◊ #376 Vaginal Panel)</li> <li>○ Cannabinoids</li> <li>○ Carbamazepine</li> <li>◊ Carbapenem-resistant Organisms</li> </ul>	31
<ul> <li>▶ Caffeine</li> <li>▶ Calcitonin</li> <li>○ Calcium (◊ body fluid)</li> <li>○ Calcium, ionized</li> <li>○ Campylobacter</li> <li>○ Candida (◊ #376 Vaginal Panel)</li> <li>○ Cannabinoids</li> <li>○ Carbamazepine</li> <li>◊ Carbapenem-resistant Organisms</li> </ul>	31
<ul> <li>▶ Calcitonin</li> <li>○ Calcium (◊ body fluid)</li> <li>○ Calcium, ionized</li> <li>○ Campylobacter</li> <li>○ Candida (◊ #376 Vaginal Panel)</li> <li>○ Cannabinoids</li> <li>○ Carbamazepine</li> <li>◊ Carbapenem-resistant Organisms</li> </ul>	31
<ul> <li>Calcium (&gt; body fluid)</li> <li>Calcium, ionized</li> <li>Campylobacter</li> <li>Candida (&gt; #376 Vaginal Panel)</li> <li>Cannabinoids</li> <li>Carbamazepine</li> <li>Carbapenem-resistant Organisms</li> </ul>	30
<ul> <li>○ Calcium, ionized</li> <li>○ Campylobacter</li> <li>○ Candida (◊ #376 Vaginal Panel)</li> <li>○ Cannabinoids</li> <li>○ Carbamazepine</li> <li>♦ Carbapenem-resistant Organisms</li> </ul>	25
<ul> <li>Campylobacter</li> <li>Candida (\$ #376 Vaginal Panel)</li> <li>Cannabinoids</li> <li>Carbamazepine</li> <li>Carbapenem-resistant Organisms</li> </ul>	18-20, 32, 35
<ul> <li>Candida (\$ #376 Vaginal Panel)</li> <li>Cannabinoids</li> <li>Carbamazepine</li> <li>Carbapenem-resistant Organisms</li> </ul>	14, 19, 24
<ul><li>Cannabinoids</li><li>Carbamazepine</li><li>Carbapenem-resistant Organisms</li></ul>	75, 77
O Carbamazepine	72, 89, 103
♦ Carbapenem-resistant Organisms	35
O Carboxyhemoglobin	30
, 3	30 75
O Cardiac Markers	
O Carisoprodol	75
► CD3 (T Cells)	75 16
► CD4 (T Helper)	75 16 17
► CD8 (T Cytotoxic)	75 16 17 35
► CD19 (B Cells)	75 16 17 35 47

► CD45 (Leukocytes)	47
► CD56 / CD16+56 (NK Cells)	47
O CEA	25, 31
► Ceruloplasmin	112
O Chlamydia Antigen	76
O Chlamydia trachomatis	76
O Chloride (♦ CSF, body fluid) 14, 18	-20, 24, 32, 35
► Chloride, sweat	34
O Cholesterol (\$\display\$ body fluid)	18-20, 26, 32
► Cholinesterase	19
O CK-MB (quantitative, qualitative)	17
O Cocaine Metabolites	35
O Compatibility Testing (♦ Electronic Crossr	match)123-126
O Complement C3 & C4	112
► Conductivity, sweat	34
O Cortisol	18, 19
O Cotinine	35
O C-Peptide	25
O C-Reactive Protein (quantitative, qualitat	rive) 108
O C-Reactive Protein (hs)	110
O Creatine Kinase (CK)	17, 19, 20
O Creatinine (\$ body fluid, urine adult.)	14, 18-20, 24, 32-35, 66
O Cryptococcal Antigen	90
O Cryptosporidium	92
O CSF Bacterial Antigen	77
O CSF Chemistry (▶ CSF albumin, ▶ CSF Ig	gG) 32
O CSF Culture	77
► Cyclosporine	26
♦ Cystatin C	20
O Cytomegalovirus	96, 112
D	
O D (Rho) Type	121, 123-127
O D-dimer (♦ Qualitative)	17, 57
O Dermatophyte Culture	90
O DHEA-S	25
O Digoxin	30
O Direct Antiglobulin Testing (\$\displays \automated)	) 125, 126

Program / Analyte	Page
E	
O Ear/Eye Culture	77
O EDDP	35
♦ Educational Pattern ID	107
♦ Electronic Crossmatch	124, 125
O Enterovirus	96
O Estradiol	25
♦ Epstein-Barr Virus	112
► Estriol	25
♦ Ethyl Glucuronide	33
♦ Ethylene Glycol	11
F	
♦ Factor Activity	56
♦ Fecal Lactoferrin	64
♦ Fecal Occult Blood	64, 69
O Fecal WBC	65
O Fentanyl	35
O Fern Test	65
O Fetal Fibronectin	21
♦ Fetal Hemoglobin (○ whole blood)	46, 127
♦ Fetal Membranes Rupture Test	21
O Fetal Screen	127
O Ferritin	25
♦ Fibrin degradation products	57
O Fibrinogen	56
O Folate	25
O Free T3	18, 19, 30
○ Free T4	18, 19, 30
♦ Fructosamine	22
O FSH	25
G	
♦ Gabapentin	12
♦ Gastric Occult Blood	64
<b>▶</b> Gastrin	25
O GC/Group B Strep	77, 81
O Gentamicin	30
O GGT	19, 20
O GI Panel (\$\displaystyle toxins, parasites)	101
O Giardia	92

O Glucose (\$\dipprox \text{body fluid}) 14, 18-2	20, 24, 26, 32, 35, 66, 67
♦ Glucose, Whole Blood (○ Hemo	Cue) 23, 27, 28, 69
O Glycohemoglobin (HbA1c)	22, 23
O Gram Stain (\$ morphology)	77, 78
♦ Gram Stain, Direct	79
♦ Gram Stain, Vaginitis	79
O Group A Strep Antigen	69, 72, 77, 80
O Group A, C/G Strep (molecular)	85
O Group B Strep Culture	77, 81
O Group B Strep (molecular)	80
O Growth Hormone	25
Н	
O H. pylori Antibody	110
O H. pylori Antigen, Stool	81
O Haptoglobin	112
O HBeAg	110
O HBsAg	119
► HBV Viral Load	94
O HCG, urine	66-69
O HCG, serum (qualitative, quantit	tative) 29
► HCV Viral Load (◊ qualitative, g	enotyping) 94
O HDL Cholesterol	18-20, 26
O Hematocrit	14, 16, 24, 38-42, 69
O Hemoglobin	14, 16, 23, 24, 38-42, 69
O Hemoglobin F (quantitative, qua	alitative) 127
♦ Heparin Assay	59
► HIV Viral Load	94
O hMPV	96
O Homocysteine	25
O HPV (molecular) (\$\dignet\$ genotyping)	95
O HSV 1 & 2 (molecular)	95
O HSV 1 & 2 Antibody (▶ HSV-1/2)	) 111
O Hydrocodone	35
I	
O ID of Bacteria	100-103
O ID of Viruses	100-102
♦ IG#, IG%	42
○ IgA	112
♦ IgD	112

▶ IGF-1         25           ○ IgG (▶ CSF)         32, 112           ♦ IgG Subclass Proteins         112           ○ IgM, total         112           ♦ IMP         75           ♦ India Ink         90           ○ Infectious Mononucleosis         111, 113           ○ Influenza A or B         97, 99           ○ INR (♦ waived, Heparin Assay)         56, 58-61           ○ Insulin         25           ♦ IRF         40, 42           ○ Iron         19           ▶ Isopropanol         11           J         User Infection Panel (♦ resistance genes, yeast)         101           K         Kappa/Lambda ratio         112           ○ Ketones (♦ serum qual)         11, 66, 67           ○ KOH Preparation         91           ♦ KPC         75           L         0           Lactate         14, 24           ○ Lactate Acid         19, 32           ♦ Lamellar Body Count         26           ○ LDL (♦ calculated)         18-20, 26           ○ Lead         15           ○ Led         15           ○ Lediocaine         30           ○ Leyeliracetam         12           L	O IgE	109, 112
♦ IgG Subclass Proteins         112           ○ IgM, total         112           ♦ IMP         75           ♦ India Ink         90           ○ Infectious Mononucleosis         111, 113           ○ Influenza A or B         97, 99           ○ INR (◊ waived, Heparin Assay)         56, 58-61           ○ Insulin         25           ♦ IRF         40, 42           ○ Iron         19           ▶ Isopropanol         11           K           ♦ Kappa/Lambda ratio         112           ○ Ketones (◊ serum qual)         11, 66, 67           ○ KOH Preparation         91           ♦ KPC         75           L         0 Lactate         14, 24           ○ Lactate         14, 24           ○ Lactic Acid         19, 32           ♦ Lamellar Body Count         26           ○ LDH (◊ body fluid)         19, 32           ♦ Lead         15           ○ Lead         15           ○ Lead         15           ○ Leukocyte Esterase         66, 67, 69           ♦ Levetiracetam         12           ○ Lipose (◊ body fluid)         19, 32           ○ Lipoprotein (a)         13<	▶ IGF-1	25
○ IgM, total         112           ◊ IMP         75           ◊ India Ink         90           ○ Infectious Mononucleosis         111, 113           ○ Influenza A or B         97, 99           ○ INR (◊ waived, Heparin Assay)         56, 58-61           ○ Insulin         25           ♦ IRF         40, 42           ○ Iron         19           ▶ Isopropanol         11           *** Kappa/Lambda ratio         112           ○ Ketones (◊ serum qual)         11, 66, 67           ○ KOH Preparation         91           ♦ KPC         75           ▶ Lactatate         14, 24           ○ Lactic Acid         19, 32           ♦ Lamellar Body Count         26           ○ LDH (◊ body fluid)         19, 32           ♦ Lead         15           ○ Lead         15           ♦ Leukocyte Esterase         66, 67, 69           ♦ Levetiracetam         12           ♦ Lidocaine         30           ♦ Lipoprotein (a)         13           ♦ Lipoprotein (a)         13           ♦ Lyme Disease Antibody         114	○ IgG (► CSF)	32, 112
♦ IMP         75           ♦ India Ink         90           ○ Infectious Mononucleosis         111, 113           ○ Influenza A or B         97, 99           ○ INR (♦ waived, Heparin Assay)         56, 58-61           ○ Insulin         25           ♦ IRF         40, 42           ○ Iron         19           ▶ Isopropanol         11           K           ♦ Kappa/Lambda ratio         112           ○ Ketones (♦ serum qual)         11, 66, 67           ○ KOH Preparation         91           ♦ KPC         75           L         0 Lactate         14, 24           ○ Lactic Acid         19, 32           ♦ Lamellar Body Count         26           ○ LDH (♦ body fluid)         19, 32           ♦ Ledd         15           ○ Ledd         15           ♦ Legionella Antigen         82           ♦ Levetiracetam         12           ♦ Lidocaine         30           ♦ Lipoprotein (a)         13           ♦ Lipoprotein (a)         13           ♦ Lyme Disease Antibody         114	♦ IgG Subclass Proteins	112
♦ India Ink         90           ○ Infectious Mononucleosis         111, 113           ○ Influenza A or B         97, 99           ○ INR (♦ waived, Heparin Assay)         56, 58-61           ○ Insulin         25           ♦ IRF         40, 42           ○ Iron         19           ▶ Isopropanol         11           K           ♦ Kappa/Lambda ratio         112           ○ Ketones (♦ serum qual)         11, 66, 67           ○ KOH Preparation         91           ♦ KPC         75           L         14, 24           ○ Lactate         14, 24           ○ Lactic Acid         19, 32           ♦ Lamellar Body Count         26           ○ LDH (♦ body fluid)         19, 32           ♦ Lead         15           ○ Ledd         15           ♦ Legionella Antigen         82           ♦ Levetiracetam         12           ▶ Lidocaine         30           ♦ Lipose (♦ body fluid)         19, 32           ♦ Lipoprotein (a)         13           ♦ Lipoprotein (a)         13           ♦ Lyme Disease Antibody         114	O IgM, total	112
○ Inflectious Mononucleosis       111, 113         ○ Influenza A or B       97, 99         ○ INR (◊ waived, Heparin Assay)       56, 58-61         ○ Insulin       25         ◊ IRF       40, 42         ○ Iron       19         ▶ Isopropanol       11         K         ◊ Kappa/Lambda ratio       112         ○ Ketones (◊ serum qual)       11, 66, 67         ○ KOH Preparation       91         ◊ KPC       75         L       14, 24         ○ Lactate       14, 24         ○ Lactic Acid       19, 32         ◊ Lamellar Body Count       26         ○ LDH (◊ body fluid)       19, 32         ○ LDL (◊ calculated)       18-20, 26         ○ Lead       15         ○ Legionella Antigen       82         ○ Leukocyte Esterase       66, 67, 69         ◊ Levetiracetam       12         ○ LH       25         ▶ Lidocaine       30         ○ Lipase (◊ body fluid)       19, 32         ○ Lipoprotein (a)       13         ○ Lipoprotein (a)       13         ○ Lyme Disease Antibody       114	♦ IMP	75
○ Influenza A or B       97, 99         ○ INR (◊ waived, Heparin Assay)       56, 58-61         ○ Insulin       25         ◊ IRF       40, 42         ○ Iron       19         ▶ Isopropanol       11         ***********************************	♦ India Ink	90
○ INR (◊ waived, Heparin Assay)       56, 58-61         ○ Insulin       25         ◊ IRF       40, 42         ○ Iron       19         ▶ Isopropanol       11         J       101         K       Kappa/Lambda ratio       112         ○ Ketones (◊ serum qual)       11, 66, 67         ○ KOH Preparation       91         ♦ KPC       75         L       14, 24         ○ Lactate       14, 24         ○ Lactic Acid       19, 32         ♦ Lamellar Body Count       26         ○ LDH (◊ body fluid)       19, 32         ♦ Lead       15         ○ Lead       15         ○ Lead       15         ○ Ledwocyte Esterase       66, 67, 69         ♦ Levetiracetam       12         ○ Lip Lidocaine       30         ○ Lipase (◊ body fluid)       19, 32         ○ Lipoprotein (a)       13         ○ Lipoprotein (a)       13         ○ Lyme Disease Antibody       114	O Infectious Mononucleosis	111, 113
○ Insulin       25         ♦ IRF       40, 42         ○ Iron       19         ▶ Isopropanol       11         J       J         ○ Joint Infection Panel (◊ resistance genes, yeast)       101         K       Kappa/Lambda ratio       112         ○ Ketones (◊ serum qual)       11, 66, 67         ○ KOH Preparation       91         ♦ KPC       75         L       14, 24         ○ Lactate       14, 24         ○ Lactic Acid       19, 32         ♦ Lamellar Body Count       26         ○ LDH (◊ body fluid)       19, 32         ○ LDL (◊ calculated)       18-20, 26         ○ Lead       15         ○ Legionella Antigen       82         ○ Leyetiracetam       12         ○ LH       25         ▶ Lidocaine       30         ○ Lipase (◊ body fluid)       19, 32         ○ Lipoprotein (a)       13         ○ Lipoprotein (a)       13         ○ Liyme Disease Antibody       114	O Influenza A or B	97, 99
♦ IRF       40, 42         ○ Iron       19         ▶ Isopropanol       11         J       J         ♦ Joint Infection Panel (♦ resistance genes, yeast)       101         K       K         ♦ Kappa/Lambda ratio       112         ♦ Ketones (♦ serum qual)       11, 66, 67         ♠ KPC       75         L       14, 24         ♦ Lactate       14, 24         ♦ Lactic Acid       19, 32         ♦ Lamellar Body Count       26         ♦ LDH (♦ body fluid)       19, 32         ♦ Ledd       15         ♦ Legionella Antigen       82         ♦ Lewetiracetam       12         ♦ Levetiracetam       12         ♦ Lidocaine       30         ♦ Lipase (♦ body fluid)       19, 32         ♦ Lipoprotein (a)       13         ♦ Liph Disease Antibody       114	O INR (♦ waived, Heparin Assay)	56, 58-61
○ Iron       19         ▶ Isopropanol       11         J       J         ○ Joint Infection Panel (◊ resistance genes, yeast)       101         K       Kappa/Lambda ratio       112         ○ Ketones (◊ serum qual)       11, 66, 67         ○ KOH Preparation       91         ♦ KPC       75         L       14, 24         ○ Lactate       14, 24         ○ Lactic Acid       19, 32         ♦ Lamellar Body Count       26         ○ LDH (◊ body fluid)       19, 32         ○ Lead       15         ○ Lead       15         ○ Legionella Antigen       82         ○ Leukocyte Esterase       66, 67, 69         ♦ Levetiracetam       12         ○ LH       25         ▶ Lidocaine       30         ○ Lipase (◊ body fluid)       19, 32         ○ Lipoprotein (a)       13         ○ Liphium       30         ♦ LSD       35         ♦ Lyme Disease Antibody       114	O Insulin	25
▶ Isopropanol       11         Joint Infection Panel (◊ resistance genes, yeast)       101         K         ♦ Kappa/Lambda ratio       112         ○ Ketones (◊ serum qual)       11, 66, 67         ○ KOH Preparation       91         ♦ KPC       75         L       14, 24         ○ Lactate       14, 24         ○ Lactic Acid       19, 32         ♦ Lamellar Body Count       26         ○ LDH (◊ body fluid)       19, 32         ○ LDL (◊ calculated)       18-20, 26         ○ Lead       15         ○ Legionella Antigen       82         ○ Leukocyte Esterase       66, 67, 69         ♦ Levetiracetam       12         ○ LH       25         ▶ Lidocaine       30         ○ Lipase (◊ body fluid)       19, 32         ○ Lipoprotein (a)       13         ○ Lithium       30         ♦ LSD       35         ♦ Lyme Disease Antibody       114	♦ IRF	40, 42
J O Joint Infection Panel (◊ resistance genes, yeast) 101  K  ◊ Kappa/Lambda ratio 112 O Ketones (◊ serum qual) 11, 66, 67 O KOH Preparation 91 ◊ KPC 75  L O Lactate 14, 24 O Lactic Acid 19, 32 ◊ Lamellar Body Count 26 O LDH (◊ body fluid) 19, 32 O LDL (◊ calculated) 18-20, 26 O Lead 15 O Legionella Antigen 82 O Leukocyte Esterase 66, 67, 69 ◊ Levetiracetam 12 O LH 25 ▶ Lidocaine 30 O Lipase (◊ body fluid) 19, 32 O Lipoprotein (a) 13 O Lithium 30 ◊ LSD 35 ◊ Lyme Disease Antibody 114	O Iron	19
Joint Infection Panel (◊ resistance genes, yeast)       101         K         ♦ Kappa/Lambda ratio       112         ○ Ketones (◊ serum qual)       11, 66, 67         ○ KOH Preparation       91         ♦ KPC       75         L       14, 24         ○ Lactate       14, 24         ○ Lactic Acid       19, 32         ♦ Lamellar Body Count       26         ○ LDH (◊ body fluid)       19, 32         ○ Lead       15         ○ Lead       15         ○ Legionella Antigen       82         ○ Leukocyte Esterase       66, 67, 69         ♦ Levetiracetam       12         ○ LH       25         ▶ Lidocaine       30         ○ Lipase (◊ body fluid)       19, 32         ○ Lipoprotein (a)       13         ○ Lithium       30         ♦ LSD       35         ♦ Lyme Disease Antibody       114	► Isopropanol	11
K         ♦ Kappa/Lambda ratio       112         ○ Ketones (♦ serum qual)       11, 66, 67         ○ KOH Preparation       91         ♦ KPC       75         L       L         ○ Lactate       14, 24         ○ Lactic Acid       19, 32         ♦ Lamellar Body Count       26         ○ LDH (♦ body fluid)       19, 32         ○ LDL (♦ calculated)       18-20, 26         ○ Lead       15         ○ Legionella Antigen       82         ○ Leukocyte Esterase       66, 67, 69         ♦ Levetiracetam       12         ○ Lih       25         ▶ Lidocaine       30         ○ Lipase (♦ body fluid)       19, 32         ○ Lipoprotein (a)       13         ○ Lithium       30         ♦ LSD       35         ♦ Lyme Disease Antibody       114	J	
♦ Kappa/Lambda ratio       112         ○ Ketones (♦ serum qual)       11, 66, 67         ○ KOH Preparation       91         ♦ KPC       75         L         ○ Lactate       14, 24         ○ Lactic Acid       19, 32         ♦ Lamellar Body Count       26         ○ LDH (♦ body fluid)       19, 32         ○ LDL (♦ calculated)       18-20, 26         ○ Lead       15         ○ Legionella Antigen       82         ○ Leukocyte Esterase       66, 67, 69         ♦ Levetiracetam       12         ○ Lih       25         ▶ Lidocaine       30         ○ Lipase (♦ body fluid)       19, 32         ○ Lipoprotein (a)       13         ○ Lithium       30         ♦ LSD       35         ♦ Lyme Disease Antibody       114	O Joint Infection Panel (◊ resistance gen	nes, yeast) 101
○ Ketones (⋄ serum qual)       11, 66, 67         ○ KOH Preparation       91         ♦ KPC       75         L       Cuctate         ○ Lactate       14, 24         ○ Lactic Acid       19, 32         ♦ Lamellar Body Count       26         ○ LDH (⋄ body fluid)       19, 32         ○ LDL (⋄ calculated)       18-20, 26         ○ Lead       15         ○ Legionella Antigen       82         ○ Leukocyte Esterase       66, 67, 69         ♦ Levetiracetam       12         ○ LH       25         ▶ Lidocaine       30         ○ Lipase (⋄ body fluid)       19, 32         ○ Lipoprotein (a)       13         ○ Lithium       30         ♦ LSD       35         ♦ Lyme Disease Antibody       114	К	
○ KOH Preparation       91         ♦ KPC       75         L       14, 24         ○ Lactate       14, 24         ○ Lactic Acid       19, 32         ♦ Lamellar Body Count       26         ○ LDH (♦ body fluid)       19, 32         ○ LDL (♦ calculated)       18-20, 26         ○ Lead       15         ○ Legionella Antigen       82         ○ Leukocyte Esterase       66, 67, 69         ♦ Levetiracetam       12         ○ LH       25         ▶ Lidocaine       30         ○ Lipase (♦ body fluid)       19, 32         ○ Lipoprotein (a)       13         ○ Lithium       30         ♦ LSD       35         ♦ Lyme Disease Antibody       114	♦ Kappa/Lambda ratio	112
▶ KPC       75         L         ○ Lactate       14, 24         ○ Lactic Acid       19, 32         ♦ Lamellar Body Count       26         ○ LDH (♦ body fluid)       19, 32         ○ LDL (♦ calculated)       18-20, 26         ○ Lead       15         ○ Legionella Antigen       82         ○ Leukocyte Esterase       66, 67, 69         ♦ Levetiracetam       12         ○ LH       25         ▶ Lidocaine       30         ○ Lipase (♦ body fluid)       19, 32         ○ Lipoprotein (a)       13         ○ Lithium       30         ♦ LSD       35         ♦ Lyme Disease Antibody       114	○ Ketones (◊ serum qual)	11, 66, 67
L         ○ Lactate       14, 24         ○ Lactic Acid       19, 32         ♦ Lamellar Body Count       26         ○ LDH (♦ body fluid)       19, 32         ○ LDL (♦ calculated)       18-20, 26         ○ Lead       15         ○ Legionella Antigen       82         ○ Leukocyte Esterase       66, 67, 69         ♦ Levetiracetam       12         ○ LH       25         ▶ Lidocaine       30         ○ Lipase (♦ body fluid)       19, 32         ○ Lipoprotein (a)       13         ○ Lithium       30         ♦ LSD       35         ♦ Lyme Disease Antibody       114	O KOH Preparation	91
○ Lactate       14, 24         ○ Lactic Acid       19, 32         ♦ Lamellar Body Count       26         ○ LDH (♦ body fluid)       19, 32         ○ LDL (♦ calculated)       18-20, 26         ○ Lead       15         ○ Legionella Antigen       82         ○ Leukocyte Esterase       66, 67, 69         ♦ Levetiracetam       12         ○ LH       25         ▶ Lidocaine       30         ○ Lipase (♦ body fluid)       19, 32         ○ Lipoprotein (a)       13         ○ Lithium       30         ♦ LSD       35         ♦ Lyme Disease Antibody       114	♦ KPC	75
○ Lactic Acid       19, 32         ♦ Lamellar Body Count       26         ○ LDH (♦ body fluid)       19, 32         ○ LDL (♦ calculated)       18-20, 26         ○ Lead       15         ○ Legionella Antigen       82         ○ Leukocyte Esterase       66, 67, 69         ♦ Levetiracetam       12         ○ LH       25         ▶ Lidocaine       30         ○ Lipase (♦ body fluid)       19, 32         ○ Lipoprotein (a)       13         ○ Lithium       30         ♦ LSD       35         ♦ Lyme Disease Antibody       114	L	
♦ Lamellar Body Count       26         ○ LDH (♦ body fluid)       19, 32         ○ LDL (♦ calculated)       18-20, 26         ○ Lead       15         ○ Legionella Antigen       82         ○ Leukocyte Esterase       66, 67, 69         ♦ Levetiracetam       12         ○ LH       25         ▶ Lidocaine       30         ○ Lipase (♦ body fluid)       19, 32         ○ Lipoprotein (a)       13         ○ Lithium       30         ♦ LSD       35         ♦ Lyme Disease Antibody       114	O Lactate	14, 24
○ LDH (◊ body fluid)       19, 32         ○ LDL (◊ calculated)       18-20, 26         ○ Lead       15         ○ Legionella Antigen       82         ○ Leukocyte Esterase       66, 67, 69         ◊ Levetiracetam       12         ○ LH       25         ▶ Lidocaine       30         ○ Lipase (◊ body fluid)       19, 32         ○ Lipoprotein (a)       13         ○ Lithium       30         ◊ LSD       35         ◊ Lyme Disease Antibody       114	O Lactic Acid	19, 32
○ LDL (◊ calculated)       18-20, 26         ○ Lead       15         ○ Legionella Antigen       82         ○ Leukocyte Esterase       66, 67, 69         ♦ Levetiracetam       12         ○ LH       25         ▶ Lidocaine       30         ○ Lipase (◊ body fluid)       19, 32         ○ Lipoprotein (a)       13         ○ Lithium       30         ♦ LSD       35         ♦ Lyme Disease Antibody       114	♦ Lamellar Body Count	26
○ Lead       15         ○ Legionella Antigen       82         ○ Leukocyte Esterase       66, 67, 69         ♦ Levetiracetam       12         ○ LH       25         ▶ Lidocaine       30         ○ Lipase (♦ body fluid)       19, 32         ○ Lipoprotein (a)       13         ○ Lithium       30         ♦ LSD       35         ♦ Lyme Disease Antibody       114	O LDH (\$ body fluid)	19, 32
○ Legionella Antigen       82         ○ Leukocyte Esterase       66, 67, 69         ♦ Levetiracetam       12         ○ LH       25         ▶ Lidocaine       30         ○ Lipase (♦ body fluid)       19, 32         ○ Lipoprotein (a)       13         ○ Lithium       30         ♦ LSD       35         ♦ Lyme Disease Antibody       114	O LDL (♦ calculated)	18-20, 26
○ Leukocyte Esterase       66, 67, 69         ♦ Levetiracetam       12         ○ LH       25         ▶ Lidocaine       30         ○ Lipase (♦ body fluid)       19, 32         ○ Lipoprotein (a)       13         ○ Lithium       30         ♦ LSD       35         ♦ Lyme Disease Antibody       114	O Lead	15
♦ Levetiracetam       12         ○ LH       25         ▶ Lidocaine       30         ○ Lipase (♦ body fluid)       19, 32         ○ Lipoprotein (a)       13         ○ Lithium       30         ♦ LSD       35         ♦ Lyme Disease Antibody       114	O Legionella Antigen	82
O LH       25         ▶ Lidocaine       30         ○ Lipase (◊ body fluid)       19, 32         ○ Lipoprotein (a)       13         ○ Lithium       30         ◊ LSD       35         ◊ Lyme Disease Antibody       114	O Leukocyte Esterase	66, 67, 69
▶ Lidocaine       30         ○ Lipase (◊ body fluid)       19, 32         ○ Lipoprotein (a)       13         ○ Lithium       30         ◊ LSD       35         ◊ Lyme Disease Antibody       114	♦ Levetiracetam	12
○ Lipase (◊ body fluid)       19, 32         ○ Lipoprotein (a)       13         ○ Lithium       30         ◊ LSD       35         ◊ Lyme Disease Antibody       114	O LH	25
○ Lipoprotein (a)       13         ○ Lithium       30         ♦ LSD       35         ♦ Lyme Disease Antibody       114	► Lidocaine	30
○ Lithium       30         ♦ LSD       35         ♦ Lyme Disease Antibody       114	○ Lipase (◊ body fluid)	19, 32
<ul><li>♦ LSD</li><li>♦ Lyme Disease Antibody</li><li>114</li></ul>	O Lipoprotein (a)	13
♦ Lyme Disease Antibody 114	O Lithium	30
	♦ LSD	35
М	♦ Lyme Disease Antibody	114
	М	

O Magnesium	19, 35
► Magnesium, ionized	14
♦ MCH, MCHC, MCV, MPV	38-42
O MDMA	35
O Meningitis Panel (\$\phi\$ yeast)	101
O Meperidine	35
O Methadone	35
O Methamphetamines	35
► Methanol	11
► Methotrexate	30
O Methaqualone	35
O Methemoglobin	16
O Microalbumin	33, 35
♦ Microalbumin/Creatinine Ratio	35
♦ MN	44
O Molecular multiplex panels (\$\phi\$ parasites, resistance genes, yeast)	100-105
O MRSA	73, 82, 83
♦ Mumps Virus IgG	112
Mycobacterium tuberculosis, molecular	88
O Mycobacteriology Culture	89
O Mycology Culture	91
♦ Mycoplasma Antibody	114
O Mycoplasma genitalium, molecular	83
O Mycoplasma pneumoniae, molecular	84
O Myoglobin (quantitative, qualitative)	17
N	
O N. gonorrhoeae	76, 77, 81
O Nail Fungus Panel (🕈 fungus, resistance ge	enes) 102
♦ Nasal Smear	65
♦ NDM	75
O Neonatal Bilirubin	27
O Nitrite (\$\phi\$ urine adulteration)	34, 66, 67
O Norovirus, molecular	96
► Nortriptyline	29
♦ nRBC	40, 42
O NT pro-BNP	17
(► #920-CAP requires 5 samples)	

Program / Analyte	Page
0	
♦ O2 Saturation (measured)	16
O Opiates	35
O Osmolality (\$\displays \text{sweat})	19, 34, 35
♦ Osteocalcin	25
♦ OXA	75
♦ Oxidants	34
♦ Oxcarbazepine	12
O Oxycodone	35
O Oxyhemoglobin	16
P	
O p24 Antigen	115, 119
O p24 Antigen	115, 119
► PAP	25
♦ % Parasitemia	92
O Parasitology (\$ molecular)	92, 93
O Parathyroid Hormone (PTH)	25
♦ Pattern ID	107
O pH ( $\Diamond$ gastric, body fld, amn. fld, urine adulteration)	12, 14, 24, 32 34, 64, 66, 67
O Phencyclidine	35
O Phenobarbital	30
O Phenytoin	30
O Phosphorus	19, 20, 35
O Pinworm Preparation	65
♦ Plasminogen	56
O Platelet Count (◊ IPF)	38-42
♦ Platelet Function	60
♦ PMN	44
O Pneumonia Panel (\$\phi\$ resistance ger	nes) 102
O pO <sub>2</sub>	14, 24
O Potassium (\$ body fluid)	14, 18-20, 24, 32, 35
O Prealbumin	25
O Procalcitonin	28
O Progesterone	25
O Prolactin	25
O Propoxyphene	35
♦ Protein C	56
♦ Protein S	56
O Protein, urine (\$ confirmatory)	66, 67, 69

O Prothrombin Time (\$\forall \text{waived, Heparin A}	ssay) 56, 58-61
► PSA (complexed)	31
♦ PSA (free/total ratio)	31
O PSA (total, free)	25, 31
R	
♦ Rapid malaria detection	93
O RBC (\$\displays \text{ automated body fluid & urine)}	38-42, 44-46, 63
♦ RDW	38-42
♦ Reducing Substance	66, 67, 69
► Renin (Direct Concentration)	25
► Renin Activity	25
O Respiratory Panel	102
O Reticulocyte Count (\$\times RET He, IRF)	40, 42, 47
O Rheumatoid Factor (\$\titer)	111, 113, 116
O Rotavirus Antigen	97
O RSV	97, 99
O Rubella (\$\daggerightarrow\$ titler, #438 Inf. Disease Serology)	111, 112, 117
O Rubeola Virus IgG	112
S	
O S. pneumoniae Antigen	84
	84 30
O S. pneumoniae Antigen	
O S. pneumoniae Antigen O Salicylates	30
<ul><li>○ S. pneumoniae Antigen</li><li>○ Salicylates</li><li>○ SARS-CoV-2 (◊ serology)</li></ul>	30 97-99, 117
<ul><li>○ S. pneumoniae Antigen</li><li>○ Salicylates</li><li>○ SARS-CoV-2 (◊ serology)</li><li>◊ Sedimentation Rate</li></ul>	30 97-99, 117 37, 48, 49
<ul> <li>○ S. pneumoniae Antigen</li> <li>○ Salicylates</li> <li>○ SARS-CoV-2 (◊ serology)</li> <li>◊ Sedimentation Rate</li> <li>○ SHBG</li> </ul>	30 97-99, 117 37, 48, 49 29
O S. pneumoniae Antigen O Salicylates O SARS-CoV-2 (♦ serology) ♦ Sedimentation Rate O SHBG ♦ Shiga Toxin O Sickle Cell Screen	30 97-99, 117 37, 48, 49 29 85
O S. pneumoniae Antigen O Salicylates O SARS-CoV-2 (♦ serology) ♦ Sedimentation Rate O SHBG ♦ Shiga Toxin O Sickle Cell Screen	30 97-99, 117 37, 48, 49 29 85 49
<ul> <li>○ S. pneumoniae Antigen</li> <li>○ Salicylates</li> <li>○ SARS-CoV-2 (◊ serology)</li> <li>◊ Sedimentation Rate</li> <li>○ SHBG</li> <li>◊ Shiga Toxin</li> <li>○ Sickle Cell Screen</li> <li>○ Sodium (◊ CSF, body fluid, sweat)</li> </ul>	30 97-99, 117 37, 48, 49 29 85 49 3-20, 24, 32, 34, 35 109
O S. pneumoniae Antigen O Salicylates O SARS-CoV-2 (◊ serology) ◊ Sedimentation Rate O SHBG ◊ Shiga Toxin O Sickle Cell Screen O Sodium (◊ CSF, body fluid, sweat) 14, 18	30 97-99, 117 37, 48, 49 29 85 49 3-20, 24, 32, 34, 35 109 34, 66, 67
O S. pneumoniae Antigen O Salicylates O SARS-CoV-2 (◊ serology) ◊ Sedimentation Rate O SHBG ◊ Shiga Toxin O Sickle Cell Screen O Sodium (◊ CSF, body fluid, sweat) 14, 18 ◊ Specific Allergens O Specific Gravity (◊ urine adulteration)	30 97-99, 117 37, 48, 49 29 85 49 3-20, 24, 32, 34, 35 109 34, 66, 67
O S. pneumoniae Antigen O Salicylates O SARS-CoV-2 (◊ serology) ◊ Sedimentation Rate O SHBG ◊ Shiga Toxin O Sickle Cell Screen O Sodium (◊ CSF, body fluid, sweat) 14, 18 ◊ Specific Allergens O Specific Gravity (◊ urine adulteration) ► Sperm Count, automated (◊ post-vas	30 97-99, 117 37, 48, 49 29 85 49 3-20, 24, 32, 34, 35 109 34, 66, 67 sectomy) 51, 52 52
O S. pneumoniae Antigen O Salicylates O SARS-CoV-2 (◊ serology) ◊ Sedimentation Rate O SHBG ◊ Shiga Toxin O Sickle Cell Screen O Sodium (◊ CSF, body fluid, sweat) 14, 18 ◊ Specific Allergens O Specific Gravity (◊ urine adulteration) ► Sperm Count, automated (◊ post-vastory) O Sperm Count, manual	30 97-99, 117 37, 48, 49 29 85 49 3-20, 24, 32, 34, 35 109 34, 66, 67 sectomy) 51, 52 52
O S. pneumoniae Antigen O Salicylates O SARS-CoV-2 (◊ serology) ◊ Sedimentation Rate O SHBG ◊ Shiga Toxin O Sickle Cell Screen O Sodium (◊ CSF, body fluid, sweat) 14, 18 ◊ Specific Allergens O Specific Gravity (◊ urine adulteration) ► Sperm Count, automated (◊ post-vastory count) Sperm Count, manual ◊ Sperm, presence/absence (provider processors) O Sperm, presence/absence, post-vastory	30 97-99, 117 37, 48, 49 29 85 49 3-20, 24, 32, 34, 35 109 34, 66, 67 sectomy) 51, 52 52 52 52
O S. pneumoniae Antigen O Salicylates O SARS-CoV-2 (◊ serology) ◊ Sedimentation Rate O SHBG ◊ Shiga Toxin O Sickle Cell Screen O Sodium (◊ CSF, body fluid, sweat) 14, 18 ◊ Specific Allergens O Specific Gravity (◊ urine adulteration) ► Sperm Count, automated (◊ post-vasted Sperm, presence/absence (provider processes (◊ auto, ► #194, #233, #287)	30 97-99, 117 37, 48, 49 29 85 49 8-20, 24, 32, 34, 35 109 0) 34, 66, 67 ectomy) 51, 52 52 berformed) 65 51, 52, 65
O S. pneumoniae Antigen O Salicylates O SARS-CoV-2 (◊ serology) ◊ Sedimentation Rate O SHBG ◊ Shiga Toxin O Sickle Cell Screen O Sodium (◊ CSF, body fluid, sweat) 14, 18 ◊ Specific Allergens O Specific Gravity (◊ urine adulteration) ► Sperm Count, automated (◊ post-vastory sperm, presence/absence (provider processes) O Sperm, presence/absence, post-vastory (◊ auto, ► #194, #233, #287) ◊ Sperm Morphology	30 97-99, 117 37, 48, 49 29 85 49 3-20, 24, 32, 34, 35 109 34, 66, 67 sectomy) 51, 52 52 berformed) 65 51, 52, 65
O S. pneumoniae Antigen O Salicylates O SARS-CoV-2 (◊ serology) ◊ Sedimentation Rate O SHBG ◊ Shiga Toxin O Sickle Cell Screen O Sodium (◊ CSF, body fluid, sweat) 14, 18 ◊ Specific Allergens O Specific Gravity (◊ urine adulteration) ► Sperm Count, automated (◊ post-vasted of specific Allergens) O Sperm Count, manual ◊ Sperm, presence/absence (provider procedure) O Sperm, presence/absence, post-vasted of sperm Morphology ◊ Sperm Morphology	30 97-99, 117 37, 48, 49 29 85 49 3-20, 24, 32, 34, 35 109 34, 66, 67 sectomy) 51, 52 52 berformed) 65 51, 52, 65

This list is not intended to replace CAP guidance on required analytes. See the current catalog index online for updated information on CAP accepted analytes.

Susceptibility Testing, antibacterial 72, 73, 77, 78, 86  Sweat Analysis (▶ chloride, conductivity) 34  Syphilis Serology (⋄ CSF titer) 118  T  Tacrolimus 26  T Uptake 18, 19, 30  TC-BF 44  † CO₂ 14, 24  Testosterone 25, 29  Testosterone, Bioavailable 29  Testosterone, Free 25  Theophylline 30  Therapeutic Drugs (▶ Caffeine, ▶ Lidocaine, ▶ Methotrexate)  Thrombin Time 56, 59  † Thyroid Antibodies, quantitative 18, 19, 30  Thyroglobulin 31  † Thyroxine (T4) 18, 19, 30  Total Protein (⋄ body fluid) 19, 20, 32, 35  Toxoplasma gondii IgG & IgM 12  Tramadol 35  Trichomonas (⋄ #263 & #376) 66, 72, 93, 103  Tricyclic Antidepressants 35  Triglycerides (⋄ body fluid) 18-20, 26, 32  Trioponin I (▶ #920-CAP requires 5 samples)		
Sweat Analysis (► chloride, conductivity) Syphilis Serology (◊ CSF titer)  T  Tacrolimus T  T  Tacrolimus T  T  Tacrolimus T  T  T  T  T  T  T  T  T  T  T  T  T	O Stool Culture	77
T  Tacrolimus  7 Tacrolimus  7 Tuptake  18, 19, 30  7 TC-BF  44  7 tCO₂  14, 24  7 testosterone  7 testosterone, Bioavailable  7 Testosterone, Free  7 Theophylline  7 Therapeutic Drugs  1 Thromboelastogram  7 Thyroglobulin  7 Thyroglobulin  7 Thyroglobulin  7 Thyroxine (T4)  7 Tibe ( calculated)  7 Titer, Nuclear Titer  7 Total Nitrogen  7 Total Protein (◊ body fluid)  7 Tramadol  7 Tricyclic Antidepressants  7 Triglycerides (◊ body fluid)  7 Troponin I (№ #920-CAP requires 5 samples)  7 Troponin T, qualitative	O Susceptibility Testing, antibacterial	72, 73, 77, 78, 86
Total mus  Tacrolimus  Total National Methotrexate)  Total Robon (Table Methotrexate)  Thrombin Time  Thrombolastogram  Thyroglobulin  Thyroxine (T4)  Titer, Nuclear Titer  Total Nitrogen  Total Protein (◊ body fluid)  Transferrin  Transferrin  Tricyclic Antidepressants  Tricyclic Antidepressants  Tricyclic Antidepressants  Troponin I (▶ #920-CAP requires 5 samples)  Troponin T, qualitative	♦ Sweat Analysis (▶ chloride, conductivit	y) 34
▶ Tacrolimus       26         ○ T Uptake       18, 19, 30         ◇ TC-BF       44         ◇ tCO₂       14, 24         ◇ Testosterone       25, 29         ◇ Testosterone, Bioavailable       26         ◇ Testosterone, Free       29         ○ Theophylline       30         ○ Therapeutic Drugs (▶ Caffeine, ▶ Lidocaine, ▶ Methotrexate)       30         ○ Throat Culture       72, 77, 86         ◇ Thrombin Time       56, 59         ◇ Thromboelastogram       61         ○ Thyroglobulin       31         ◇ Thyroid Antibodies, quantitative       118         ○ TiBC (◊ calculated)       19, 25         ◇ Titer, Nuclear Titer       107         ○ Tobramycin       30         ◇ Total Protein (◊ body fluid)       19, 20, 32, 35         ○ Total Protein (◊ body fluid)       19, 20, 32, 35         ○ Toxoplasma gondii IgG & IgM       112         ○ Transferrin       25         ○ Tricyclic Antidepressants       35         ○ Tricyclic Antidepressants       35         ○ Trijlycerides (◊ body fluid)       18-20, 26, 32         ○ Trijlycerides (◊ body fluid)       18-20, 26, 32         ○ Troponin I (♠ #920-CAP requires 5 samples)       17 <td>O Syphilis Serology (\$ CSF titer)</td> <td>118</td>	O Syphilis Serology (\$ CSF titer)	118
○ T Uptake       18, 19, 30         ◇ TC-BF       44         ◇ tCO₂       14, 24         ○ Testosterone       25, 29         ◇ Testosterone, Bioavailable       29         ◇ Testosterone, Free       29         ○ Theophylline       30         ○ Therapeutic Drugs       30         (▶ Caffeine, ▶ Lidocaine, ▶ Methotrexate)       72, 77, 86         ○ Throat Culture       72, 77, 86         ◇ Thrombin Time       56, 59         ◇ Thromboelastogram       61         ○ Thyroglobulin       31         ◇ Thyroid Antibodies, quantitative       118         ○ Thyroxine (T4)       18, 19, 30         ○ TiBC (◊ calculated)       19, 25         ◇ Titer, Nuclear Titer       107         ○ Tobramycin       35         ○ Total Nitrogen       35         ○ Total Protein (◊ body fluid)       19, 20, 32, 35         ○ Toxoplasma gondii IgG & IgM       112         ○ Tramadol       35         ○ Tricyclic Antidepressants       35         ○ Tricyclic Antidepressants       35         ○ Triglycerides (◊ body fluid)       18-20, 26, 32         ○ Tripoponin I (▶ #920-CAP requires 5 samples)       17         ○ Troponin T, qual	т	
♦ TC-BF       44         ♦ tCO₂       14, 24         ○ Testosterone       25, 29         ♦ Testosterone, Bioavailable       29         ♦ Testosterone, Free       29         ○ Theophylline       30         ○ Therapeutic Drugs (► Caffeine, ► Lidocaine, ► Methotrexate)       30         ○ Throat Culture       72, 77, 86         ♦ Thrombin Time       56, 59         ♦ Thromboelastogram       61         ○ Thyroglobulin       31         ♦ Thyroid Antibodies, quantitative       118         ○ TiBC (◊ calculated)       19, 25         ♦ Titer, Nuclear Titer       107         ○ Tobramycin       30         ♦ Total Nitrogen       35         ○ Total Protein (◊ body fluid)       19, 20, 32, 35         ○ Toxoplasma gondii IgG & IgM       112         ○ Tramadol       35         ○ Trichomonas (◊ #263 & #376)       66, 72, 93, 103         ○ Tricyclic Antidepressants       35         ○ Triglycerides (◊ body fluid)       18, 20, 26, 32         ○ Trijodothyronine (T3)       18, 19, 30         ○ Troponin I (► #920-CAP requires 5 samples)       17         ○ Troponin T, qualitative       17         ○ Troponin T, quant       17 <td>► Tacrolimus</td> <td>26</td>	► Tacrolimus	26
♦ tCO₂       14, 24         ○ Testosterone       25, 29         ♦ Testosterone, Bioavailable       29         ♦ Testosterone, Free       29         ○ Theophylline       30         ○ Therapeutic Drugs       30         (▶ Caffeine, ▶ Lidocaine, ▶ Methotrexate)       72, 77, 86         ○ Throat Culture       72, 77, 86         ♦ Thrombin Time       56, 59         ♦ Thromboelastogram       61         ○ Thyroglobulin       31         ♦ Thyroid Antibodies, quantitative       118         ○ Thyroxine (T4)       18, 19, 30         ○ TiBC (◊ calculated)       19, 25         ♦ Titer, Nuclear Titer       107         ○ Tobramycin       30         ♦ Total Nitrogen       35         ○ Total Protein (◊ body fluid)       19, 20, 32, 35         ○ Toxoplasma gondii IgG & IgM       112         ○ Transferrin       25         ○ Trichomonas (◊ #263 & #376)       66, 72, 93, 103         ○ Tricyclic Antidepressants       35         ○ Trijlycerides (◊ body fluid)       18-20, 26, 32         ○ Triiodothyronine (T3)       18, 19, 30         ○ Troponin I (♠ #920-CAP requires 5 samples)       17         ○ Troponin T, qualitative       17	O T Uptake	18, 19, 30
Testosterone, Bioavailable  Testosterone, Free  Theophylline  Therapeutic Drugs  Father Caffeine, Lidocaine, Methotrexate)  Throat Culture  Thrombin Time  Thyroglobulin  Thyroglobulin  Thyroid Antibodies, quantitative  TilbC (◊ calculated)  Titer, Nuclear Titer  Total Nitrogen  Total Protein (◊ body fluid)  Tramadol  Tramadol  Tricyclic Antidepressants  Triglycerides (◊ body fluid)  Tricyclic Antidepressants  Tricycnin I (№ #920-CAP requires 5 samples)  Troponin I, quant (№ #920-CAP requires 5 samples)	♦ TC-BF	44
Testosterone, Bioavailable  Testosterone, Free  Theophylline  Theophylline  Throat Culture  Thrombin Time  Thyroglobulin  Thyroglobulin  Thyroxine (T4)  Titer, Nuclear Titer  Total Nitrogen  Total Protein (◊ body fluid)  Tramadol  Tramadol  Tramadol  Tricyclic Antidepressants  Triglycerides (◊ body fluid)  Tricyonin I (▶ #920-CAP requires 5 samples)  Troponin I, quant (▶ #920-CAP requires 5 samples)  Troponin T, quant (▶ #920-CAP requires 5 samples)	♦ †CO <sub>2</sub>	14, 24
<ul> <li>Testosterone, Free</li> <li>Theophylline</li> <li>Therapeutic Drugs (▶ Caffeine, ▶ Lidocaine, ▶ Methotrexate)</li> <li>Throat Culture</li> <li>Thrombin Time</li> <li>Thromboelastogram</li> <li>Thyroid Antibodies, quantitative</li> <li>Thyroxine (T4)</li> <li>TiBC (⋄ calculated)</li> <li>Titer, Nuclear Titer</li> <li>Total Nitrogen</li> <li>Total Protein (⋄ body fluid)</li> <li>Tramadol</li> <li>Tramadol</li> <li>Tricyclic Antidepressants</li> <li>Triglycerides (⋄ body fluid)</li> <li>Tricyclic Antidepressants</li> <li>Triglycerides (⋄ body fluid)</li> <li>Troponin I (▶ #920-CAP requires 5 samples)</li> <li>Troponin T, quant (▶ #920-CAP requires 5 samples)</li> <li>Troponin T, quant (▶ #920-CAP requires 5 samples)</li> <li>Troponin T, quant (▶ #920-CAP requires 5 samples)</li> </ul>	O Testosterone	25, 29
O Theophylline 30  O Therapeutic Drugs (► Caffeine, ► Lidocaine, ► Methotrexate)  O Throat Culture 72, 77, 86  ◇ Thrombin Time 56, 59  ◇ Thromboelastogram 61  O Thyroglobulin 31  ◇ Thyroid Antibodies, quantitative 118, 19, 30  O Thyroxine (T4) 18, 19, 30  O TIBC (⋄ calculated) 19, 25  ◇ Titer, Nuclear Titer 107  O Tobramycin 30  O Total Nitrogen 35  O Total Protein (⋄ body fluid) 19, 20, 32, 35  O Toxoplasma gondii IgG & IgM 112  O Tramadol 35  O Tricyclic Antidepressants 35  O Tricyclic Antidepressants 35  O Triglycerides (⋄ body fluid) 18-20, 26, 32  O Tripoponin I (► #920-CAP requires 5 samples) 17  Troponin T, qualitative 17  O Troponin T, quant (► #920-CAP requires 5 samples) 17  Troponin T, quant (► #920-CAP requires 5 samples)	♦ Testosterone, Bioavailable	29
O Therapeutic Drugs (► Caffeine, ► Lidocaine, ► Methotrexate)  O Throat Culture  72, 77, 86  ↑ Thrombin Time  56, 59  ↑ Thromboelastogram  61  O Thyroglobulin  ↑ Thyroid Antibodies, quantitative  118  ○ Thyroxine (T4)  ↑ Tibec (⋄ calculated)  ↑ Titer, Nuclear Titer  ↑ Tobramycin  ↑ Total Nitrogen  ↑ Total Protein (⋄ body fluid)  ↑ Tramadol  ↑ Tramadol  ↑ Transferrin  ↑ Tricyclic Antidepressants  ↑ Triglycerides (⋄ body fluid)  ↑ Trijodothyronine (T3)  ↑ Troponin I (► #920-CAP requires 5 samples)  ↑ Troponin T, quant (► #920-CAP requires 5 samples)	♦ Testosterone, Free	29
(► Caffeine, ► Lidocaine, ► Methotrexate)  ○ Throat Culture  ○ Thrombin Time  ○ Thyroglobulin  ○ Thyroglobulin  ○ Thyroxine (T4)  ○ TIBC (◊ calculated)  ○ Total Nitrogen  ○ Total Nrotein (◊ body fluid)  ○ Transferrin  ○ Tricyclic Antidepressants  ○ Tricyclic Antidepressants  ○ Triglycerides (◊ body fluid)  ○ Troponin I (► #920-CAP requires 5 samples)  ○ Troponin T, quant (► #920-CAP requires 5 samples)  ○ Troponin T, quant (► #920-CAP requires 5 samples)	O Theophylline	30
♦ Thrombin Time       56, 59         ♦ Thromboelastogram       61         ○ Thyroglobulin       31         ♦ Thyroid Antibodies, quantitative       118         ○ Thyroxine (T4)       18, 19, 30         ○ TIBC (♦ calculated)       19, 25         ♦ Titer, Nuclear Titer       107         ○ Tobramycin       30         ♦ Total Nitrogen       35         ○ Total Protein (♦ body fluid)       19, 20, 32, 35         ○ Toxoplasma gondii IgG & IgM       112         ○ Transferrin       25         ○ Trichomonas (♦ #263 & #376)       66, 72, 93, 103         ○ Tricyclic Antidepressants       35         ○ Triglycerides (♦ body fluid)       18-20, 26, 32         ○ Triiodothyronine (T3)       18, 19, 30         ○ Troponin I (▶ #920-CAP requires 5 samples)       17         ○ Troponin T, qualitative       17         ○ Troponin T, quant       17         (▶ #920-CAP requires 5 samples)       17		30 ate)
♦ Thromboelastogram ♦ Thyroglobulin ♦ Thyroid Antibodies, quantitative ○ Thyroxine (T4) ○ Thyroxine (T4) ○ TIBC (♦ calculated) ♦ Titer, Nuclear Titer ○ Tobramycin ♦ Total Nitrogen ○ Total Protein (♦ body fluid) ○ Toxoplasma gondii IgG & IgM ○ Tramadol ○ Transferrin ○ Tricyclic Antidepressants ○ Triglycerides (♦ body fluid) ○ Triglycerides (♦ body fluid) ○ Triglycerides (♦ body fluid) ○ Tripoponin I (▶ #920-CAP requires 5 samples) ○ Troponin T, qualitative ○ Troponin T, quant (▶ #920-CAP requires 5 samples) ○ Troponin T, quant	O Throat Culture	72, 77, 86
O Thyroglobulin  ♦ Thyroid Antibodies, quantitative  118  ○ Thyroxine (T4)  ○ TIBC (♦ calculated)  ♦ Titer, Nuclear Titer  ○ Tobramycin  ♦ Total Nitrogen  ○ Total Protein (♦ body fluid)  ○ Tramadol  ○ Tramadol  ○ Trichomonas (♦ #263 & #376)  ○ Tricyclic Antidepressants  ○ Triglycerides (♦ body fluid)  ○ Triglycerides (♦ body fluid)  ○ Troponin I (▶ #920-CAP requires 5 samples)  ○ Troponin T, quant  (▶ #920-CAP requires 5 samples)	♦ Thrombin Time	56, 59
Thyroid Antibodies, quantitative Thyroxine (T4) 118, 19, 30 TIBC (◊ calculated) Titer, Nuclear Titer Tobramycin Total Nitrogen Total Protein (◊ body fluid) Toxoplasma gondii IgG & IgM Tramadol Transferrin Trichomonas (◊ #263 & #376) Tricyclic Antidepressants Triglycerides (◊ body fluid) Troponin I (► #920-CAP requires 5 samples) Troponin T, quant (► #920-CAP requires 5 samples) Troponin T, quant (► #920-CAP requires 5 samples)	♦ Thromboelastogram	61
○ Thyroxine (T4)       18, 19, 30         ○ TIBC (◊ calculated)       19, 25         ♦ Titer, Nuclear Titer       107         ○ Tobramycin       30         ♦ Total Nitrogen       35         ○ Total Protein (◊ body fluid)       19, 20, 32, 35         ○ Toxoplasma gondii IgG & IgM       112         ○ Tramadol       35         ○ Trichomonas (◊ #263 & #376)       66, 72, 93, 103         ○ Tricyclic Antidepressants       35         ○ Triglycerides (◊ body fluid)       18-20, 26, 32         ○ Triglycerides (◊ body fluid)       18-20, 26, 32         ○ Troponin I (▶ #920-CAP requires 5 samples)       17         ○ Troponin I, qualitative       17         ○ Troponin T, quant       17         (▶ #920-CAP requires 5 samples)       17	O Thyroglobulin	31
○ TIBC (◊ calculated)       19, 25         ♦ Titer, Nuclear Titer       107         ○ Tobramycin       30         ♦ Total Nitrogen       35         ○ Total Protein (◊ body fluid)       19, 20, 32, 35         ○ Toxoplasma gondii IgG & IgM       112         ○ Tramadol       35         ○ Trichomonas (◊ #263 & #376)       66, 72, 93, 103         ○ Tricyclic Antidepressants       35         ○ Triglycerides (◊ body fluid)       18-20, 26, 32         ○ Trijlodothyronine (T3)       18, 19, 30         ○ Troponin I (▶ #920-CAP requires 5 samples)       17         ○ Troponin T, qualitative       17         ○ Troponin T, quant (▶ #920-CAP requires 5 samples)       17	♦ Thyroid Antibodies, quantitative	118
<ul> <li>♦ Titer, Nuclear Titer</li> <li>○ Tobramycin</li> <li>♦ Total Nitrogen</li> <li>○ Total Protein (♦ body fluid)</li> <li>○ Toxoplasma gondii IgG &amp; IgM</li> <li>○ Tramadol</li> <li>○ Transferrin</li> <li>○ Trichomonas (♦ #263 &amp; #376)</li> <li>○ Tricyclic Antidepressants</li> <li>○ Triglycerides (♦ body fluid)</li> <li>○ Triglycerides (♦ body fluid)</li> <li>○ Tripoonin I (► #920-CAP requires 5 samples)</li> <li>○ Troponin T, qualitative</li> <li>○ Troponin T, quant</li> <li>○ Troponin T, quant<td>O Thyroxine (T4)</td><td>18, 19, 30</td></li></ul>	O Thyroxine (T4)	18, 19, 30
O Tobramycin  ♦ Total Nitrogen  50  Total Protein (♦ body fluid)  19, 20, 32, 35  Toxoplasma gondii IgG & IgM  112  Tramadol  Transferrin  51  Trichomonas (♦ #263 & #376)  Tricyclic Antidepressants  Triglycerides (♦ body fluid)  Troponin I (▶ #920-CAP requires 5 samples)  Troponin T, qualitative  Troponin T, quant  (▶ #920-CAP requires 5 samples)	○ TIBC (◊ calculated)	19, 25
♦ Total Nitrogen       35         ○ Total Protein (♦ body fluid)       19, 20, 32, 35         ○ Toxoplasma gondii IgG & IgM       112         ○ Tramadol       35         ○ Transferrin       25         ○ Trichomonas (♦ #263 & #376)       66, 72, 93, 103         ○ Tricyclic Antidepressants       35         ○ Triglycerides (♦ body fluid)       18-20, 26, 32         ○ Triiodothyronine (T3)       18, 19, 30         ○ Troponin I (♠ #920-CAP requires 5 samples)       17         ○ Troponin T, qualitative       17         ○ Troponin T, quant       17         (♠ #920-CAP requires 5 samples)       17	♦ Titer, Nuclear Titer	107
O Total Protein (◊ body fluid)  19, 20, 32, 35  O Toxoplasma gondii IgG & IgM  112  O Tramadol  O Transferrin  25  O Trichomonas (◊ #263 & #376)  O Tricyclic Antidepressants  O Triglycerides (◊ body fluid)  18-20, 26, 32  O Triglycerides (◊ body fluid)  18, 19, 30  O Troponin I (▶ #920-CAP requires 5 samples)  17  O Troponin T, qualitative  17  Troponin T, quant  (▶ #920-CAP requires 5 samples)	O Tobramycin	30
○ Toxoplasma gondii IgG & IgM       112         ○ Tramadol       35         ○ Transferrin       25         ○ Trichomonas (◊ #263 & #376)       66, 72, 93, 103         ○ Tricyclic Antidepressants       35         ○ Triglycerides (◊ body fluid)       18-20, 26, 32         ○ Triiodothyronine (T3)       18, 19, 30         ○ Troponin I (▶ #920-CAP requires 5 samples)       17         ○ Troponin I, (high-sensitivity)       17         ▶ Troponin T, quant       17         (▶ #920-CAP requires 5 samples)       17	♦ Total Nitrogen	35
<ul> <li>○ Tramadol</li> <li>○ Transferrin</li> <li>○ Trichomonas (◊ #263 &amp; #376)</li> <li>○ Tricyclic Antidepressants</li> <li>○ Triglycerides (◊ body fluid)</li> <li>○ Triglycerides (◊ body fluid)</li> <li>○ Trijiodothyronine (T3)</li> <li>○ Troponin I (▶ #920-CAP requires 5 samples)</li> <li>○ Troponin I (high-sensitivity)</li> <li>▶ Troponin T, qualitative</li> <li>○ Troponin T, quant</li> <li>○ Troponin T, quant</li> <li>○ Troponin T, quant</li> <li>○ F#920-CAP requires 5 samples)</li> </ul>	O Total Protein (\$ body fluid)	19, 20, 32, 35
<ul> <li>○ Transferrin</li> <li>○ Trichomonas (◊ #263 &amp; #376)</li> <li>○ Tricyclic Antidepressants</li> <li>○ Triglycerides (◊ body fluid)</li> <li>○ Triglycerides (◊ body fluid)</li> <li>○ Triiodothyronine (T3)</li> <li>○ Troponin I (► #920-CAP requires 5 samples)</li> <li>○ Troponin I (high-sensitivity)</li> <li>► Troponin T, qualitative</li> <li>○ Troponin T, quant (► #920-CAP requires 5 samples)</li> </ul>	O Toxoplasma gondii IgG & IgM	112
<ul> <li>○ Trichomonas (◊ #263 &amp; #376)</li> <li>○ Tricyclic Antidepressants</li> <li>○ Triglycerides (◊ body fluid)</li> <li>○ Triiodothyronine (T3)</li> <li>○ Troponin I (► #920-CAP requires 5 samples)</li> <li>○ Troponin I (high-sensitivity)</li> <li>► Troponin T, qualitative</li> <li>○ Troponin T, quant (► #920-CAP requires 5 samples)</li> </ul>	O Tramadol	35
O Tricyclic Antidepressants  O Triglycerides (♦ body fluid)  18-20, 26, 32  O Triiodothyronine (T3)  O Troponin I (▶ #920-CAP requires 5 samples)  Troponin I (high-sensitivity)  Troponin T, qualitative  Troponin T, quant (▶ #920-CAP requires 5 samples)	O Transferrin	25
<ul> <li>○ Triglycerides (◊ body fluid)</li> <li>○ Triiodothyronine (T3)</li> <li>○ Troponin I (► #920-CAP requires 5 samples)</li> <li>○ Troponin I (high-sensitivity)</li> <li>► Troponin T, qualitative</li> <li>○ Troponin T, quant (► #920-CAP requires 5 samples)</li> </ul>	○ Trichomonas (◊ #263 & #376)	66, 72, 93, 103
<ul> <li>○ Triiodothyronine (T3)</li> <li>○ Troponin I (► #920-CAP requires 5 samples)</li> <li>○ Troponin I (high-sensitivity)</li> <li>► Troponin T, qualitative</li> <li>○ Troponin T, quant</li> <li>(► #920-CAP requires 5 samples)</li> </ul>	O Tricyclic Antidepressants	35
<ul> <li>○ Troponin I (► #920-CAP requires 5 samples)</li> <li>○ Troponin I (high-sensitivity)</li> <li>► Troponin T, qualitative</li> <li>○ Troponin T, quant</li> <li>(► #920-CAP requires 5 samples)</li> </ul>	O Triglycerides (\$\dip \text{body fluid})	18-20, 26, 32
<ul> <li>○ Troponin I (high-sensitivity)</li> <li>▶ Troponin T, qualitative</li> <li>○ Troponin T, quant</li> <li>(▶ #920-CAP requires 5 samples)</li> </ul>	O Triiodothyronine (T3)	18, 19, 30
➤ Troponin T, qualitative 17  ○ Troponin T, quant 17  (► #920-CAP requires 5 samples)	○ Troponin I (▶ #920-CAP requires 5 sam	nples) 17
○ Troponin T, quant 17 (► #920-CAP requires 5 samples)	O Troponin I (high-sensitivity)	17
(► #920-CAP requires 5 samples)	► Troponin T, qualitative	17
O TSH 18, 19, 30	•	17
	O TSH	18, 19, 30

	U	
(	UIBC	19
(	) Urea	35
(	Urea Nitrogen (BUN) (\$ body fluid)	18-20, 24, 32, 35
(	) Urease (\$ #193)	34, 65
(	O Uric Acid (\$ body fluid)	18-20, 32, 35
(	) Urinalysis	66, 67, 69
<	> Urine Adulteration Tests	34
(	O Urine Chemistry	35
(	O Urine Colony Count	72, 77, 86
<	Urine Crystals	67
(	O Urine Culture	72, 77, 86
(	O Urine Drug Screen (\$\times\$ quantitative)	35
<	> Urine Eosinophils	68
<	Urine Microscopy, Automated	63
(	O Urine Sediment	65, 69
(	) Urobilinogen	66, 67, 69
(	O UTI Panel (◊ resistance genes, yeast)	102
	v	
(	O Vaginal Panel (♦ Candida, Trichomona	s, vaginosis) 103
(	Vaginal Wet Preparation	65, 66, 69
(	O Valproic Acid	30
(	O Vancomycin	30
(	Varicella Zoster Virus	96, 112
<	> VIM	75
(	O Vitamin B12	0.5
(		25
	O Vitamin D	25 25
<	O Vitamin D  > von Willebrand Factor Activity	
		25
<	von Willebrand Factor Activity	25 56
<	von Willebrand Factor Activity von Willebrand Factor Antigen	25 56 56
(	von Willebrand Factor Activity von Willebrand Factor Antigen VRE	25 56 56
(	von Willebrand Factor Activity von Willebrand Factor Antigen VRE W	25 56 56 87
(	von Willebrand Factor Activity von Willebrand Factor Antigen VRE W  WBC Count (blood, manual CSF/BF)	25 56 56 87 38-42, 46 44, 63
((	von Willebrand Factor Activity von Willebrand Factor Antigen VRE  W  WBC Count (blood, manual CSF/BF) WBC Count (auto CSF/BF, urine)	25 56 56 87 38-42, 46 44, 63
	von Willebrand Factor Activity von Willebrand Factor Antigen VRE  W  WBC Count (blood, manual CSF/BF) WBC Count (auto CSF/BF, urine) WBC Differential (\$ body fluid, manual	25 56 56 87 38-42, 46 44, 63 I blood) 38-46
	von Willebrand Factor Activity von Willebrand Factor Antigen VRE  W  WBC Count (blood, manual CSF/BF) WBC Count (auto CSF/BF, urine) WBC Differential (\$ body fluid, manual CMBC, HemoCue	25 56 56 87 38-42, 46 44, 63 1 blood) 38-46
	von Willebrand Factor Activity von Willebrand Factor Antigen VRE  W WBC Count (blood, manual CSF/BF) WBC Count (auto CSF/BF, urine) WBC Differential (\$\displays \text{ body fluid, manual WBC, HemoCue} Wound Culture	25 56 56 87 38-42, 46 44, 63 1 blood) 38-46





# API puts your laboratory first. Why?

Because your test results are critical to patient care, and your confidence in their accuracy underpins all that you do.

API DataDirect is the future of proficiency testing, eliminating clerical errors in data entry to help you focus on the work that really matters.

- No middleware or software installation
- Automated mapping of test names
- Quantitative & Qualitative results
- No additional cost it's free!

Join the over 6 million results uploaded utilizing API DataDirect!

Contact us at DataDirect@api-pt.com.



	Catalog		1st Event	2nd Event	3rd Event
Catalog#	Page	Chemistry - Core Programs	Ship Date	Ship Date	Ship Date
137	11	Alcohol ►	January 8	May 13	August 19
A37	11	Alcohol (Verification)	January 8	May 13	August 19
111	14	Blood Gas	January 8	May 13	August 19
187	14	Additional Blood Gas Ampules	January 8	May 13	August 19
A11	14	Blood Gas (Verification)	January 8	May 13	August 19
112	14	Blood Gas Plus ▶	January 8	May 13	August 19
187	14	Additional Blood Gas Ampules	January 8	May 13	August 19
A12	14	Blood Gas Plus (Verification)	January 8	May 13	August 19
172	15	Blood Lead - 5	January 8	May 13	August 19
173	15	Blood Lead - 2	January 8	May 13	August 19
114	16	Blood Oximetry	January 8	May 13	August 19
A14	16	Blood Oximetry (Verification)	January 8	May 13	August 19
140	17	Cardiac Markers - 5 ▶	January 8	May 13	August 19
A40	17	Cardiac Markers - 5 (Verification)	January 8	May 13	August 19
920	17	Cardiac Markers - 2 ▶	January 8	May 13	August 19
J20	17	Cardiac Markers - 2 (Verification)	January 8	May 13	August 19
165	17	Additional Volume Cardiac Markers	January 8	May 13	August 19
121	18	Chemistry - Basic	January 8	May 13	August 19
A21	18	Chemistry - Basic (Verification)	January 8	May 13	August 19
122	19	Chemistry - Comprehensive	January 8	May 13	August 19
A22	19	Chemistry - Comprehensive (Verification)	January 8	May 13	August 19
141	18, 19	Additional Volume Chemistry	January 8	May 13	August 19
125	18	Chemistry - Endocrinology	January 8	May 13	August 19
144	20	Chemistry - waived	January 8	May 13	August 19
A44	20	Chemistry - waived (Verification)	January 8	May 13	August 19
126	22	Glycohemoglobin - 5	January 8	May 13	August 19
127	22	Glycohemoglobin - 2	January 8	May 13	August 19
179	22	Additional Volume Glycohemoglobin - 5	January 8	May 13	August 19
167	22	Additional Volume Glycohemoglobin - 2	January 8	May 13	August 19
A27	22	Glycohemoglobin - 2 (Verification)	January 8	May 13	August 19
195	23	Glycohemoglobin - whole blood - 5	January 8	May 13	August 19
134 128	23 23	Glycohemoglobin - whole blood - 2	January 8	May 13	August 19
928	23	HemoCue - 5 HemoCue - 2	January 8	May 13 May 13	August 19
J28	23	HemoCue - 2 (Verification)	January 8 January 8	May 13	August 19
145	23	i-STAT Chemistry - 5	,	May 13	August 19 August 19
188	24	Additional i-STAT Chemistry Ampules	January 8		August 19 August 19
A45	24	i-STAT Chemistry - 5 (Verification)	January 8 January 8	May 13 May 13	August 19 August 19
945	24	i-STAT Chemistry - 3 (Verification)	January 8	May 13	August 19
		i-STAT Chemistry - 2 (Verification)			August 19
J45 180	24 25	Immunoassay - 5 ►	January 8 January 8	May 13 May 13	August 19
133	25	Immunoassay - 2 >	January 8	May 13	August 19
A33	25	Immunoassay - 2 (Verification)	January 8	May 13	August 19
182	25	Immunoassay - Special - 5 ►	January 8	May 13	August 19
160	25	Immunoassay - Special - 2 ►	January 8	May 13	August 19
A60	25	Immunoassay - Special - 2 (Verification)	January 8	May 13	August 19
176	26	Lipid Plus - 5	January 8	May 13	August 19
976	26	Lipid Plus - 2	January 8	May 13	August 19
147	27	Neonatal Bilirubin - 5	January 8	May 13	August 19
129	27	Neonatal Bilirubin - 2	January 8	May 13	August 19
A29	27	Neonatal Bilirubin - 2 (Verification)	January 8	May 13	August 19
409	29	Serum HCG	January 8	May 13	August 19
D09	29	Serum HCG (Verification)	January 8	May 13	August 19
132	30	Therapeutic Drugs ►	January 8	May 13	August 19
136	30	TDM - add on to Chemistry ▶	January 8	May 13	August 19
A36	30	TDM (Verification)	January 8	May 13	August 19
175	30	Thyroid - Special	January 8	May 13	August 19
183	31	Tumor Markers - 5 ►	January 8	May 13	August 19
150	31	Tumor Markers - 2 ▶	January 8	May 13	August 19
150			,		
235	62	Urine HCG - Qualitative	January 8	May 13	August 19

	Catalog		1st Event	2nd Event
Catalog#	Page	Chemistry - Miscellaneous Programs	Ship Date	Ship Date
186	32	Acute Kidney Injury Risk Assessment	April 15	October 7
138	11	Ammonia	April 15	October 7
A38	11	Ammonia (Verification)	April 15	October 7
166	12	Amniotic Fluid pH	April 15	October 7
190	12	Anti-epileptic Drugs	April 15	October 7
155	12	Anti-Mullerian Hormone	April 15	October 7
130	13	Apolipoproteins	April 15	October 7
174	13	B-Ketone	April 15	October 7
177	32	CSF & Body Fluid Chemistry ▶	April 15	October 7
170	20	Cystatin C	April 15	October 7
148	33	Ethyl Glucuronide	April 15	October 7
142	21	Fetal Fibronectin	April 15	October 7
131	21	Fetal ROM	April 15	October 7
135	22	Fructosamine	April 15	October 7
189	26	Immunosuppressive Drugs ►	April 15	October 7
208	26	Lamellar Body Count	April 15	October 7
236	33	Microalbumin	April 15	October 7
123	27	POC Glucose A - 5	April 15	October 7
918	27	POC Glucose A - 3	April 15	October 7
A23	27	POC Glucose A - 5 (Verification)	April 15	October 7
J18	27	POC Glucose A - 3 (Verification)	April 15	October 7
192	27	Additional Volume POC Glucose A - 5	April 15	October 7
992	27	Additional Volume POC Glucose A - 3	April 15	October 7
X23	27	Extra results POC Glucose A - 5 (Verification)	April 15	October 7
X18	27	Extra results POC Glucose A - 3 (Verification)	April 15	October 7
979	28	POC Glucose B - 3	April 15	October 7
J79	28	POC Glucose B - 3 (Verification)	April 15	October 7
X79	28	Extra results POC Glucose B - 3 (Verification)	April 15	October 7
169	28	Procalcitonin	April 15	October 7
191	29	Psychoactive Drugs ►	April 15	October 7
171	29	SHBG and Testosterone	April 15	October 7
163	34	Sweat Analysis <b>&gt;</b>	April 15	October 7
193	34	Urea Breath Test	April 15	October 7
146	34	Urine Adulteration Test	April 15	October 7
143	35	Urine Chemistry	April 15	October 7
139	35	Urine Drug Screen	April 15	October 7
A39	35	Urine Drug Screen (Verification)	April 15	October 7

Catalog#	Catalog Page	Hematology Programs	1st Event Ship Date	2nd Event Ship Date	3rd Event Ship Date
259	43	Advanced Blood Cell ID (Virtual only)	March 4	July 8	October 28
262	44	Advanced Body Fluid Microscopy (Virtual only)	March 4	-	October 28
224	43	Blood Cell ID (CMS Scored) (Virtual only)	March 4	July 8	October 28
225	43	Blood Cell ID (Not CMS Scored) (Virtual only)	March 4	July 8	October 28
286	43	Blood Cell ID (CMS Scored) (#224 + Photos)	March 4	July 8	October 28
291	43	Blood Cell ID (Not CMS Scored) (#225 + Photos)	March 4	July 8	October 28
206	44	Body Fluid Cell Count - C	March 4	July 8	October 28
207	45	Body Fluid Cell Count - I	March 4	July 8	October 28
168	45	Body Fluid Microscopy (Virtual only)	March 4	July 8	October 28
181	45	Body Fluid Microscopy (#168 + Photos)	March 4	July 8	October 28
277	46	Cell Count & Body Fluid Crystals	March 4	July 8	October 28
210	46	Fetal Hemoglobin	March 4	July 8	October 28
229	47	Flow Cytometry ►	March 4	July 8	October 28
221	38	Hematology - 3	March 4	July 8	October 28
B21	38	Hematology - 3 (Verification)	March 4	July 8	October 28
227	38	Hematology - 3S	March 4	July 8	October 28
B27	38	Hematology - 3S (Verification)	March 4	July 8	October 28
231	39	Hematology - 5A	March 4	July 8	October 28
B31	39	Hematology - 5A (Verification)	March 4	July 8	October 28
240	39	Hematology - 5B	March 4	July 8	October 28
230	40	Hematology - 5C	March 4	July 8	October 28
B30	40	Hematology - 5C (Verification)	March 4	July 8	October 28
242	40	Hematology - 5D	March 4	July 8	October 28
B42	40	Hematology - 5D (Verification)	March 4	July 8	October 28
279	41	Hematology - 5H	March 4	July 8	October 28

	Catalog		1st Event	2nd Event	3rd Event
Catalog #	Page	Hematology Programs (cont.)	Ship Date	Ship Date	Ship Date
B79	41	Hematology - 5H (Verification)	March 4	July 8	October 28
290	41	Hematology - 50	March 4	July 8	October 28
292	42	Hematology - 5P	March 4	July 8	October 28
238	42	Hematology - 5S	March 4	July 8	October 28
B38	42	Hematology - 5S (Verification)	March 4	July 8	October 28
209	47	HemoCue White Blood Cell Count	March 4	July 8	October 28
223	47	Reticulocyte Count	March 4	July 8	October 28
228	48	Sedimentation Rate - A	March 4	July 8	October 28
201	48	Sedimentation Rate - B	March 4	July 8	October 28
202	48	Sedimentation Rate - C	March 4	July 8	October 28
203	49	Sedimentation Rate - D	March 4	July 8	October 28
280	49	Sedimentation Rate - E	March 4	July 8	October 28
237	49	Sickle Cell Screen	March 4	July 8	October 28

	Catalog		1st Event	2nd Event	3rd Event
Catalog#	Page	Coagulation Programs	Ship Date	Ship Date	Ship Date
211	55	ACT (Hemochron/Helena) - 5	March 4	July 8	October 28
916	55	ACT (Hemochron/Helena) - 2	March 4	July 8	October 28
J16	55	ACT (Hemochron) - 2 (Verification)	March 4	July 8	October 28
212	55	ACT (Medtronic) - 5	March 4	July 8	October 28
917	55	ACT (Medtronic) - 2	March 4	July 8	October 28
J17	55	ACT (Medtronic) - 2 (Verification)	March 4	July 8	October 28
217	56	Coagulation	March 4	July 8	October 28
B17	56	Coagulation (Verification)	March 4	July 8	October 28
283	56	Coagulation, Supplemental - add on to 217	March 4	July 8	October 28
281	56	Coagulation, Supplemental	March 4	July 8	October 28
282	56	Additional Volume Coagulation, Supplemental	March 4	July 8	October 28
245	57	D-dimer/FDP - Qualitative	March 4	July 8	October 28
246	57	D-dimer - Quantitative	March 4	July 8	October 28
B46	57	D-dimer (quant) (Verification)	March 4	July 8	October 28
247	58	Hemochron Jr. ACT - LR	March 4	July 8	October 28
B47	58	Hemochron Jr. ACT-LR (Verification)	March 4	July 8	October 28
248	57	Hemochron Jr. ACT +	March 4	July 8	October 28
B48	57	Hemochron Jr. ACT+ (Verification)	March 4	July 8	October 28
252	58	Hemochron Jr. Citrate APTT	March 4	July 8	October 28
249	58	Hemochron Jr. Citrate PT	March 4	July 8	October 28
250	59	Hemochron Jr. PT	March 4	July 8	October 28
278	59	Heparin Assay	March 4	July 8	October 28
215	59	i-Stat ACT	March 4	July 8	October 28
B15	59	i-STAT ACT (Verification)	March 4	July 8	October 28
255	60	Platelet Function - Aspirin Test	March 4	July 8	October 28
256	60	Platelet Function - PRUTest	March 4	July 8	October 28
214	60	POC Coagulation A - 5	March 4	July 8	October 28
914	60	POC Coagulation A - 2	March 4	July 8	October 28
B14	60	POC Coagulation A - 5 (Verification)	March 4	July 8	October 28
J14	60	POC Coagulation A - 2 (Verification)	March 4	July 8	October 28
216	61	POC Coagulation B	March 4	July 8	October 28
B16	61	POC Coagulation B (Verification)	March 4	July 8	October 28
244	61	Thromboelastogram	March 4	July 8	October 28

	Catalog		1st Event	2nd Event	3rd Event
Catalog#	Page	Urinalysis, Microscopy, & Misc. Programs	Ship Date	Ship Date	Ship Date
270	63	Automated Urine Microscopy - I	March 4	July 8	October 28
271	63	Automated Urine Microscopy - S	March 4	July 8	October 28
261	64	Fecal Lactoferrin	March 4	July 8	October 28
284	64	Facal Occult Blood	March 4	July 8	October 28
285	64	Fecal Occult Blood - add on to #232 or #272	March 4	July 8	October 28
B84	64	Fecal Occult Blood (Verification)	March 4	July 8	October 28
239	64	Gastric Occult Blood	March 4	July 8	October 28
B39	64	Gastric Occult Blood (Verification)	March 4	July 8	October 28
233	65	Microscopy Package (Virtual only)	March 4	July 8	October 28
287	65	Microscopy Package (#233 + Photos)	March 4	July 8	October 28
B33	65	Microscopy Package (Virtual only) (Verification)	March 4	July 8	October 28
B87	65	Microscopy Package (#233 + Photos) (Verification)	March 4	July 8	October 28
260	65	Rapid Urease	February 5	-	September 16

Catalog#	Catalog Page	Urinalysis, Microscopy, & Misc. Programs (cont.)	1st Event Ship Date	2nd Event Ship Date	3rd Event Ship Date
263	66	Trichomonas (Virtual only)	March 4	July 8	October 28
273	67	Urine Crystals	March 4	-	October 28
258	68	Urine Eosinophils (Virtual only)	March 4	July 8	October 28
289	68	Urine Eosinophils (#258 + Photos)	March 4	July 8	October 28
232	66	Urinalysis & HCG	March 4	July 8	October 28
B32	66	Urinalysis & HCG (Verification)	March 4	July 8	October 28
272	67	Urinalysis & HCG - I	March 4	July 8	October 28
235	68	Urine HCG - Qualitative	January 8	May 13	August 19
B35	68	Urine HCG - 5 (Verification)	January 8	May 13	August 19
234	69	Urine Sediment (Virtual only)	March 4	July 8	October 28
288	69	Urine Sediment (#234 + Photos)	March 4	July 8	October 28
251	69	Waived & Microscopy Package	March 4	July 8	October 28
B51	69	Waived & Microscopy Pkg (Verification)	March 4	July 8	October 28
X51	69	Extra results WBG-Wvd Pkg (Verification)	March 4	July 8	October 28

	Catalog		1st Event	2nd Event	3rd Event
Catalog#	Page	Andrology Programs	Ship Date	Ship Date	Ship Date
154	51	Antisperm Antibody ►	March 4	-	October 28
185	51	Automated Post-Vasectomy Sperm Analysis	March 4	-	October 28
184	51	Automated Sperm Count ▶	March 4	-	October 28
194	52	Post-Vasectomy Motility (Virtual only) ▶	March 4	=	October 28
162	52	Post-Vasectomy Sperm Analysis	March 4	-	October 28
151	52	Sperm Count	March 4	=	October 28
152	53	Sperm Morphology	March 4	-	October 28
161	53	Sperm Motility (Virtual only)	March 4	=	October 28
153	53	Sperm Viability	March 4	-	October 28

	Catalog		1st Event	2nd Event	3rd Event
Catalog#	Page	Immunology Programs	Ship Date	Ship Date	Ship Date
421	107	ANA	March 25	July 29	November 18
429	107	ANA (latex kits)	March 25	July 29	November 18
423	108	Anti-CCP	March 25	July 29	November 18
424	108	ASO	March 25	July 29	November 18
431	108	C-Reactive Protein	March 25	July 29	November 18
448	109	Celiac Serology ▶	March 25	July 29	November 18
419	109	Diagnostic Allergy	March 25	July 29	November 18
437	109	Additional Volume Diagnostic Allergy	March 25	July 29	November 18
420	110	H. pylori Antibody	March 25	July 29	November 18
449	110	Hepatitis Be Ag & Ab	March 25	July 29	November 18
443	110	High Sensitivity CRP	March 25	July 29	November 18
430	111	HSV 1 & 2 Antibody	March 25	July 29	November 18
407	111	Immunology Package	March 25	July 29	November 18
436	112	Immunoproteins/C3 & C4 ►	March 25	July 29	November 18
438	112	Infectious Disease Serology	March 25	-	November 18
411	113	Infectious Mononucleosis & Rheumatoid Factor	March 25	July 29	November 18
410	113	Infectious Mononucleosis - 5	March 25	July 29	November 18
910	113	Infectious Mononucleosis - 2	March 25	July 29	November 18
418	114	Lyme Disease	March 25	July 29	November 18
428	114	Mycoplasma Antibody	March 25	July 29	November 18
445	115	Rapid Anti-HCV	March 25	July 29	November 18
432	115	Rapid HIV - 5	March 25	July 29	November 18
433	115	Rapid HIV - 2	March 25	July 29	November 18
D33	115	Rapid HIV - 2 (Verification)	March 25	July 29	November 18
447	116	Rheumatic Disease Serology	March 25	-	November 18
408	116	Rheumatoid Factor	March 25	July 29	November 18
415	117	Rubella	March 25	July 29	November 18
444	117	SARS-CoV-2 Serology	March 25	July 29	November 18
D44	117	SARS-CoV-2 Serology (Verification)	March 25	July 29	November 18
416	118	Syphilis Serology	March 25	July 29	November 18
164	118	Thyroid Antibodies	March 25	July 29	November 18
417	119	Viral Markers	March 25	July 29	November 18

	Catalog		1st Event	2nd Event	3rd Event
Catalog#	Page	Immunohematology Programs	Ship Date	Ship Date	Ship Date
511	121	ABO/Rh	March 25	July 29	November 18
516	121	Antibody Elution	March 25	-	November 18
519	122	Antibody Titer - A	March 25	-	November 18
520	122	Antibody Titer - D	March 25	-	November 18
521	123	Antibody Titer - AD	March 25	-	November 18
517	123	Automated Blood Bank	March 25	July 29	November 18
E17	123	Automated Blood Bank (Verification)	March 25	July 29	November 18
537	124	Auto Blood Bank with Electronic Crossmatch	March 25	July 29	November 18
512	124	Blood Bank	March 25	July 29	November 18
E12	124	Blood Bank (Verification)	March 25	July 29	November 18
532	125	Blood Bank with Electronic Crossmatch	March 25	July 29	November 18
514	125	DAT	March 25	July 29	November 18
E14	125	DAT (Verification)	March 25	July 29	November 18
534	126	DAT - Automated	March 25	July 29	November 18
518	126	Educational Blood Bank	March 25	July 29	November 18
515	127	Fetal RBC	March 25	July 29	November 18
513	127	Rh Slide Test	March 25	July 29	November 18

	Catalog		1st Event	2nd Event	3rd Event
Catalog#	Page	Microbiology Programs	Ship Date	Ship Date	Ship Date
335	88	Acid Fast Smears	February 26	August 12	-
324	72	Affirm VP	February 5	June 3	September 16
359	73	Bacterial Vaginosis	February 5	June 3	September 16
321	72	Basic Bacteriology Package	February 5	June 3	September 16
361	73	Blood Culture	February 5	-	September 16
355	73	Blood Culture Staph aureus (molecular)	February 5	June 3	September 16
336	92	Blood Parasites	February 5	June 3	September 16
368	100	Blood Pathogen Panel	February 5	June 3	September 16
363	74	Bordetella pertussis/parapertussis (molecular)	February 5	June 3	September 16
350	74	C. difficile Toxin or Antigen - 5	February 5	June 3	September 16
347	74	C. difficile Toxin or Antigen - 2	February 5	June 3	September 16
C47	74	C. difficile Toxin or Antigen (Verification)	February 5	June 3	September 16
360	75	Campylobacter	February 5	June 3	September 16
393	89	Candida auris	February 5	-	September 16
317	89	Candida Culture	February 5	June 3	September 16
380	75	Carbapenem-resistant Organisms	February 5	June 3	September 16
311	76	Chlamydia/GC (molecular)	February 5	June 3	September 16
316	76	Chlamydia Antigen - 5	February 5	June 3	September 16
930	76	Chlamydia Antigen - 2	February 5	June 3	September 16
328	77	Comprehensive Bacteriology	February 5	June 3	September 16
318	77	CSF Bacterial Antigen (latex)	February 5	-	September 16
345	90	Cryptococcal Antigen	February 5	June 3	September 16
332	90	Dermatophyte Culture	January 8	May 13	August 19
383	78	Extended Bacteriology - Educational	February 5	June 3	September 16
315	81	GC/Group B Strep Culture - 5	February 5	June 3	September 16
929	81	GC/Group B Strep Culture - 2	February 5	June 3	September 16
369	100	GI Panel	February 5	June 3	September 16
342	92	Giardia & Cryptosporidium Antigens - 5	February 5	June 3	September 16
932	92	Giardia & Cryptosporidium Antigens - 2	February 5	June 3	September 16
320	78	Gram Stain	February 5	June 3	September 16
330	78	Additional Gram Stain Slides	February 5	June 3	September 16
329	79	Gram Stain - Direct Smears (Virtual only)	February 5	June 3	September 16
319	79	Gram Stain - Vaginitis (Virtual only)	February 5	-	September 16
312	80	Group A Strep Antigen - 5	February 5	June 3	September 16
913	80	Group A Strep Antigen - 3	February 5	June 3	September 16
912	80	Group A Strep Antigen - 2	February 5	June 3	September 16
J12	80	Group A Strep Antigen - 2 (Verification)	February 5	June 3	September 16
365	80	Group B Strep (molecular) - 5	February 5	June 3	September 16
965	80	Group B Strep (molecular) - 2	February 5	June 3	September 16
351	81	H. pylori Antigen, Stool	February 5	-	September 16
442	94	HBV Viral Load ▶	February 5	June 3	September 16
439	94	HCV Viral Load ▶	February 5	June 3	September 16
440	94	HIV Viral Load ▶	February 5	June 3	September 16
375	95	HPV (molecular) - 5	February 5	June 3	September 16
975	95	HPV (molecular) - 2	February 5	-	September 16

	Catalog		1st Event	2nd Event	3rd Event
Catalog#	Page	Microbiology Programs (cont.)	Ship Date	Ship Date	Ship Date
	95				
373 339	95 90	HSV 1 & 2 (molecular) India Ink	February 5	June 3	September 16
339	101	Joint/Wound Infection Panel	February 5	June 3 June 3	September 16 September 16
333	91	KOH Preparation	February 5 February 5	June 3	September 16
340	82	Legionella Antigen	February 5	June 3	September 16
372	88	M. tuberculosis (molecular)	February 26	August 12	September 10
371	101	Meningitis Panel	February 5	June 3	September 16
381	96	Molecular Virology	February 5	June 3	September 16
366	83	MRSA / Staph aureus (molecular)	February 5	June 3	September 16
356	82	MRSA Culture	February 5	June 3	September 16
344	88	Mycobacteriology Culture	February 26	August 12	September 10
331	91	Mycology and Aerobic Actinomycetes ▶	January 8	May 13	August 19
384	83	Mycoplasma genitalium (molecular)	February 5	June 3	September 16
374	84	Mycoplasma pneumoniae (molecular)	February 5	June 3	September 16
391	101	Nail Fungus Panel	February 5	June 3	September 16
379	96	Norovirus	February 5	Julie 3	September 16
334	93	Parasitology	February 5	June 3	
378	102	Pneumonia Panel	February 5	June 3	September 16 September 16
382	93	Rapid Malaria	February 5	Julie 3	September 16
370	102	·		June 3	September 16
		Respiratory Panel Respiratory Virology SARS/Flu/RSV (molecular)	February 5		•
388	97 97	. , , , , , , , , , , , , , , , , , , ,	February 5	June 3 June 3	September 16
C88		Resp. Virology SARS/Flu/RSV (molecular) (Verification)	February 5		September 16
348	97 97	Rotavirus - 5	February 5	June 3	September 16
349		Rotavirus - 3	February 5	June 3	September 16
341 387	84 98	S. pneumoniae Antigen	February 5	June 3	September 16
		SARS-CoV-2 Antigen - 5	February 5	June 3	September 16
987 C87	98 98	SARS-CoV-2 Antigen - 2 SARS-CoV-2 Antigen (Verification)	February 5	June 3	September 16
394	98 98		February 5 February 5	June 3	September 16
994	98 98	SARS-CoV-2 (molecular) - 5	February 5	June 3	September 16 September 16
		SARS-CoV-2 (molecular) - 2		June 3	
C94	98	SARS-CoV-2 (molecular) (Verification)	February 5	June 3	September 16
343	85	Shiga Toxin	February 5	- l 2	September 16
392	102 85	STI Panel	February 5	June 3	September 16
364 964	85 85	Strep Pharyngeal (molecular) - 5	February 5	June 3 June 3	September 16
	85	Strep Pharyngeal (molecular) - 2	February 5		September 16
C64		Strep Pharyngeal (molecular) (Verification)	February 5	June 3	September 16
313	86 86	Throat Culture - 5 Throat Culture - 3	February 5	June 3	September 16
953		110 200 20000 2	February 5	June 3	September 16
952	86	Throat Culture - 2	February 5	June 3	September 16
362	93	Trichomonas	February 5	June 3	September 16
314	86	Urine Culture - 5	February 5	June 3	September 16
924	86	Urine Culture - 2	February 5	June 3	September 16
389	103	UTI Panel	February 5	June 3	September 16
376	103	Vaginal Panel	February 5	June 3	September 16
357	87	VRE Culture	February 5	June 3	September 16
367	87	VRE (molecular)	February 5	June 3	September 16
322	99	Virology Package - 5	February 5	June 3	September 16
942	99	Virology Package - 2	February 5	June 3	September 16
C22	99	Virology Package (Verification)	February 5	June 3	September 16
933	99	Virology Package - waived	February 5	-	September 16
J33	99	Virology Package - waived (Verification)	February 5	-	September 16

<sup>▶</sup> Some analytes within this program are not CAP accepted. See our online catalog for the most recent list of CAP accepted programs.



800.333.0958 api-pt.com